

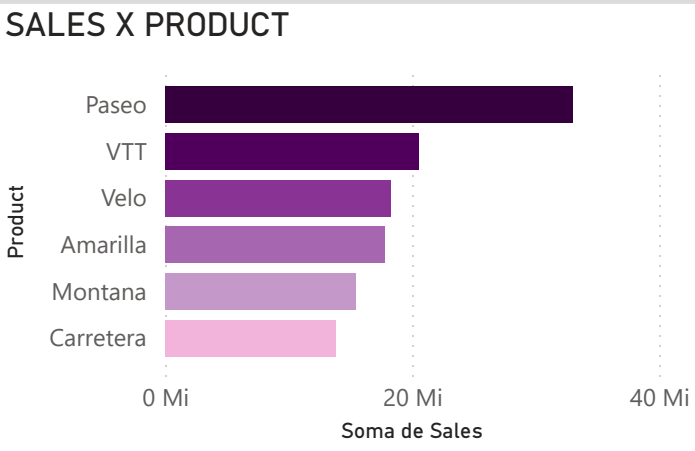
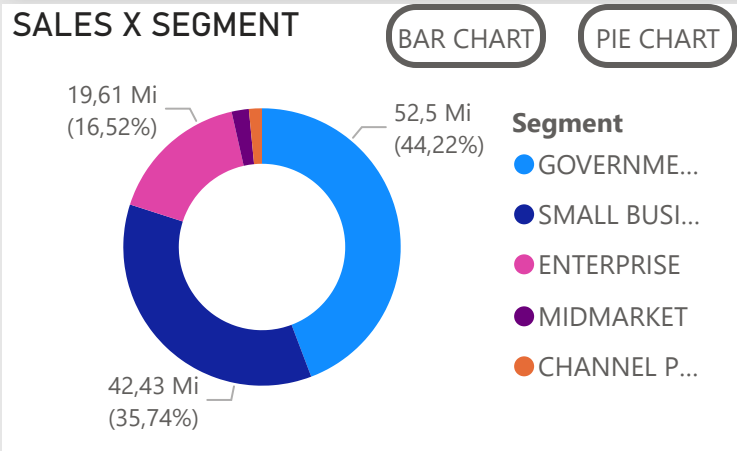
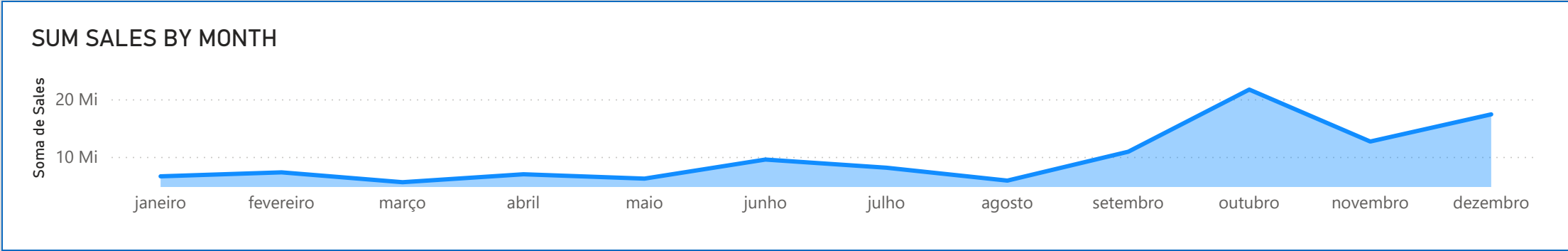
SALES REPORT

SELECIONE A DATA

01/09/2013

01/12/2014

118,73 Mi	1 Mi	9,21 Mi	83 Mil	101,83 Mi
TOTAL SALES	UNITS SOLD	TOTAL DISCOUNTS	TOTAL SALE PRICE	SUM COGS





# FORMAÇÃO POWER BI ANALYST

DESAFIO DE PROJETO DA DIO

## REPORT DE LUCRO DETALHADO

2013

2014

### SUM PROFIT BY YEAR AND COUNTRY

Ano

2014

Country

**Soma de Profit**  
16.893.702,26

2013

3.878.464,51

**2014**

13.015.237,75

Canada  
2.725.557,11

France  
2.969.688,61

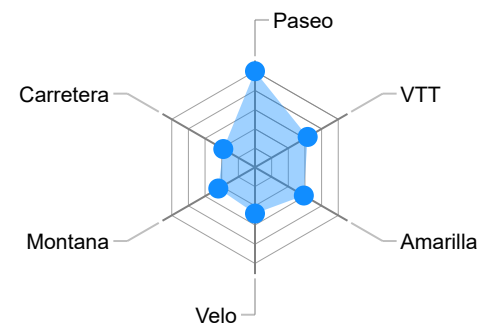
Germany  
2.562.169,35

Mexico  
2.314.852,85


United States of Ameri...  
2.442.969,84

### SUM PROFIT BY PRODUCT

Axis ● Soma de Profit



### SUM PROFIT BY SEGMENT



### SUM PROFIT BY QUARTER

● Aumentar ● Diminuir ● Total

