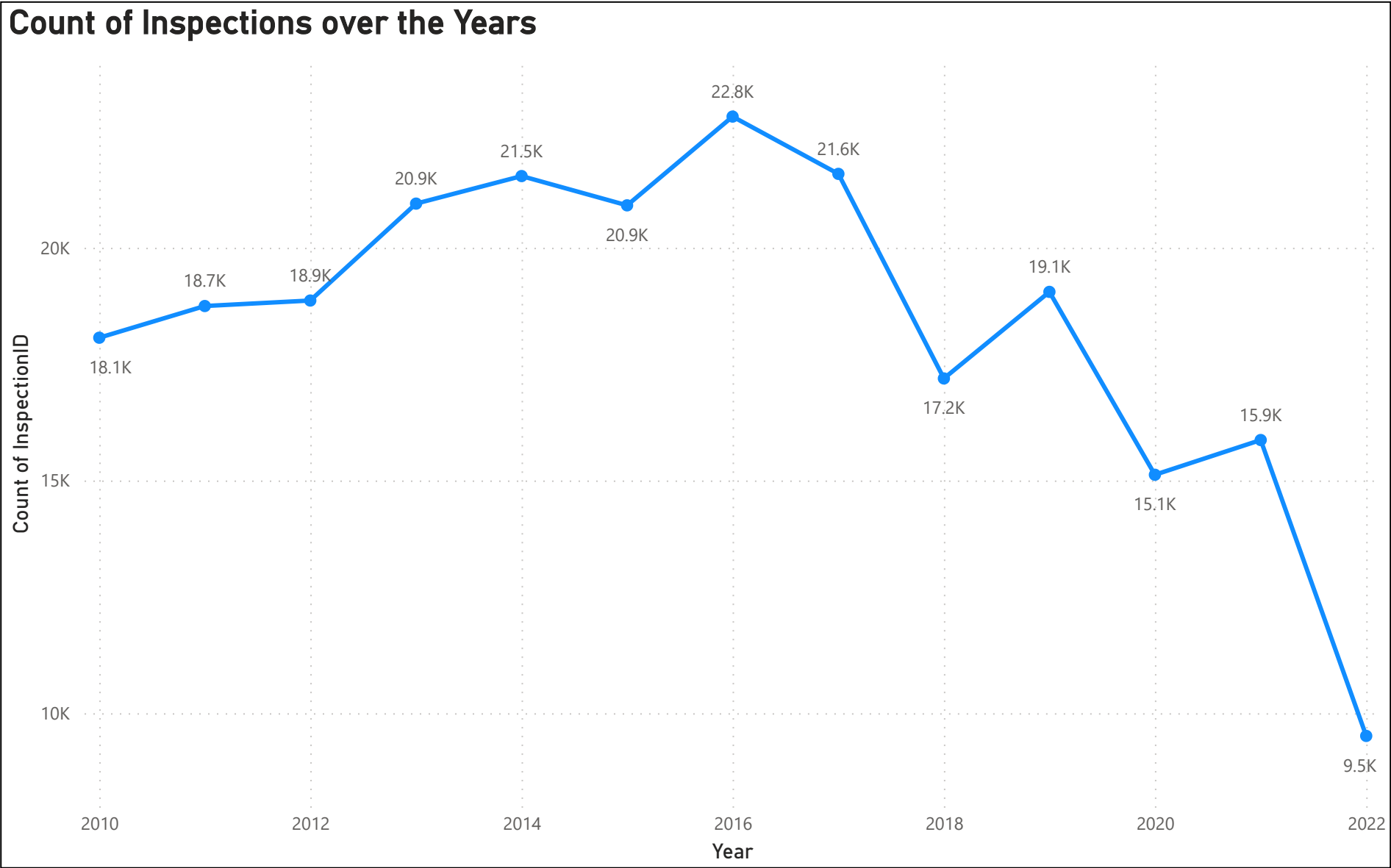


No of Inspections	
Year	Count of InspectionID ^
2010	18067
Qtr 1	4158
Qtr 2	4744
Qtr 3	4779
Qtr 4	4386
2011	18748
Qtr 1	4483
Qtr 2	5078
Qtr 3	4599
Qtr 4	4588
2012	18866
Qtr 1	4307
Qtr 2	4981
Qtr 3	4952
Qtr 4	4626
2013	20948
Qtr 1	4770
Qtr 2	5352
Qtr 3	5519
Qtr 4	5307
2014	21540
2015	20911
2016	22818
2017	21587
Total	240233 v



Results, Year

Select all

Fail

2010

2011

2012

2013

2014

2015

2016

2017

2018

2019

2020

2021

2022

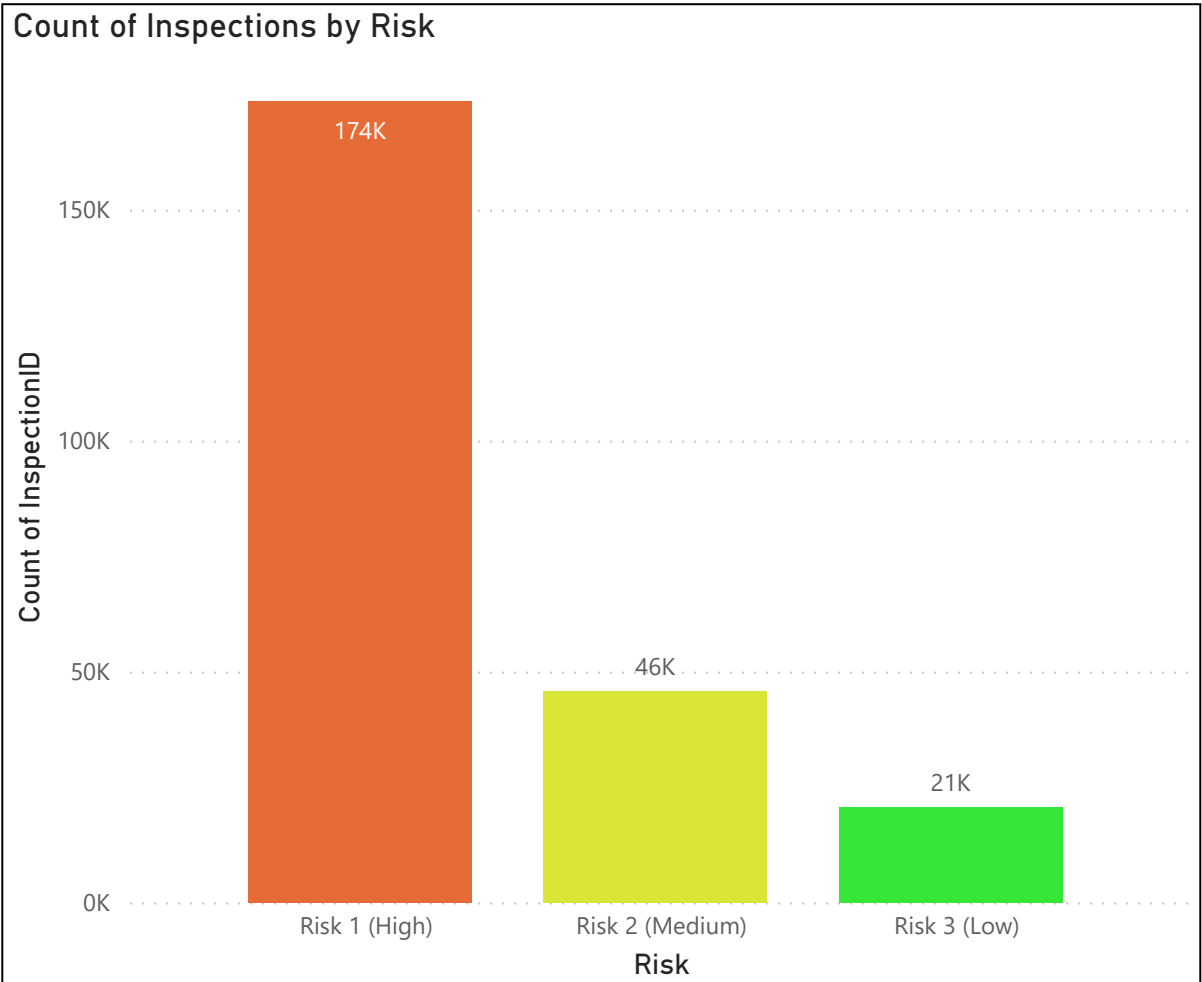
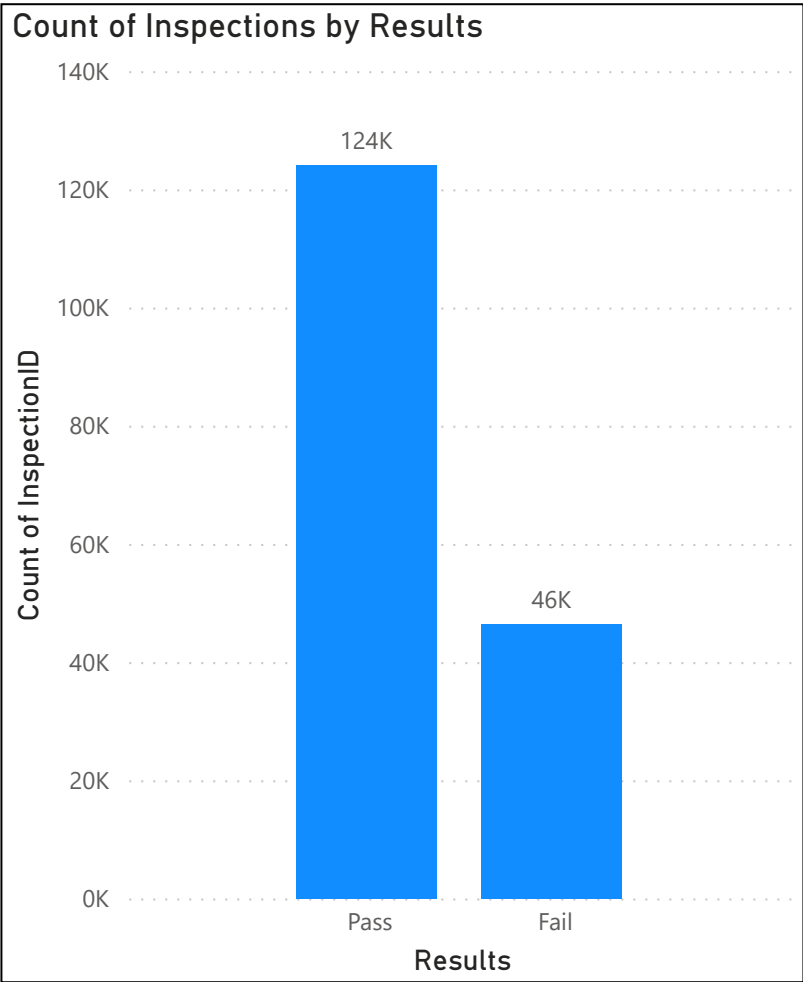
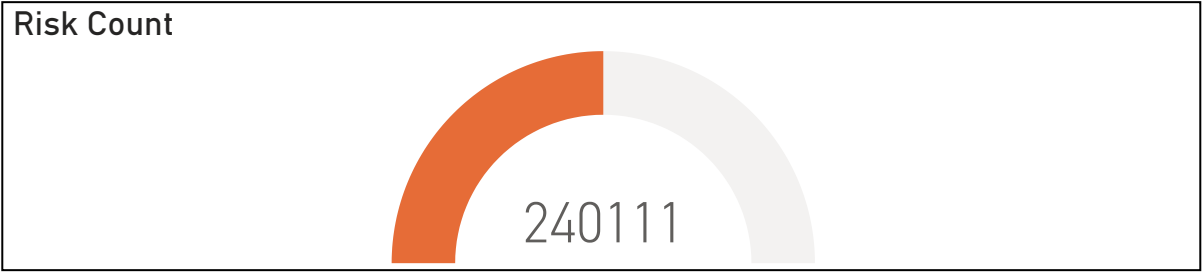
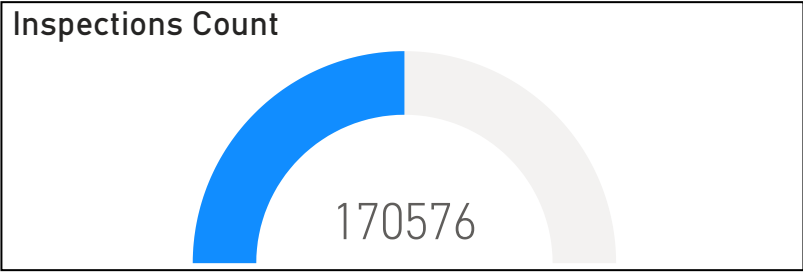
Pass

2010

2011

2012

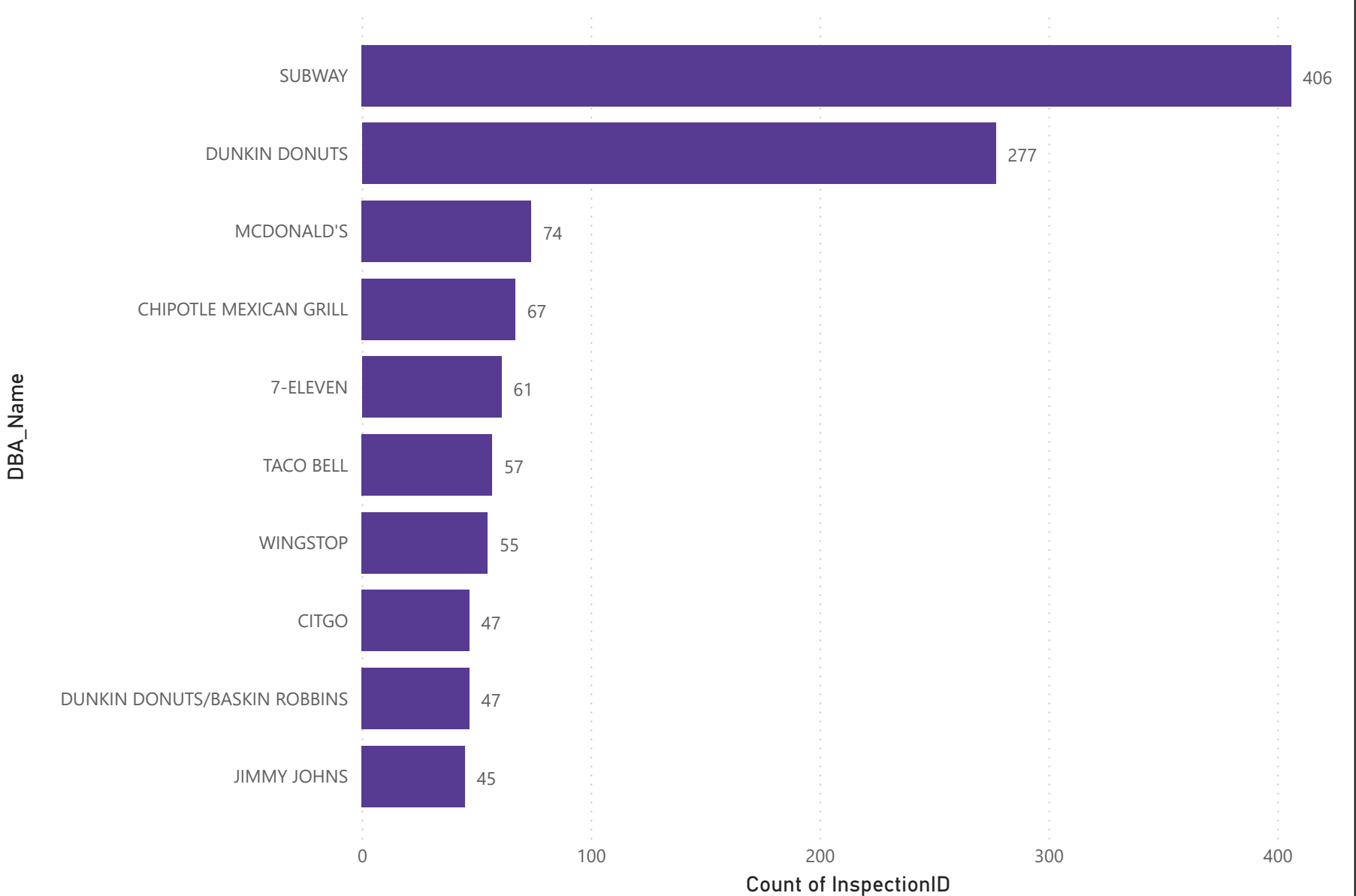
2013



Restaurants Inspection Counts

DBA_Name	Count of InspectionID
SUBWAY	406
DUNKIN DONUTS	277
MCDONALD'S	74
CHIPOTLE MEXICAN GRILL	67
7-ELEVEN	61
TACO BELL	57
WINGSTOP	55
CITGO	47
DUNKIN DONUTS/BASKIN ROBBINS	47
JIMMY JOHNS	45
Total	1136

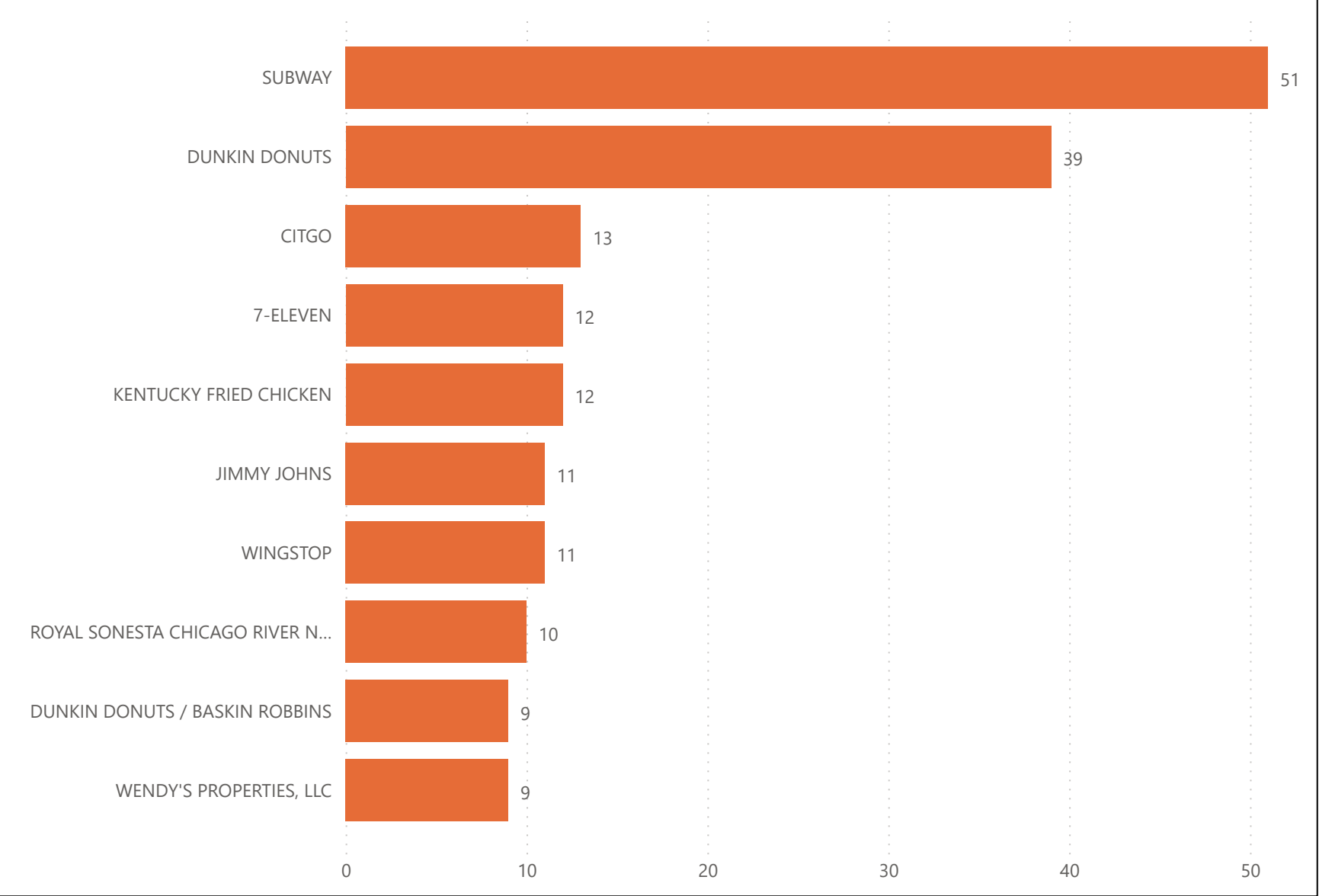
Top 10 Most Inspected over last 2 years(2020-2021)



Restaurants Inspection Counts

Restaurant_Name	Count of InspectionID
SUBWAY	51
DUNKIN DONUTS	39
CITGO	13
7-ELEVEN	12
KENTUCKY FRIED CHICKEN	12
JIMMY JOHNS	11
WINGSTOP	11
ROYAL SONESTA CHICAGO RIVER NORTH	10
DUNKIN DONUTS / BASKIN ROBBINS	9
WENDY'S PROPERTIES, LLC	9
Total	177

Top 10 with worst Results over last 2 years (2020-2021)



FacilityType(Business)

Search

☐ Select all☐ (convenience store)☐ (gas station)☐ 1005 NURSING HOME

□ 1023

☐ 1023 CHILDREN'S SERVICE FACILITY☐ 1023 CHILDREN'S SERVICE S FACILITY☐ 1023 CHILDREN'S SERVICES FACILITY☐ 1023 CHILDREN'S SERVICES FACILITY☐ 1023-CHILDREN'S SERVICES FACILITY

☐ 1475 LIQUOR

☐ 15 months to 5 years old☐ 1584-DAY CARE ABOVE 2 YEARS☐ ADULT DAYCARE☐ Adult Family Care Center☐ AFTER SCHOOL CARE☐ AFTER SCHOOL PROGRAM☐ Airport Lounge☐ ALTERNATIVE SCHOOL

Top 10 Business Types having Inspection

Restaurant GROCERY STORE

GROCERY STORE

30610

SCHOOL (Blank)

(Blank)

15010	4987
-------	------

4987

Children's Serv...	Daycar...	Dayca...
--------------------	-----------	----------

Daycar...	Dayca...
-----------	----------

Dayca...

4570

Bakery	3114	2954

3114	2954
------	------

2954

160894	3485	1650	1469
--------	------	------	------

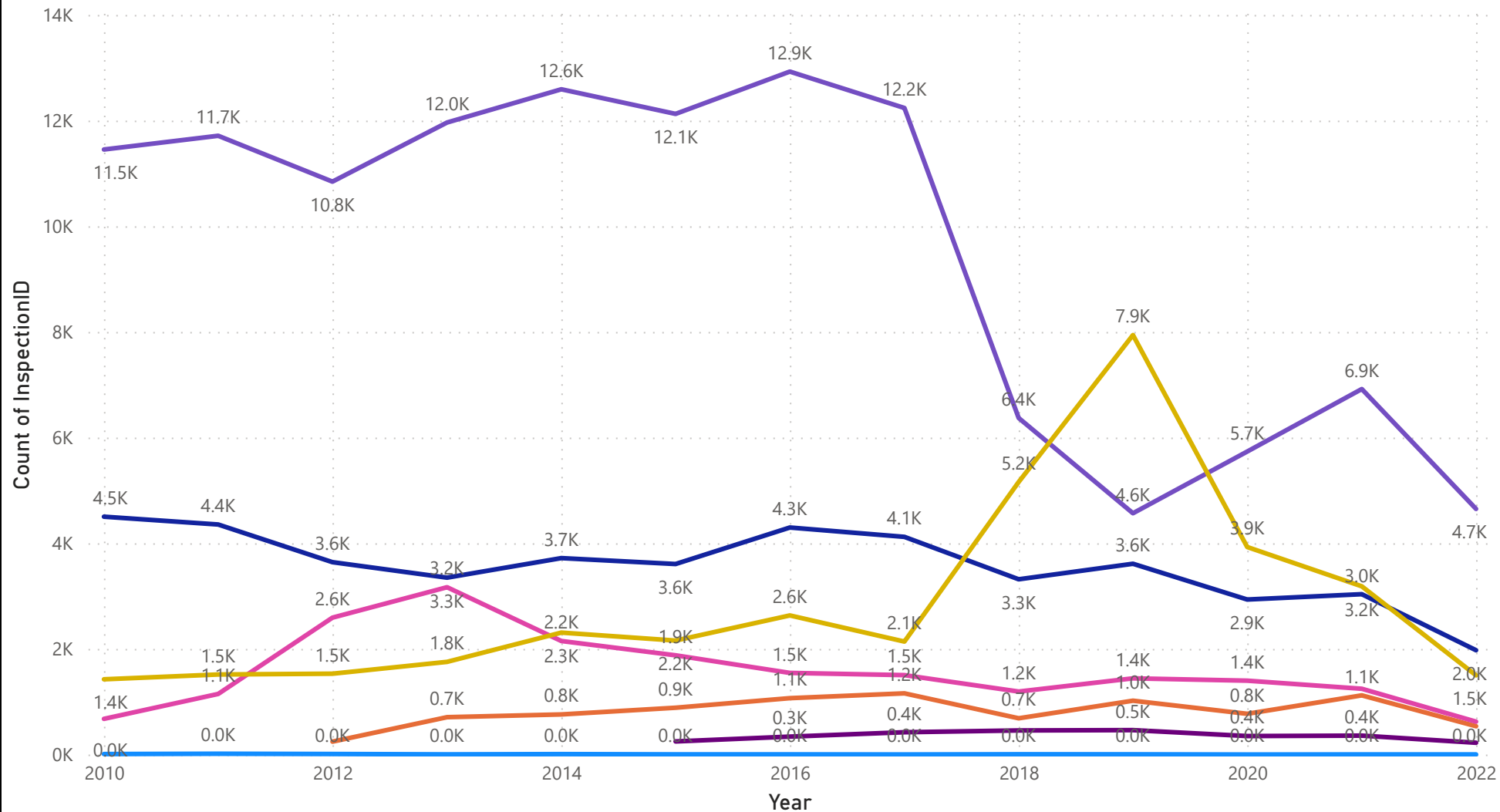
3485	1650	1469
------	------	------

Results

- ☐ Select all
- ☐ Business Not Located
- ☐ Fail
- ☐ No Entry
- ☐ Not Ready
- ☐ Out of Business
- ☐ Pass
- ☐ Pass w/ Conditions

Count of Inspections Results over the years

Results ● Business Not Located ● Fail ● No Entry ● Not Ready ● Out of Business ● Pass ● Pass w/ Conditions



Chicago food Inspections