

# Credit Card Transaction Report

Average of Client\_Num by Qtr



Weeks

All

Revenue

55M

Interest

7.84M

Tran. Amt.

Tran. Count

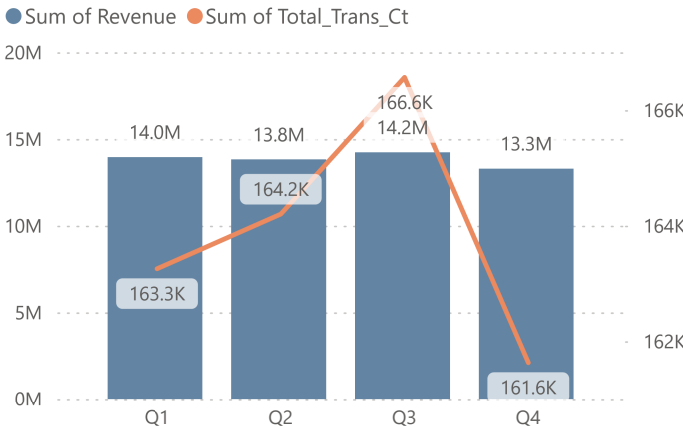
656K

Average of Client\_Num by Card\_Category



Card_Category	Sum of Revenue	Sum of Total_Trans_Amt	Sum of Interest_Earned
Blue	46139398	36957875	6,495,887.74
Silver	5586332	4586746	812,081.28
Gold	2454072	2024078	373,784.16
Total	55315410	44522013	7,843,382.23

Revenue and Trans\_Ct by Qtr



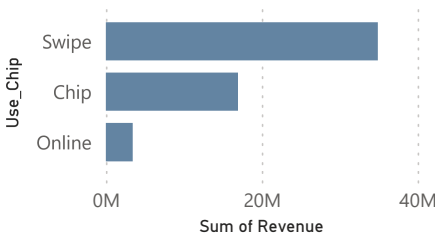
Gender



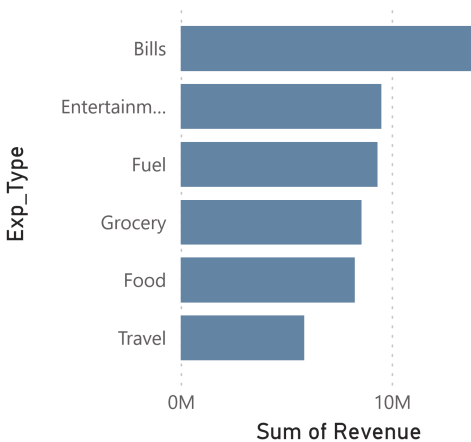
IncomeGroup



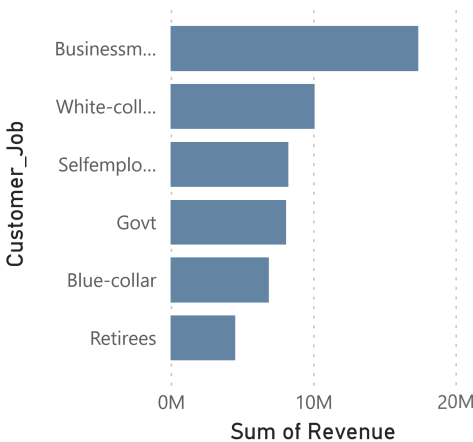
Revenue by Use\_Chip



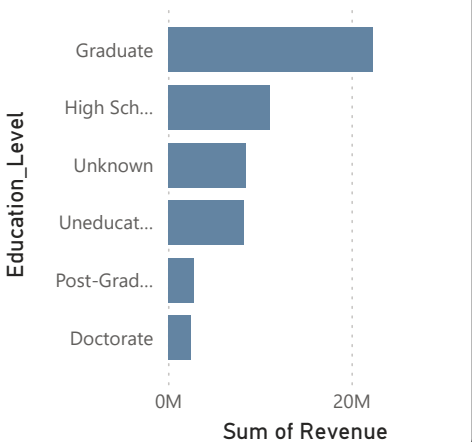
Revenue by Exp\_Type



Revenue by Customer\_Job



Revenue by Education\_Level



Revenue by Card\_Category

