

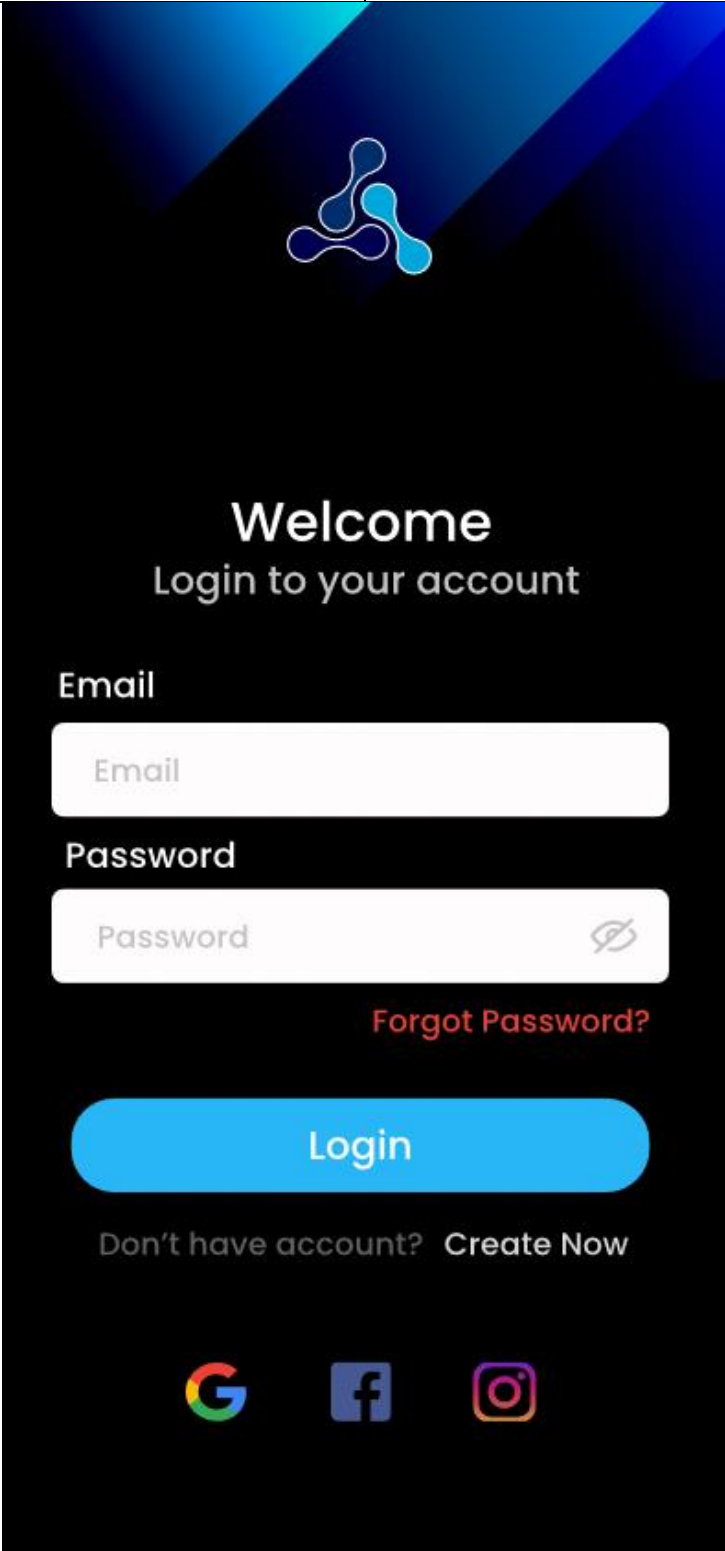
Interfaces CRUD

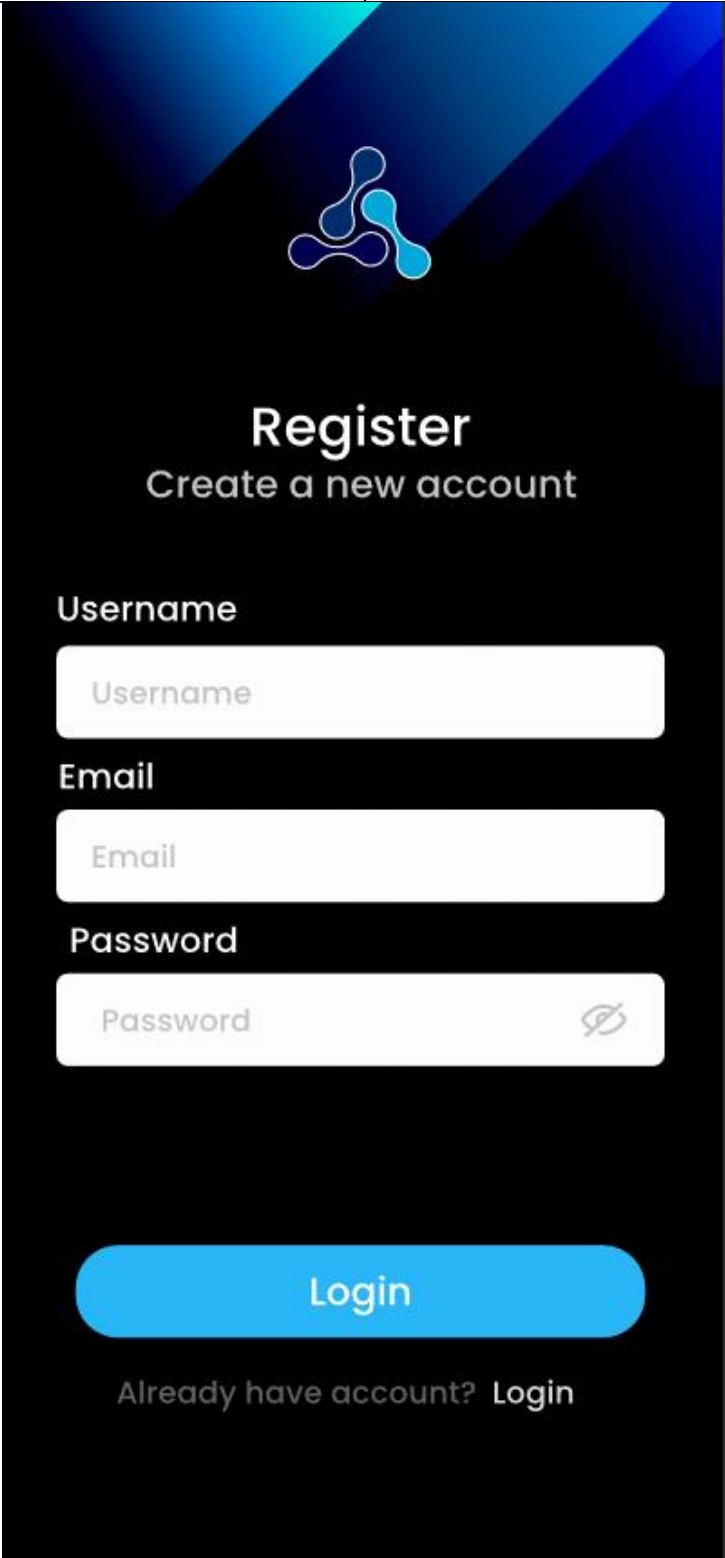
Manuel Felipe Ospina Valencia


SENA

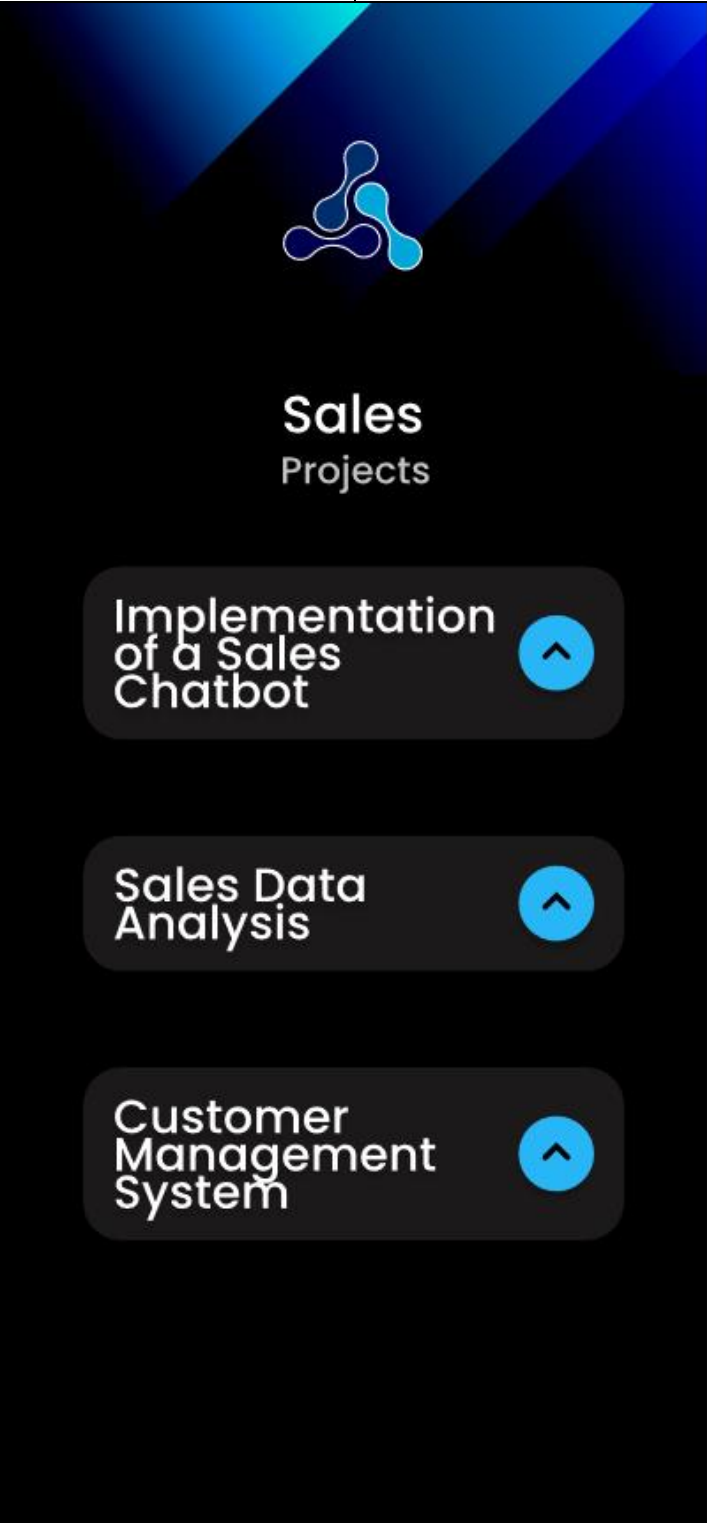
ADSO 2504591

Título:	Frame HOME
Descripción:	Primera pagina que vera el usuario al ingresar a la web.
	


Título:	Página login
Descripción:	Pagina donde el usuario inicia sesión si ya tiene una cuenta creada.
 <p>The image shows a mobile app login screen with a dark blue background and a light blue abstract logo at the top. The text 'Welcome' is prominently displayed, followed by 'Login to your account'. Below this are two white input fields for 'Email' and 'Password'. The 'Password' field has a toggle icon on the right. A red link 'Forgot Password?' is positioned below the password field. A large blue 'Login' button is centered below the inputs. At the bottom, the text 'Don't have account? Create Now' is displayed, followed by three social media icons: Google, Facebook, and Instagram.</p>	

Título:	Página Register
Descripción:	Pagina donde se puede registrar el usuario.
 The image shows a mobile app registration screen. At the top, there's a blue and black gradient header with a logo consisting of three interlocking circles. Below the header, the word "Register" is displayed in a large, bold, white font, followed by the subtitle "Create a new account" in a smaller white font. The form consists of three white input fields stacked vertically, each with a label above it: "Username", "Email", and "Password". The "Password" field has a small eye icon on the right side to toggle visibility. Below the input fields is a large, rounded blue button with the word "Login" in white text. At the bottom, there's a link that says "Already have account? Login" in a small white font.	

Título:	Página Departments
Descripción:	Página donde se visualizan todos los departamentos o áreas de trabajo de la empresa.
	

Título:	Página Sales
Descripción:	Al hacer click en algún departamento se le llevara a una pagina donde se muestran los proyectos encargados de ese departamento.
	 The image shows a mobile application interface for 'Sales Projects'. At the top, there is a blue and white logo consisting of three interlocking loops. Below the logo, the text 'Sales Projects' is displayed in a white, sans-serif font. The main content area features three dark gray, rounded rectangular buttons stacked vertically. Each button contains white text and a small blue circular icon with a white upward-pointing arrow on the right side. The buttons are labeled 'Implementation of a Sales Chatbot', 'Sales Data Analysis', and 'Customer Management System' from top to bottom. The background of the app is dark with a blue gradient at the top.

Título:	Página Project Info
Descripción:	Al hacer click en algún proyecto se le mandara a una pagina donde muestra toda la información relacionada sobre el proyecto.



Information About the Project

Description: Develop a sales chatbot capable of interacting with customers in real-time, answering common questions, providing product and service information, and assisting in the purchasing process. This will provide a personalized customer service experience and improve the sales team's efficiency.


Department Responsible: Sales

Start Date: 24/05/2023


DeadLine: 16/12/2023

Quantity of Employees: 5


Project Managers



Bill Gates




Steve Jobs



Stephen Hawking

Do you want to be part of the project?

[Click Here!](#)

Título:	Página RegisterEMP
Descripción:	Si el usuario desea trabajar en algún proyecto como empleado se le enviara a otro formulario de registro.
<div><h2>Register as an Employee</h2><p>Name</p><input type="text" value="Name"/><p>Last Name</p><input type="text" value="Last-Name"/><p>Profession</p><input type="text" value="Profession"/><p>Phone Number</p><input type="text" value="Phone-Number"/><p>Login</p></div>	

