

Room Inspector

User Manual

Step 1.

Get/find the link.

<https://johnbenedictcastillo.github.io/bscsA/dogillo-rapirap/>



Step 2.

Open browser.



Step 3.

Paste/Input the Link.




Step 4.

Find the marker/picture.




Step 5.

Place the camera where the marker/picture is.



Step 6.

Pinch/Zoom in/Zoom out the screen to see it clearly.

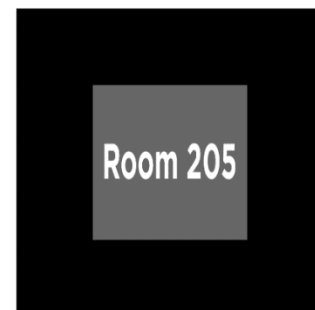


Room Inspector

Markers/Picture



CCS Logo



Classrooms