

Sales Summary

Total Cities
562

Total Customers
18.48K

Total Sale
\$28.84M

Profit
\$11.87M

Countries

All

Product Categories

All

Product SubCategories

All

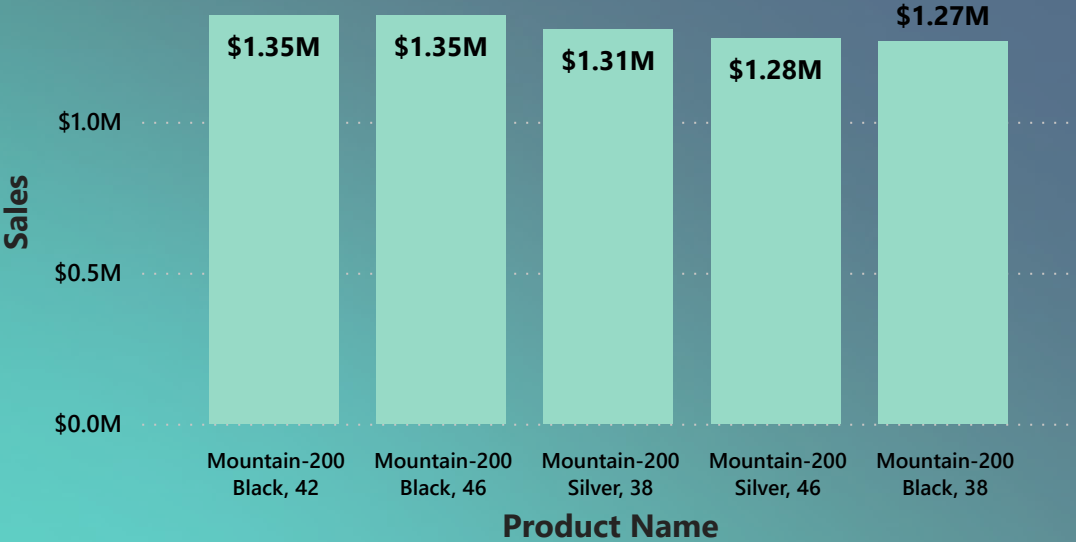
Years

All

Months

All

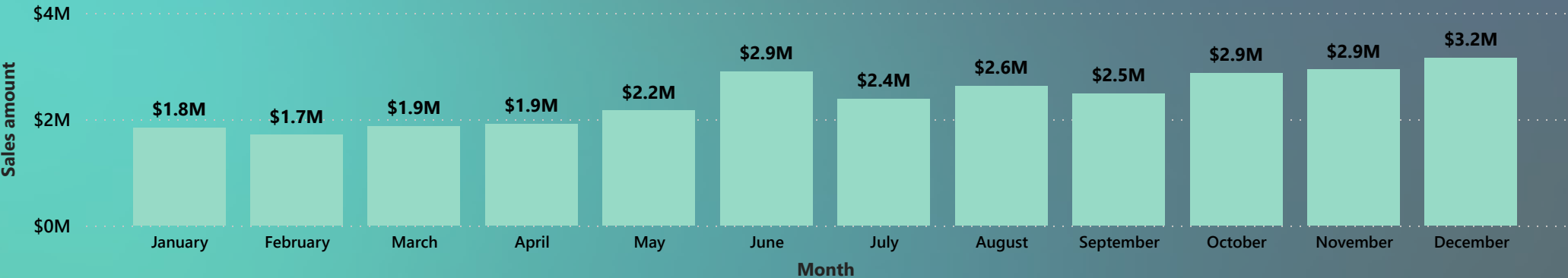
Sales By Product



Sales by City



Sum of SalesAmount by Month



Customers info.

Total Customers

18.48K

Total Sale

28.84M

Countries

All

Product Categories

All

Product SubCategories

All

Gender

All

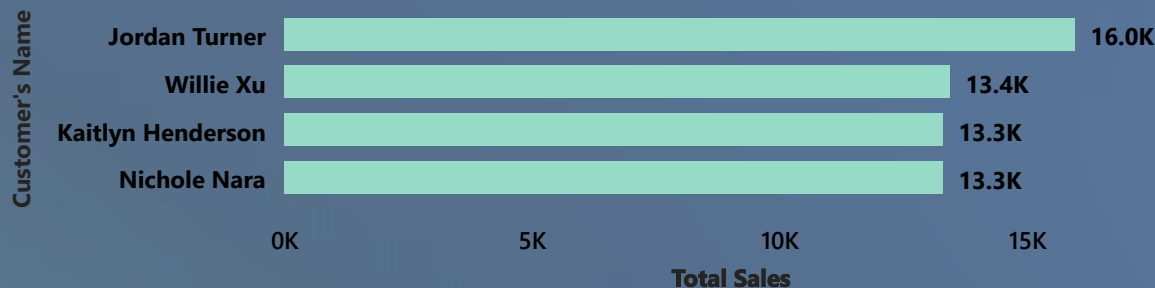
Years

All

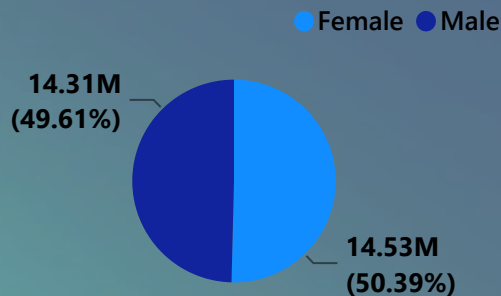
Top 10 Customers by Most Profit

Name	City	Profit
Kaitlyn Henderson	Tremblay-en-France	\$5,273.81
Margaret He	Metz	\$5,254.60
Nichole Nara	Saint-Denis	\$5,248.99
Randall Dominguez	Dunkerque	\$5,232.02
Rosa Hu	Les Ulis	\$5,221.03
Brandi Gill	Paris	\$5,208.51
Brad She	Cergy	\$5,198.01
Maurice Shan	Tremblay-en-France	\$5,196.60
Jordan Turner	Roubaix	\$4,646.42
Willie Xu	Warrnambool	\$2,915.69
Willie Xu	London	\$2,752.79
Total		\$54,149.31

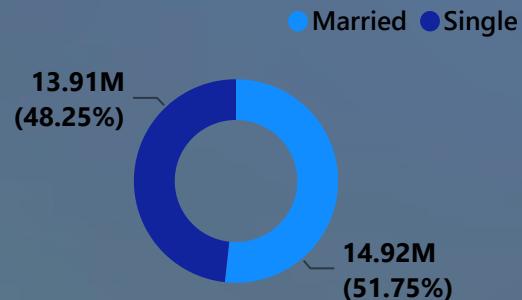
Top 5 Customers By Most Sales



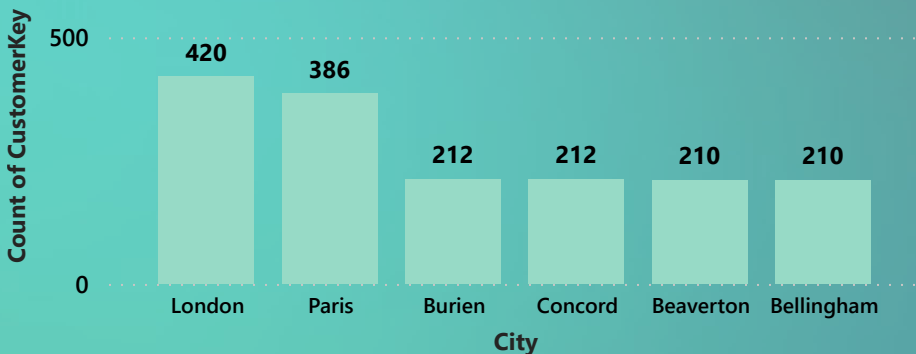
Sales by Gender



Sales by Marital Status



Count of CustomerKey by City



Count of CustomerKey by City



Product Info.

Total Products

397

No. Of Product Categories

4

Total SubCategories

37

Total Sale

28.84M

Total Orders

59.34K

Product Categories

All

Product SubCategories

All

Gender

All

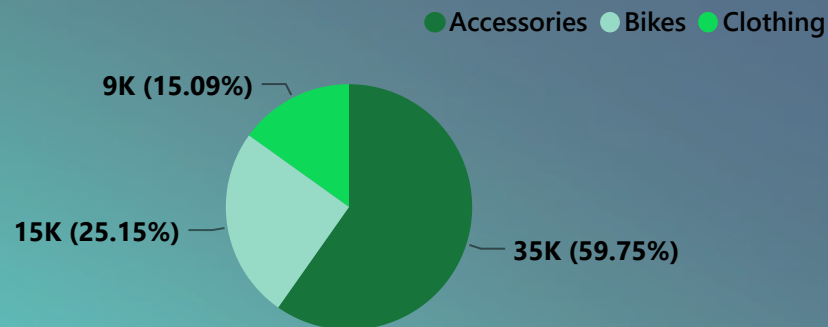
Years

All


Months

All

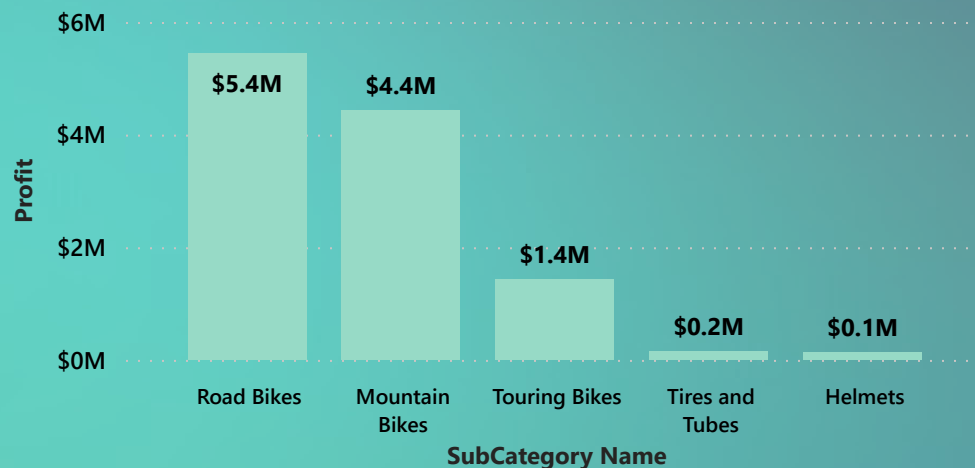
Order by ProductCategory



ProductCost and Sales by ProductCategory



Top 5 SubCategories by Profit



Top 5 Products by Sales

