







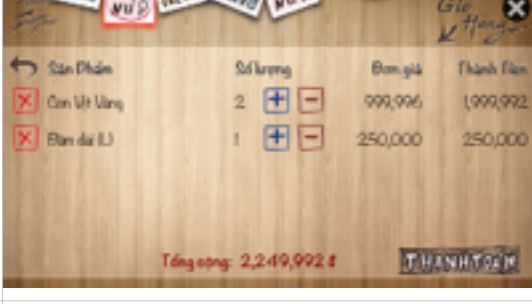






NGUOI SAI GON'S ESTIMATE TIME

#	Name	Details	Screen Shot	Estimate Time (hours)
1	Loading screen	<ul style="list-style-type: none"> - Add an animation “Người Sài Gòn” and an Indicator. - Download needed data from server. 		6
2	Main screen	<ul style="list-style-type: none"> - Add animations for TV, Music player, phone. - Implement Help feature. - Share with Facebook. 		14
3	Contact View	<ul style="list-style-type: none"> - Display contact information. - Link to facebook. - Format and send email. - Make call. 		6
4	News View	<ul style="list-style-type: none"> - Update data from server. - Display the data from server. - Share with Facebook. - Format and send email. - Filter news by date (month and day). 		9
5	Event View	<ul style="list-style-type: none"> - Update data from server. - Display the data from server. - Share with Facebook. - Format and send email. 		6

#	Name	Details	Screen Shot	Estimate Time
6	Music View	<ul style="list-style-type: none"> - Display the data from server. - Share with Facebook. - Format and send email. - Play music. - Implement music controllers (Start, pause, previous, next) 		6
7	Store View. - Present product list.	<ul style="list-style-type: none"> - List all products. - Filter by type (Fashion, Food, Cosmetic, Lifestyle). - Shopping cart button. 		12
8	Store View. - Present product details.	<ul style="list-style-type: none"> - Present product's details. (Name, description, size, quantity, price, promotion). - Share with Facebook. - Format and send email. - Add to shopping cart (Create new record and save to database). 		12
9	Store View. - Present shopping cart.	<ul style="list-style-type: none"> - List all products in database that user selected. - Update date the quantity of the product. - Delete record. - Calculate the price (every kinds of products and total). 		6
10	Store View. - Checkout Step 1: User information.	<ul style="list-style-type: none"> - Display input fields (Load the user information in database). - Save user's information into database. - Set mandatory fields. 		4

#	Name	Details	Screen Shot	Estimate Time
11	Store View. - Checkout Step 2: Payment type.	<ul style="list-style-type: none"> - Display all supported types. - Allow user select only one type. 		4
12	Store View. - Checkout Step 3: Confirmation view.	<ul style="list-style-type: none"> - Display order's information. - Sync with server. 		4
13	Store View. - Checkout Step 4: Finish.	<ul style="list-style-type: none"> - Share with Facebook. - Continue shopping. - Back to home. 		4
14	Initialisation application.	<ul style="list-style-type: none"> - Init application, database. - Implement Facebook SDK. 		6
15	Implement Web client API.	<ul style="list-style-type: none"> - Implement methods call request. - Process responded data. 		9
16	Prepare resources.	<ul style="list-style-type: none"> - Get images, animations from iPhone project. 		8
			TOTAL	116
			Price = hours x 50.000 (Đồng)	5.800.000