

BANK LOAN REPORT |SUMMARY



- Summary
- Overview
- Details

State

All

Purpose

All

Grade

All

Total Loan Application

38.6K

MTD 4.3K  
MOM 6.91%

Total Funded Amount

\$435.8M

MTD \$54.0M  
MOM 13.04%

Total Amount Received

\$473.1M

MTD \$58.1M  
MOM 15.84%

Average Interest Rate

12.05%

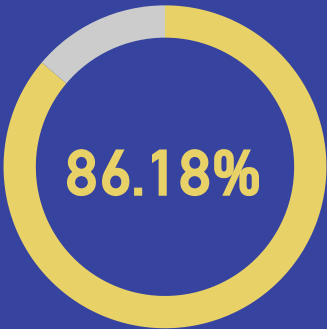
MTD 12.36%  
MOM 3.35%

Average DTI

13.33%

MTD 13.67%  
MOM 2.73%

Good Loan



Good Loan Application

33.24K

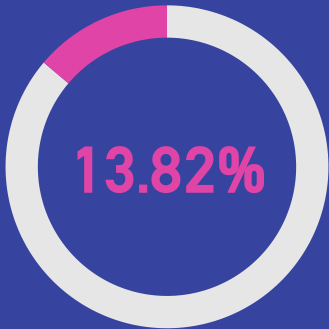
Good Loan Funded Amount

\$370.22M

Good Loan Received Amount

\$435.79M

Bad Loan



Bad Loan Application

5.33K

Bad Loan Funded Amount

\$65.53M

Bad Loan Received Amount

\$37.28M

Loan Status

Loan Status	Bank_Loan_Application	Total Funded Amount	Total Received Amount	MTD Funded Amount	MTD Payment Amount	Avg Interest Rate	Avg DTI
Fully Paid	32145	\$351,358,350	\$411,586,256	\$41,302,025	\$47,815,851	11.64%	13.17%
Current	1098	\$18,866,500	\$24,199,914	\$3,946,625	\$4,934,318	15.10%	14.72%
Charged Off	5333	\$65,532,225	\$37,284,763	\$8,732,775	\$5,324,211	13.88%	14.00%
Total	38576	\$435,757,075	\$473,070,933	\$53,981,425	\$58,074,380	12.05%	13.33%

BANK LOAN REPORT | OVERVIEW



Summary

Overview

Details

Select Measures

Bank\_Loan\_App... ▾

State

All ▾

Good Vs Bad Loan

All ▾

Grade

All ▾

Total Loan Application

38.6K

MTD 4.3K  
MOM 6.91%

Total Funded Amount

\$435.8M

MTD \$54.0M  
MOM 13.04%

Total Amount Received

\$473.1M

MTD \$58.1M  
MOM 15.84%

Average Interest Rate

12.05%

MTD 12.36%  
MOM 3.35%

Average DTI

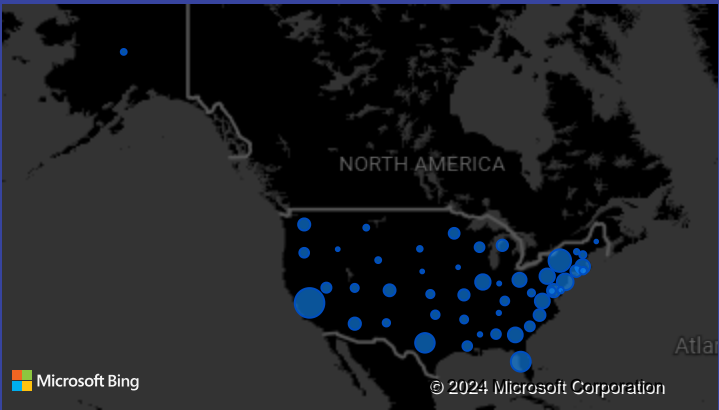
13.33%

MTD 13.67%  
MOM 2.73%

Bank\_Loan\_Application by Month\_Name

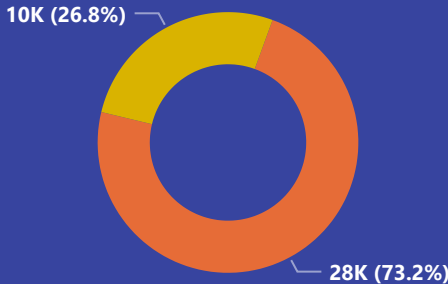


Bank\_Loan\_Application by State

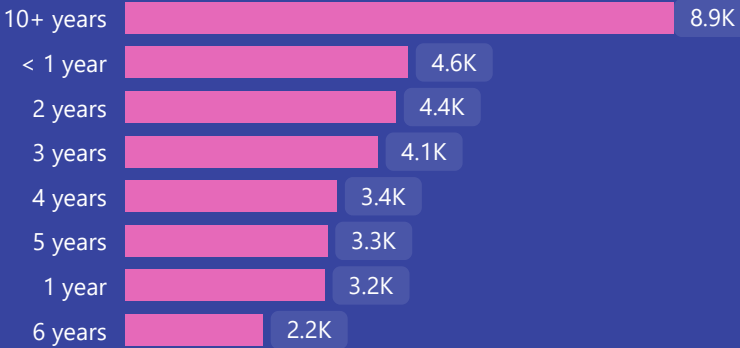


Bank\_Loan\_Application by Term

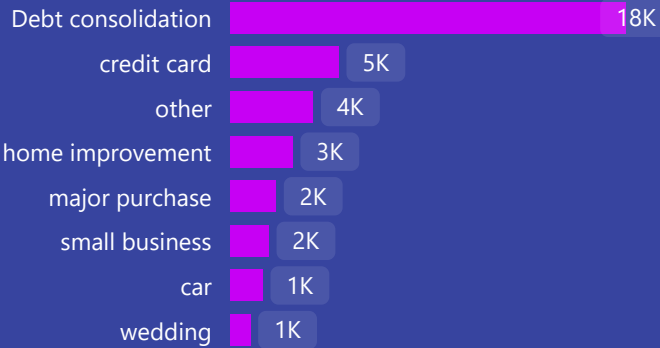
Term ● 36 months ● 60 months



Bank\_Loan\_Application by Employee Length



Bank\_Loan\_Application by Purpose



Bank\_Loan\_Application by Home Ownership



BANK LOAN REPORT | DETAILS



Summary

Overview

Details

State

All

Good Vs Bad Loan

All

Grade

All

Total Loan Application		Total Funded Amount			Total Amount Received		Average Interest Rate		Average DTI	
38.6K		\$435.8M			\$473.1M		12.05%		13.33%	
MTD	MOM	MTD	MOM		MTD	MOM	MTD	MOM	MTD	MOM
4.3K	6.91%	\$54.0M	13.04%		\$58.1M	15.84%	12.36%	3.35%	13.67%	2.73%
id	Purpose	Home Ownership	Grade	Sub Grade	Issue Date	Funded Amount	Installment	Interest Rate	Received Amount	
54734	Debt consolidation	RENT	B	B4	Monday, August 09, 2021	\$25,000	829.10	0.12	\$29,330	
55742	credit card	RENT	B	B5	Saturday, May 08, 2021	\$7,000	228.22	0.11	\$8,216	
57245	Debt consolidation	OWN	C	C2	Wednesday, March 10, 2021	\$1,200	40.50	0.13	\$1,458	
57416	Debt consolidation	RENT	C	C3	Tuesday, November 09, 2021	\$10,800	366.86	0.14	\$13,208	
58915	Debt consolidation	RENT	B	B3	Thursday, April 08, 2021	\$7,500	162.34	0.10	\$5,844	
59006	credit card	MORTGAGE	C	C5	Thursday, September 09, 2021	\$3,000	102.92	0.14	\$3,705	
61390	credit card	MORTGAGE	A	A5	Wednesday, February 10, 2021	\$4,000	125.13	0.08	\$4,452	
61419	Debt consolidation	RENT	D	D2	Wednesday, February 10, 2021	\$5,600	194.02	0.15	\$6,475	
62102	Debt consolidation	RENT	B	B1	Saturday, April 10, 2021	\$3,200	103.08	0.10	\$3,414	
65426	car	MORTGAGE	B	B1	Monday, August 09, 2021	\$4,000	131.22	0.11	\$2,755	
65640	home improvement	MORTGAGE	C	C2	Saturday, May 08, 2021	\$5,000	87.19	0.11	\$3,154	
66431	Debt consolidation	RENT	B	B5	Tuesday, February 09, 2021	\$2,525	84.12	0.12	\$3,028	
66749	Debt consolidation	MORTGAGE	C	C4	Wednesday, December 08, 2021	\$10,625	360.43	0.13	\$12,975	
66943	Debt consolidation	RENT	B	B4	Tuesday, August 10, 2021	\$2,800	61.57	0.11	\$3,144	
66964	Debt consolidation	MORTGAGE	D	D3	Tuesday, June 08, 2021	\$7,500	253.58	0.13	\$9,129	
67503	Debt consolidation	MORTGAGE	A	A4	Saturday, October 09, 2021	\$10,000	316.11	0.09	\$11,280	
68163	small business	MORTGAGE	A	A3	Wednesday, February 10, 2021	\$3,000	92.82	0.07	\$3,342	
68381	Debt consolidation	RENT	A	A5	Monday, March 08, 2021	\$6,625	209.54	0.09	\$7,542	
68817	maior purchase	MORTGAGE	C	C1	Mondav. March 08. 2021	\$10.000	327.53	0.11	\$11.709	