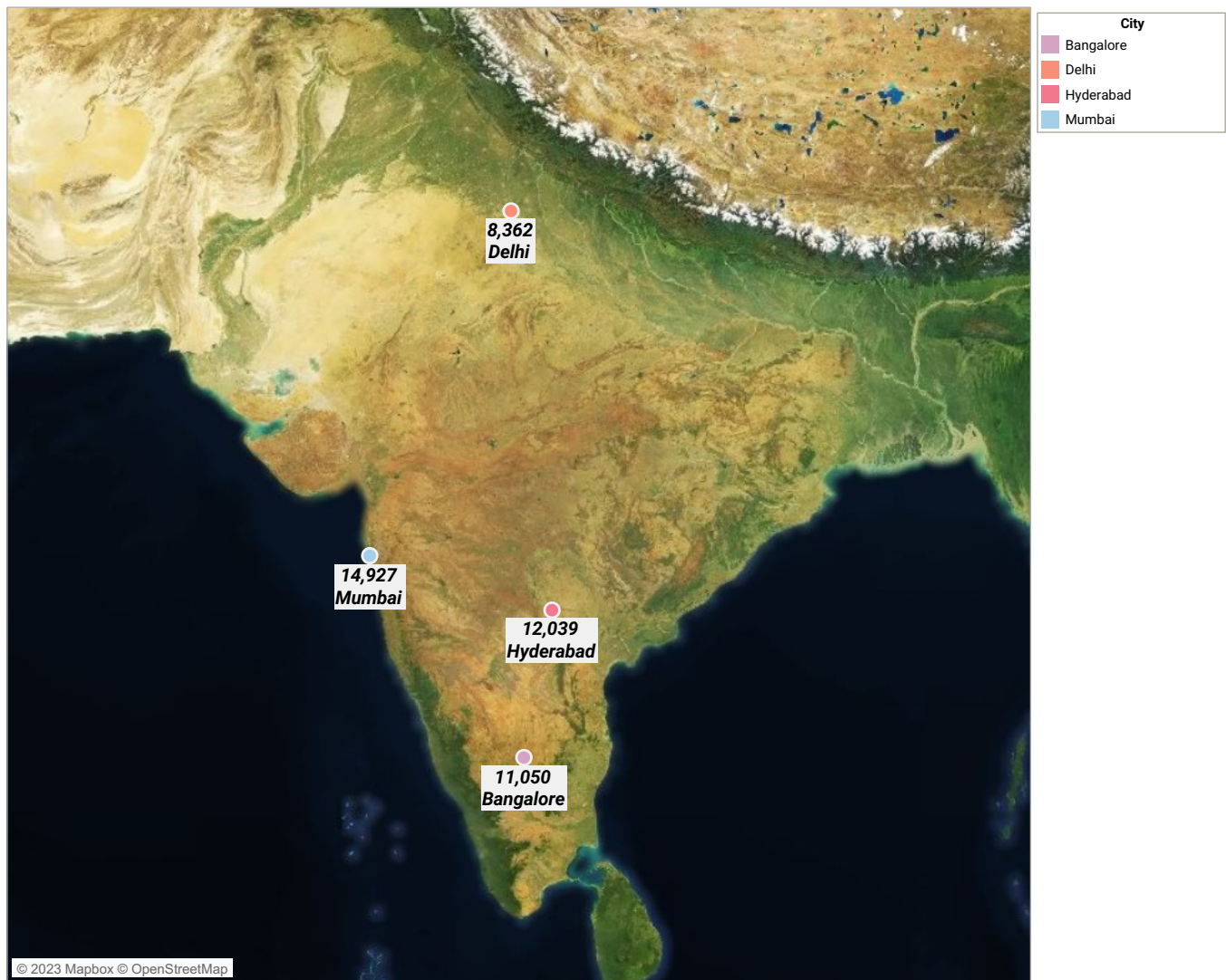



RADISSION ANALYSIS STORY

Mumbai has made highest no of succesful booking-14,927	Elite and premium room classes are the highest revenue contributors	others and make your trip contributed 42% of the total checkout bookings	All properties have average 25% cancellation rate and 50% occupancy rate
--	---	--	--



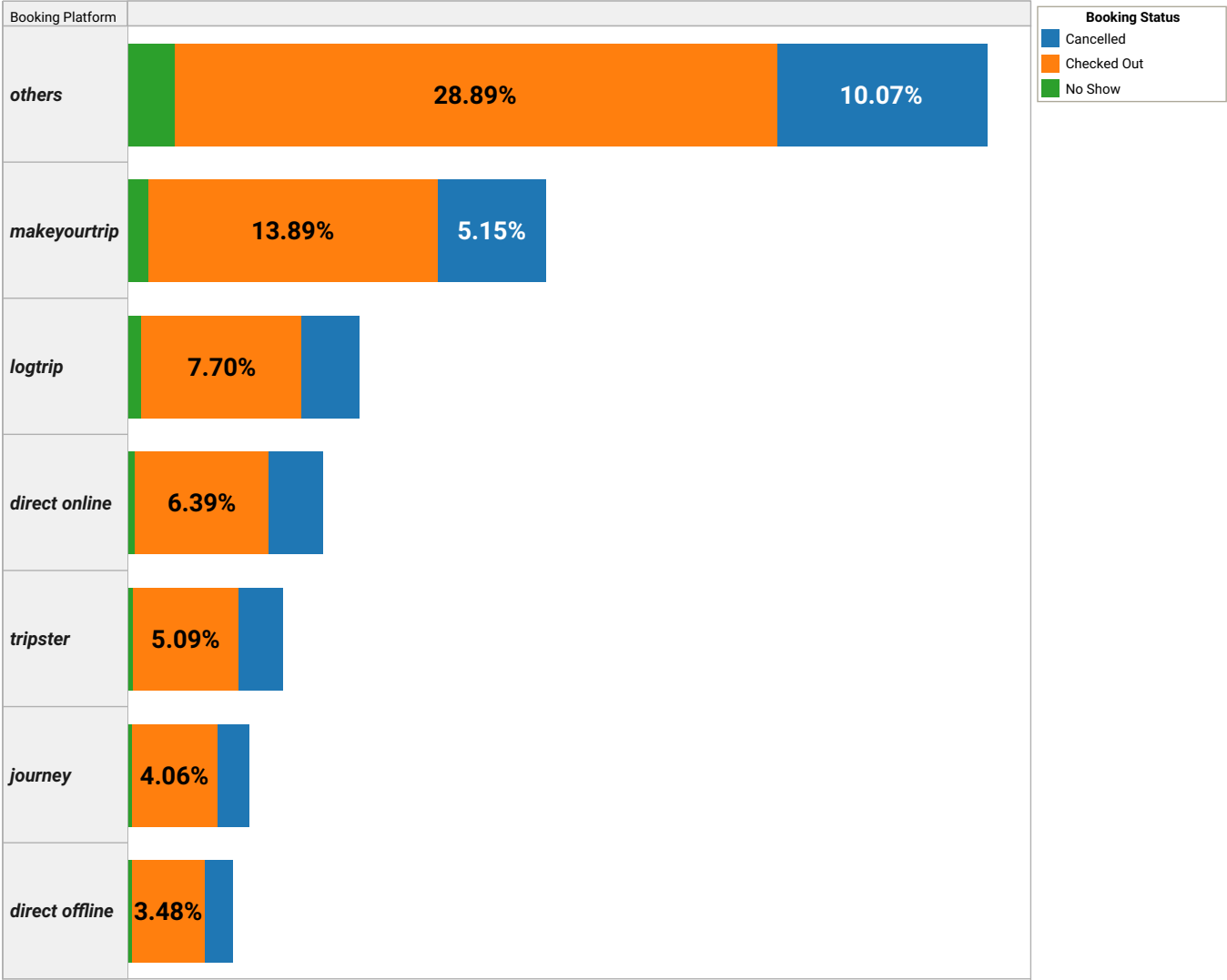
RADISSION ANALYSIS STORY

Mumbai has made highest no of succesful booking-14,927	Elite and premium room classes are the highest revenue contributors	others and make your trip contributed 42% of the total checkout bookings	All properties have average 25% cancellation rate and 50% occupancy rate
--	---	--	--



RADISSION ANALYSIS STORY

Mumbai has made highest no of succesful booking-14,927	Elite and premium room classes are the highest revenue contributors	others and make your trip contributed 42% of the total checkout bookings	All properties have average 25% cancellation rate and 50% occupancy rate
--	---	--	--



RADISSION ANALYSIS STORY

Mumbai has made highest no of succesful booking-14,927	Elite and premium room classes are the highest revenue contributors	others and make your trip contributed 42% of the total checkout bookings	All properties have average 25% cancellation rate and 50% occupancy rate
--	---	--	--

Property Name	Property Id (Hotels)	Revenue	Capacity	Successful Bookings	Occupancy %	Cancelled Booking %	
Radisson Bay	16562	2.43M\$	3,112	1,661	53.37%	30.70%	
	17562	2.20M\$	2,593	1,173	45.24%	32.28%	
	18562	3.10M\$	3,789	2,522	66.56%	26.20%	
	19562	3.87M\$	3,029	2,014	66.49%	23.05%	
Radisson Blu	16561	2.80M\$	2,305	1,530	66.38%	26.39%	
	17561	3.31M\$	2,697	1,778	65.93%	21.15%	
	18561	2.54M\$	3,350	2,224	66.39%	26.33%	
	19561	3.28M\$	3,663	1,978	54.00%	31.94%	
Radisson City	16560	3.11M\$	2,979	1,604	53.84%	23.40%	
	17560	4.02M\$	3,853	2,074	53.83%	23.81%	
	18560	2.90M\$	3,409	2,292	67.23%	21.54%	
	19560	3.70M\$	3,133	2,082	66.45%	23.88%	
Radisson Exotica	16559	6.60M\$	3,822	2,513	65.75%	24.63%	
	17559	4.16M\$	3,163	2,113	66.80%	24.91%	
	18559	2.20M\$	4,010	1,819	45.36%	25.20%	
	19559	2.78M\$	2,969	1,614	54.36%	24.77%	
Radisson Grands	16558	2.05M\$	1,653	1,089	65.88%	25.54%	
	17558	3.37M\$	3,231	1,759	54.44%	30.04%	
	18558	2.23M\$	2,836	1,538	54.23%	20.87%	
	19558	2.63M\$	3,357	1,509	44.95%	20.87%	
Radisson Palace	16563	4.17M\$	3,706	2,478	66.86%	21.65%	
	17563	4.29M\$	3,249	2,163	66.57%	30.31%	
	18563	2.02M\$	3,063	1,644	53.67%	26.85%	
	19563	3.07M\$	3,440	1,853	53.87%	28.28%	
Radisson Sea..	17564	2.98M\$	3,023	1,354	44.79%	23.46%	

Measure Values

0.45100.00