

SALES ANALYSIS FOR PARCH AND POSEY

23.14M

Sum of total_amt_usd

50

count of sales reps

6

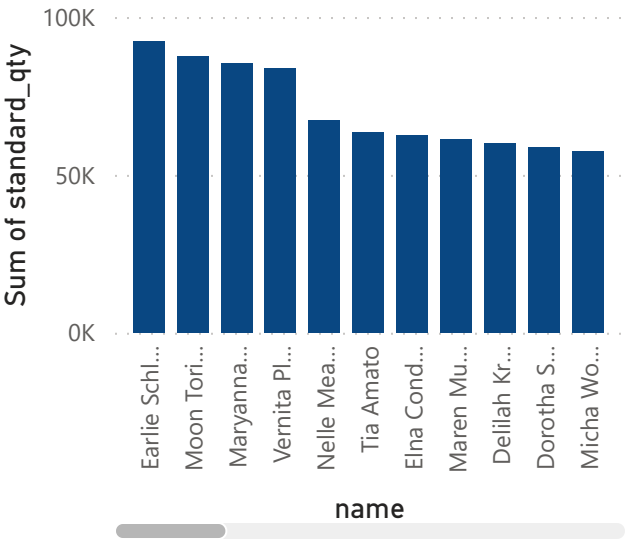
Count of channel

1359

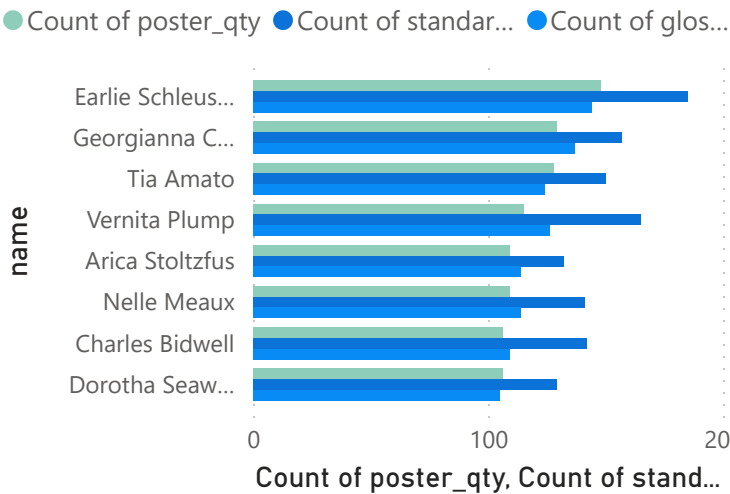
Count of total orders

name			
Select all		Southeast	
Midwest		West	
Northeast			

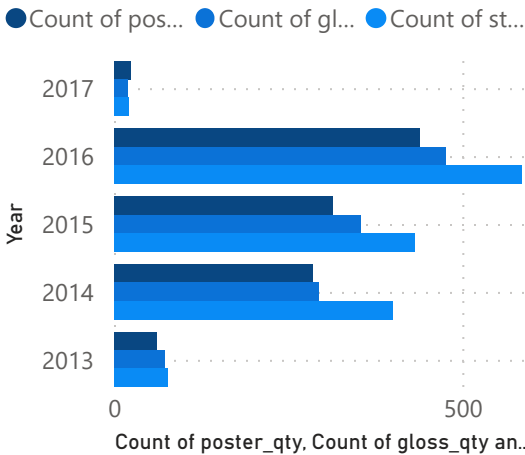
Sum of standard_qty by name



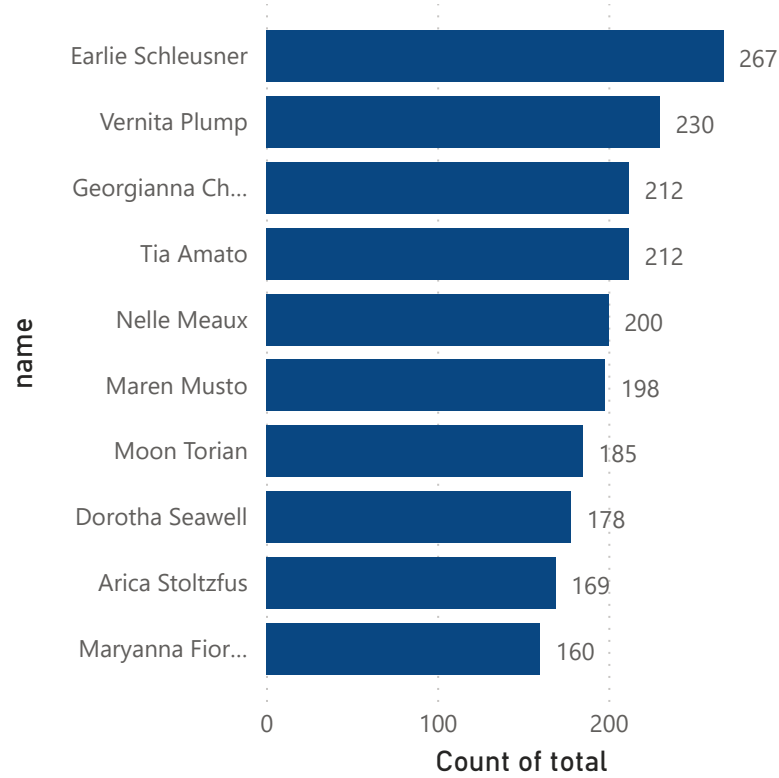
Count of poster_qty, Count of standard_qty and Count of gloss_qty by name



Count of poster_qty, Count of gloss_qty and Count of standard_qty by Year

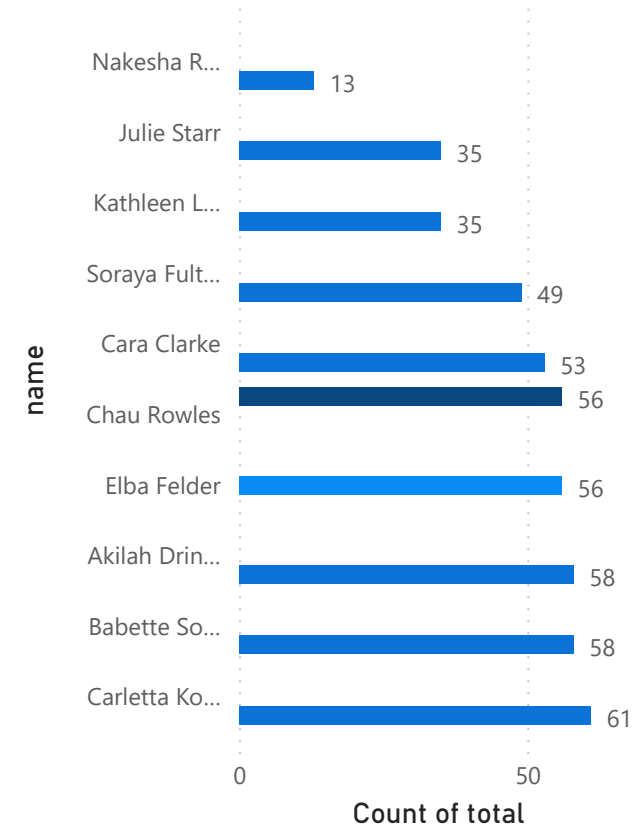


TOP PERFORMING SALES REPS



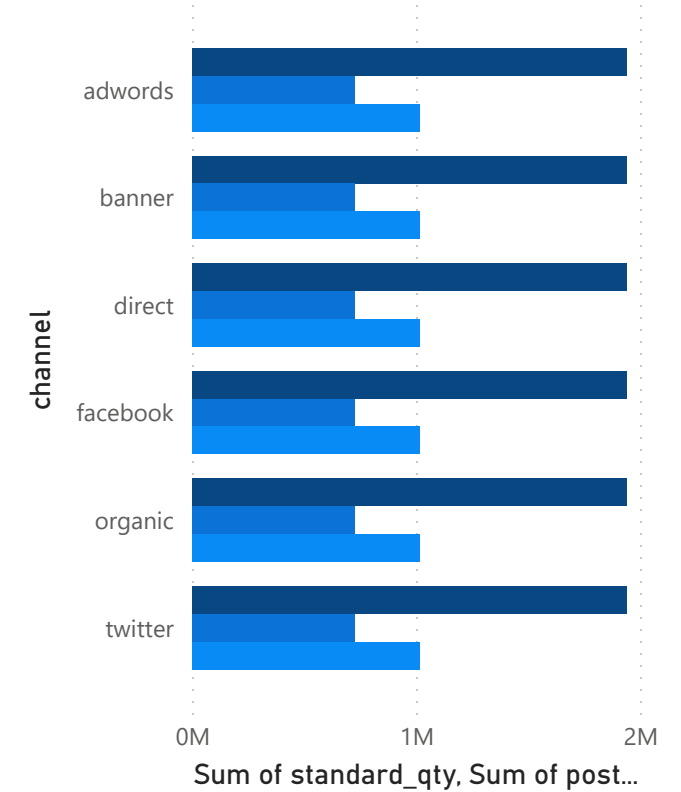
LOWEST PERFORMING SALES REP

name (gr... ● Chau Rowles ● Elba Felder ● Other



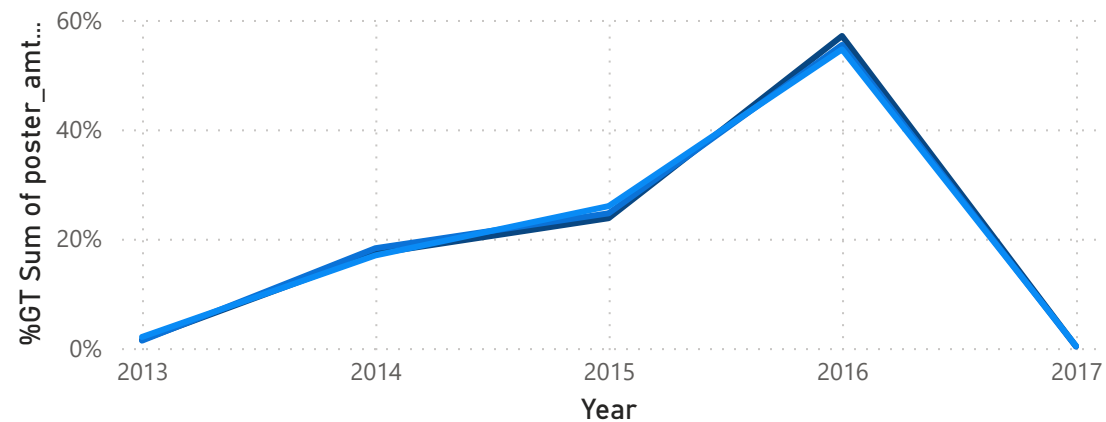
Sum of standard_qty, Sum of poster_qty and Sum of gloss_qty by channel

● Sum of standar... ● Sum of poster... ● Sum of gl...

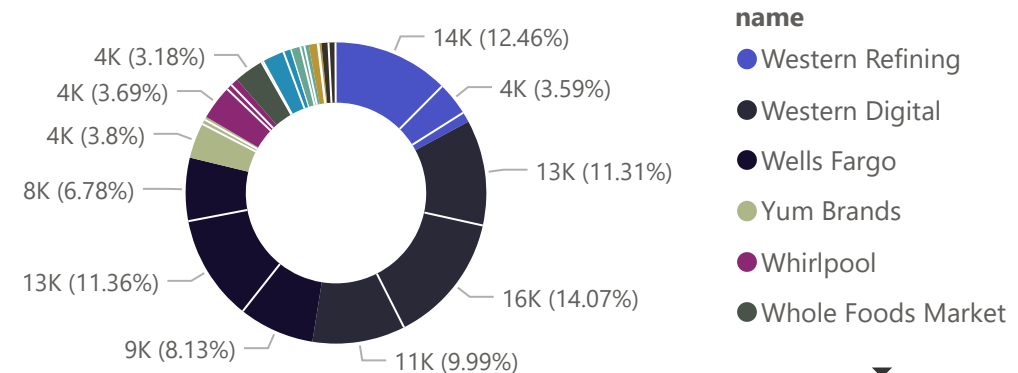


YEARLY PERCENTAGE SALES PER PAPER TYPE

● %GT Sum of poster_amt_usd ● %GT Sum of standard_amt_usd ● %GT Sum of gloss_a...

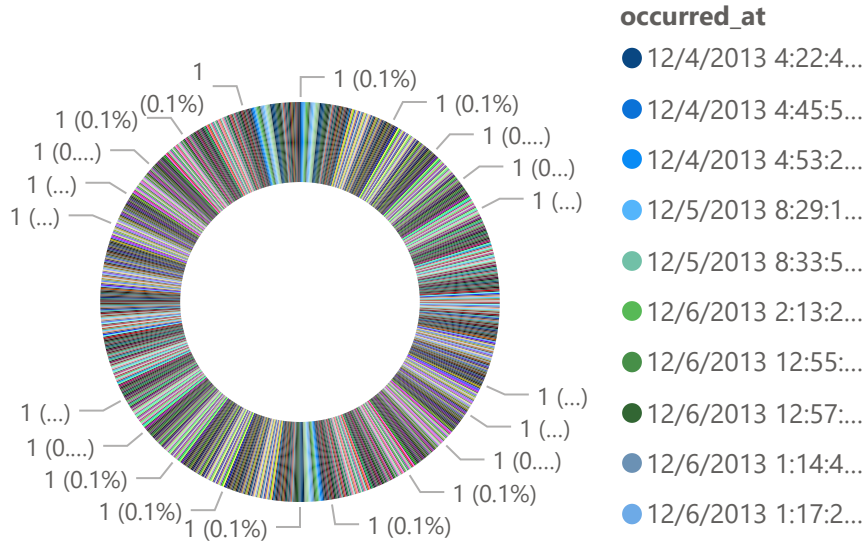


TOP TEN CUSTOMERS BY ORDER QUANTITY



id	account_id	occurred_at	standard_qty	gloss_qty	poster_qty	total	standard_amt_usd	gloss_
4016	4251	12/26/2016 8:53:24 AM	521	16	28262	28799	2,599.79	
5791	2861	10/24/2014 12:06:22 PM	0	10	11691	11701	0.00	
362	1301	4/21/2015 9:43:17 PM	106	23	11380	11509	528.94	
3778	4101	7/17/2016 2:50:43 PM	475	3	11226	11704	2,370.25	
6590	4111	11/7/2015 10:43:47 AM	51	488	11034	11573	254.49	
3858	4151	10/19/2016 6:03:43 PM	169	28	9989	10186	843.31	
1191	1831	7/24/2016 2:32:03 AM	305	32	9301	9638	1,521.95	
4698	1451	2/26/2015 6:13:21 AM	0	484	4901	5385	0.00	
1939	2461	7/1/2016 6:31:59 PM	181	0	4078	4259	903.19	

Count of public orders by occurred_at



count public web_events over time

🔗 ⚙️

Showing results for Number of public web events sorted by public web event occurred at

