

Flowcharting and App Design Drawing Assignment



Rougayyah Jalloh & Vasiliki Bizoglu

ICS3U(7)-01

Submitted to Mr. Osudar

Date: Friday April 20th, 2018

Logo

For our photo and video-sharing social networking service app, we decided to create a logo that was fairly simple in design but pleasing to the eye so that more people would be attracted to our app. We decided to use bright colours like fuchsia pink and sky-blue that contrast each other. This will give our users an idea of what the app represents. Since these colours are bright and attractive, it will give off a positive message to the user. This was done after extensive research on how colour can affect a person's perception on something. Contrast between the foreground and background is one of the most important factors for the ease of reading. If coloured text is used on a bright background the contrast will be weak, for optimal contrast results is white text against dark colored backgrounds. In signage & wayfinding design color is the combining factor to harmonize the sign with the environment.



Home Page



The Panagram app allows users to capture photos in the app and edit them, in part through the use of its filters.

Sign-in


Sign-up

[Forget your password?](#)

© 2018 Panagram

Once our app is successfully installed and the user opens the 'Panagram' app, they will be brought to the screen shown above. This is where they 'decide' between two options (*refer to flowchart*), either to **Sign-up** to create an account for the app or if they have previously created an account, they will click the **Sign-in** button to access their feed.

Sign-in




Username

Password

[Forget your sign in details?](#) [Get help signing in!](#)


Log In

 [Capture every moment](#)


© 2018 Panagram

If the user has clicked the [Sign-in](#) button because they have already created an account for the Panagram app, the [Sign-in](#) will appear and they will be able to type in their username and password in order to [Log-in](#).

Sign-up



Sign-up to see pictures, videos and messages from your friends!

 Log in with pictogram
[or](#)

Email

Full Name

Username

Password


Sign up

By signing up you have agreed to our **Terms & Privacy Policy**.


Unlocking a whole new world © 2018 Panagram

If the user has clicked the **Sign-up** button, then they will be taken to another page in order to create their account. They will be required to type in their email, full name (first & last), a username for their account as well as a password. By doing so, they have agreed to all our terms & privacy policy indicated below the **Sign-up** button.

Sign-up



Edit Profile



Change profile photo

Name

Email

Username

Sex

Bio

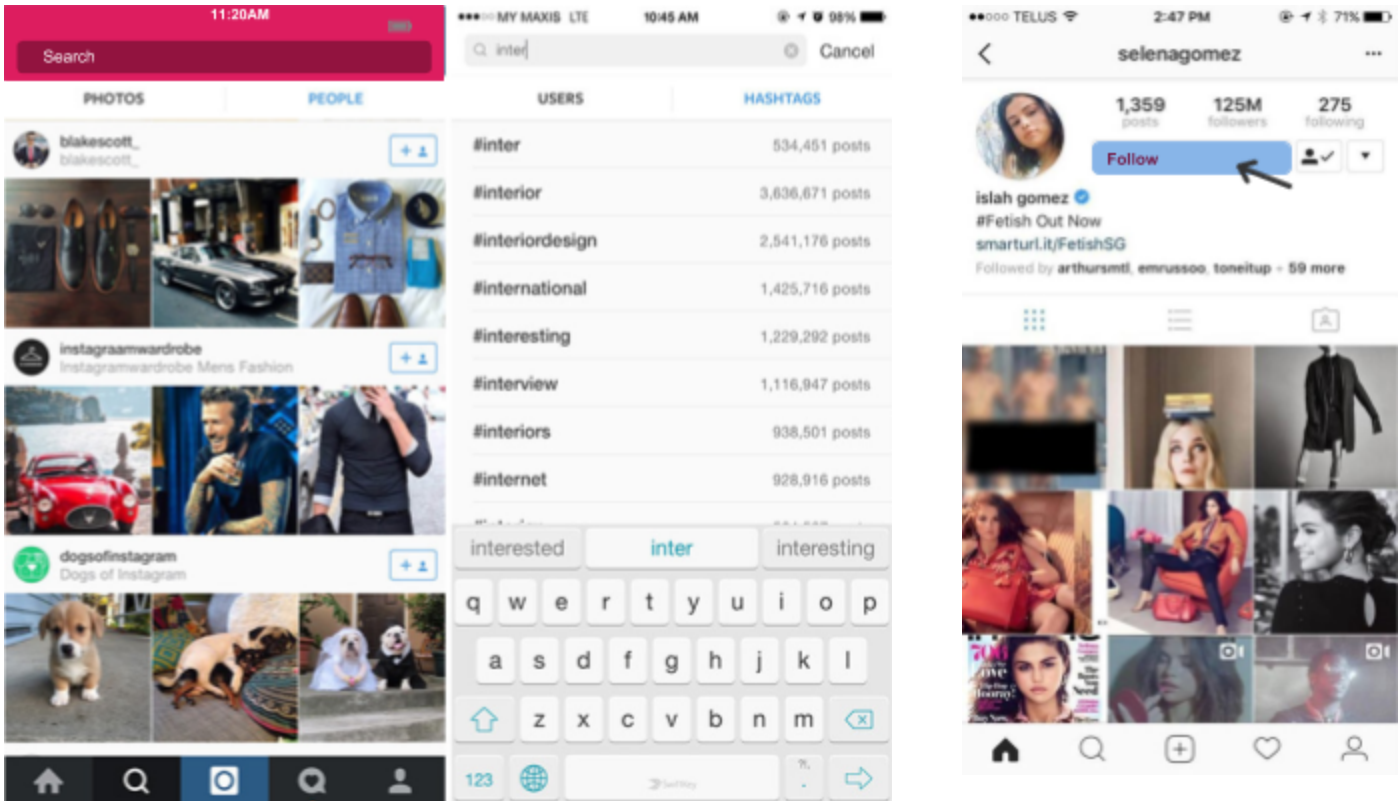
Website

Submit

Unlocking a whole new world © 2018 Panagram

Once they have submitted all the information necessary for creating a Panagram account, they will be taken to the profile page where they can set up their profile to fit their needs. A profile picture can be added, a name so that other users can recognize people they know, a bibliography or external links on their profile for business inquiries.

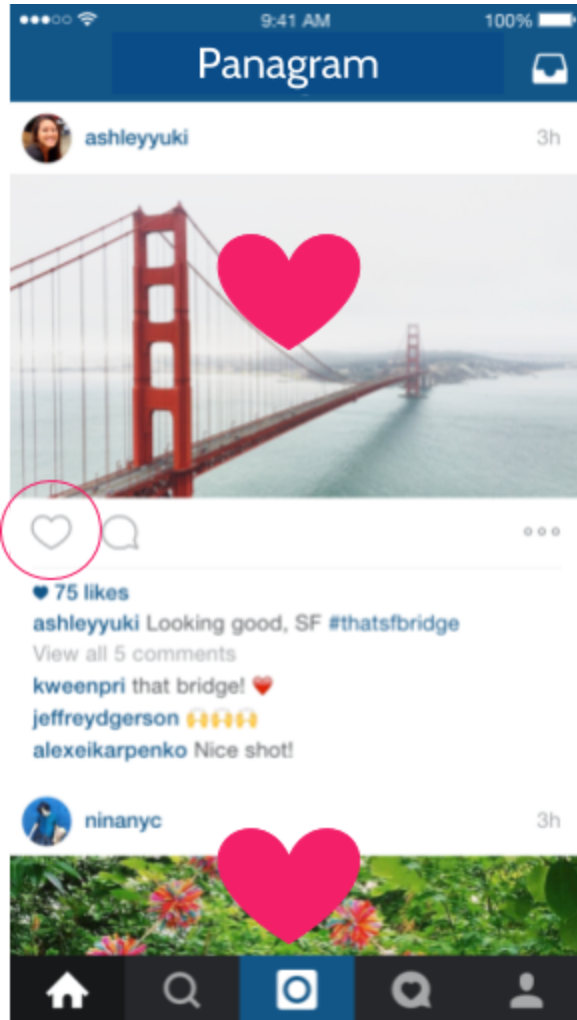
Sign-In & Sign-Up



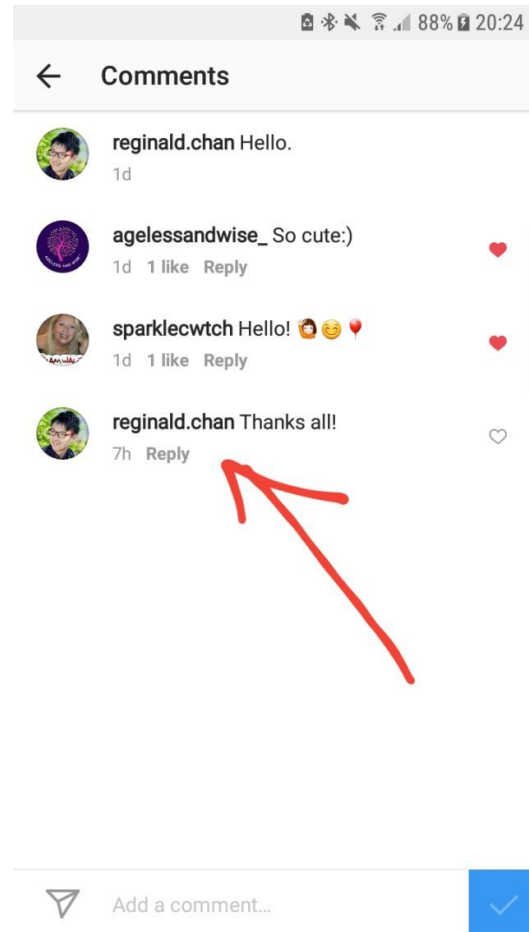
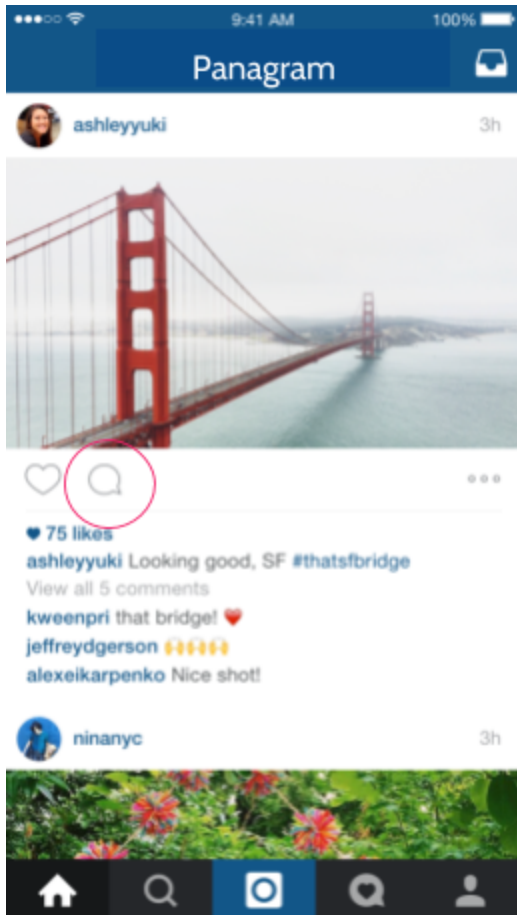
After a person has created their account and edited their profile, they are now free to explore the Panagram app and use it to its full potential! They will be brought to the 'feed' page where they will be able to see posts from people they follow on the app. Although before that, they must follow other users to be able to have a 'feed'. By clicking the **Search** button, they will be able to type in other user names, click on their profile and then click **Follow**.



After a person has logged into their Panagram account, they be taken directly to their feed where they will be able to see what pictures and videos their friends post on the social network. A person who has recently created their account and has followed other accounts will also be able to have a feed where they will be able to see posts from the users they just followed.



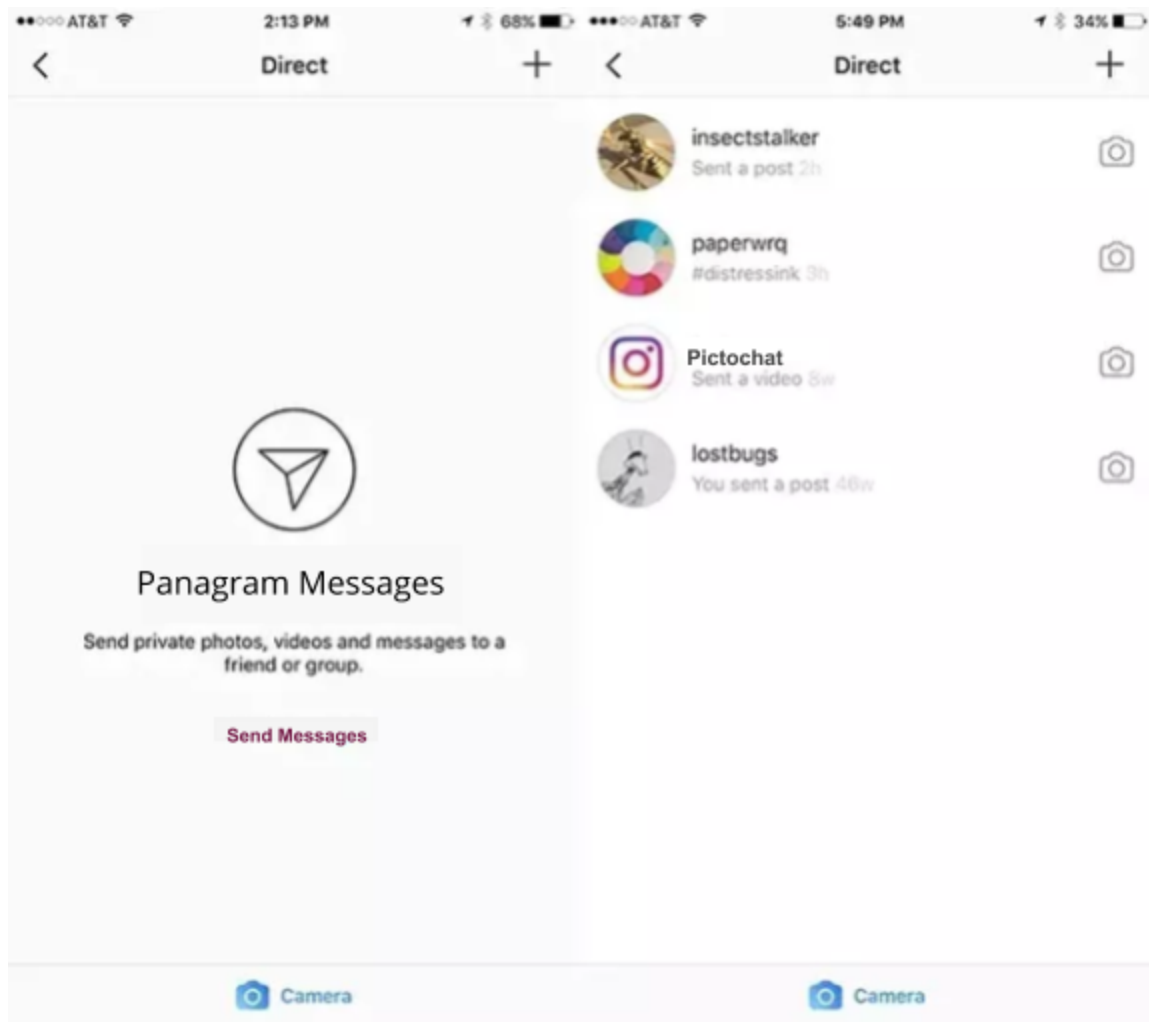
When looking through their feed, a user may notice a picture or video that they really like. To express to the user that posted the picture or video that they enjoy their post, the user can **triple-click** on the post to 'like' it. Once they have **triple-clicked** on the post, a fuschia pink coloured heart (similar to the colour of our logo) will pop up on the picture to indicate that the user has liked the post. They also have the option of simply clicking the heart button that appears underneath the post.



If the user would like to comment on another user's post, they can click on the comment button and type their message and post that comment. All comments written will be found underneath the picture/video that other user has posted.



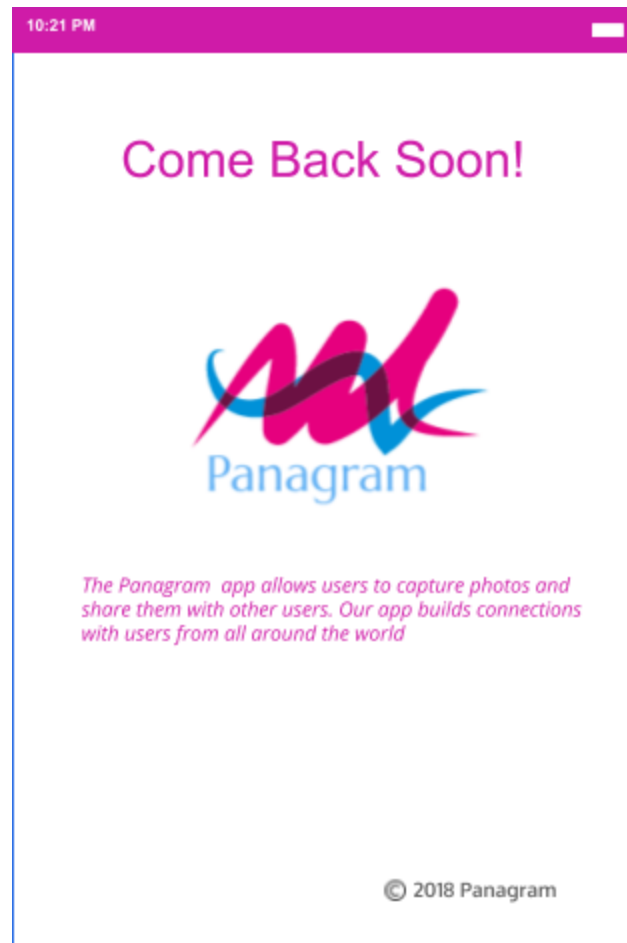
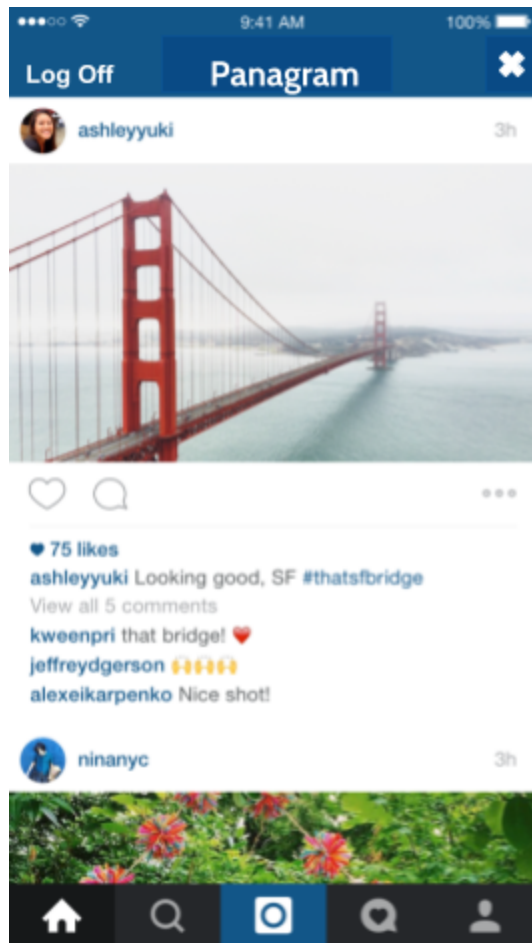
If the user would like to **Post** a picture on their profile (which will appear in feed of people that follow them), they can click on the camera button located on the bottom of their feed screen. By pressing on the camera button, they will be taken to a screen where they are able to take picture by simply clicking on the blue circle button or by 'holding' the button, take a video. They also have the option of accessing their gallery (camera roll) to select previously taken pictures/videos to post. Once a picture is taken/selected, they will be **Posted** on the user's account.



To access direct messages on Panagram, the user must swipe right and click the '+' button to select users they would like to message. The Panagram app is versatile and designed to fit every user's needs. Private photos, videos, messages and voice recordings can be sent to another user through Direct Message.



Once a user has created a conversation with another user on the Panagram app, they can click the camera button located on the bottom left corner of the screen. This will take them to a screen similar to when a user decides to post a picture. They have the **option** of taking a picture/video using the blue button OR access their camera roll for pictures/videos that have been previously taken. Once that action has been completed, they can send those pictures/videos privately to the user they are chatting with.



When the user decides is finished looking through their feed, commenting/liking other posts, chatting with friends or would simply like to log off their account *instead* of simply closing it, they can click on the log-off button located on the top right corner of their feed page and click that button to log-out of their account. The other option is to simply close the app by clicking the 'X' button.