

# BlinkIT

India's last minute app

## Filter panel

Outlet Location Type

All

Outlet Size

All

Item Type

All

Item Fat Content

All

Clear all slicers

\$1.20M

Total Sales



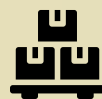
\$140.99

Average Sales



9K

Number of Items

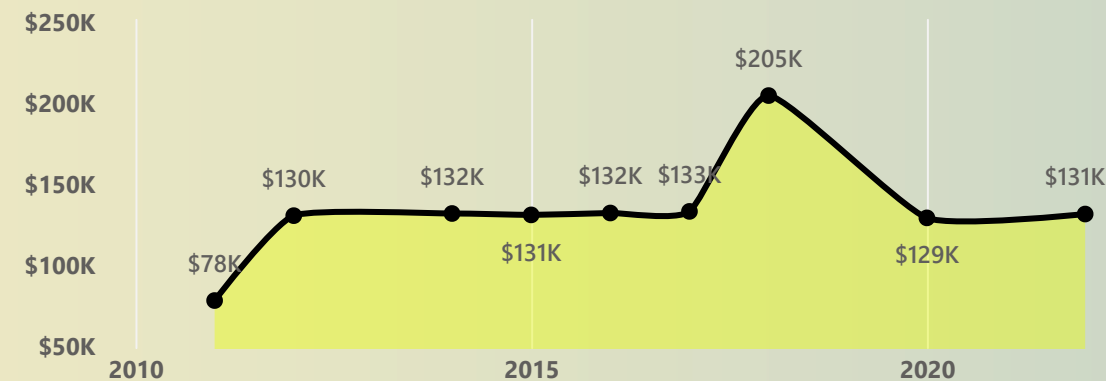


3.92

Average Rating

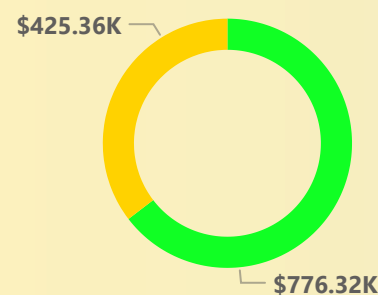


Sales by Outlet Establishment Year



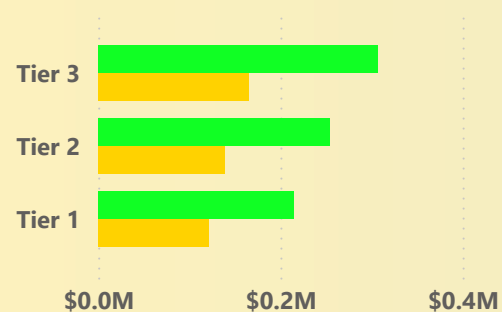
Total Sales	Average Sales	Number of Items	Average Rating
-------------	---------------	-----------------	----------------

Fat Content



Item ... Low Fat Regular

Fat By Outlet



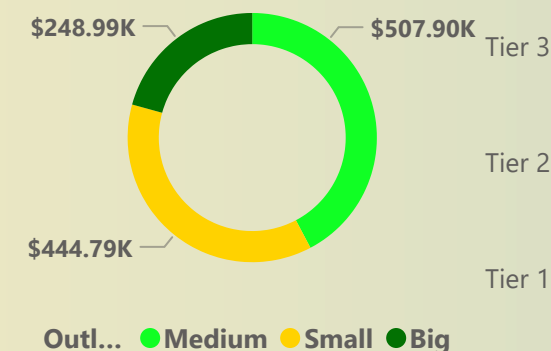
Item ... Low Fat Regular

Total Sales by Item Type



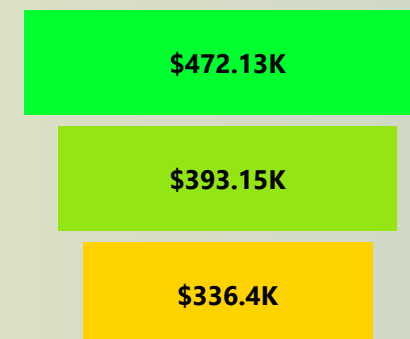
\$0.0M \$0.1M \$0.2M

Outlet Size



Outl... Medium Small Big

Outlet Location Type



Outlet Type	Total Sales	No. of Items	Avg Sales	Avg Rating	Item Visibility
Supermarket Type3	\$130.71K	935	\$139.80	4	54.80
Supermarket Type2	\$131.48K	928	\$141.68	4	56.62
Supermarket Type1	\$787.55K	5577	\$141.21	4	338.65
Grocery Store	\$151.94K	1083	\$140.29	4	113.57