



MTK Meta Utility Tool Latest Version - Features, download & alternative

Discover the full features of MTK Meta Utility Tool and explore how to download and use it for FRP bypass on Samsung and MTK-based devices.



Jasmin Woods Updated on May 7, 2025 9:56 AM



This guide discusses the MTK Meta Utility Tool and explores its features, pros, cons and use for FRP bypass.

The MTK Meta Utility Tool is a software program primarily used for MediaTek (MTK) chipset devices. It boasts various functions, such as firmware flashing, security lock bypass, and device repair on MTK-based smartphones and tablets. These efficient features make MTK Meta Utility Tool a powerful [FRP bypass tool for Android unlocking](#), especially for Samsung devices.

This guide will delve into the MTK Meta Utility Tool, exploring its features, limitations as well as alternatives and learning how to use it for bypassing security locks on various Android mobiles.

Table of contents

- [What is MTK Meta Utility Tool?](#)
- [How to use MTK Meta Utility Tool for Samsung FRP bypass](#)
- [MTK Meta Utility Tool alternative for Android FRP bypass](#)
- [FAQs on MTK Meta Utility Tool](#)

When it comes to FRP bypass, [Android Unlocker](#) serves as an easy and quick solution, letting you remove Google account lock (FRP) without verification instantly.

Platforms

Developed for both Windows & Mac



Windows 11 | Windows 10 | Windows 8 | Windows 7 | Windows Vista | Windows XP - 32 bit and 64 bit

Android: 7.0 Nougat | 8.0 Oreo | 9.0 Pie | 10 | 11 | 12 | 13 | 14 | 15 | 16

Highlight



Data Recovery

Lost files from computer, USB drives, memory cards, SD card?

RECOVER NOW



[Learn More ...](#)

[Learn more »](#)

Quick Tasks

Bypass FRP AddROM , How to bypass FRP with PC , Samsung FRP reset , Remove Google FRP lock , Secret code to unlock Android phone when locked , Bypass Google verification on Samsung , Unlock Android password without losing data , Unlock Android without password , Unlock Android forgot pattern , Forgot Samsung phone password

What is MTK Meta Utility Tool?

The MTK refers to MediaTek — a chip manufacturer for mobile devices. The MTK Meta Utility Tool is a popular software program among professionals and tech enthusiasts, mainly used on MTK-based Android devices for repairing, flashing, rewriting, and unlocking tasks. It's particularly helpful for bypassing FRP lock on MTK devices.

Key features of MTK Meta Utility Tool

- **FRP bypass.** The MTK Meta Utility Tool offers excellent FRP lock bypass features for MTK device users to regain access to their smartphones.
- **Firmware flashing.** It's able to reinstall and update device firmware, troubleshooting software related issues.
- **Bootloader unlock.** MTK Meta Utility enables users to access the bootloader-locked devices for modification and recovery.
- **Support Preloader Mode.** It enables access in Preloader mode, recovering bricked devices.
- **Wide compatibility.** It's compatible with MTK-powered devices, across various Android brands and models, including Samsung, Motorola, Realme, Xiaomi, POCO, and more.
- **Ease of use.** The MTK Utility Tool offers a straightforward interface, available for both beginners and professionals.

Before exploring these efficient features, it's essential to note that using the MTK Meta Utility Tool incorrectly may cause unexpected issues, such as data loss or bricking device.

How to use MTK Meta Utility Tool for Samsung FRP bypass

The FRP bypass feature is one of the most widely-used functions of MTK Meta Utility Tool. The FRP (Factory Reset Protection) lock is a security feature that Google has designed to protect Android devices from unauthorized access after a factory reset.

When FRP is enabled, you'll be required to sign in with the previously linked Google account credentials to get access to your phone or tablet. For those who have forgotten their Google account or password, MTK Meta Utility Tool can be a life-savior to help them [bypass Google verification on Samsung](#) and other MTK devices.

Download MTK Meta Utility Tool latest version

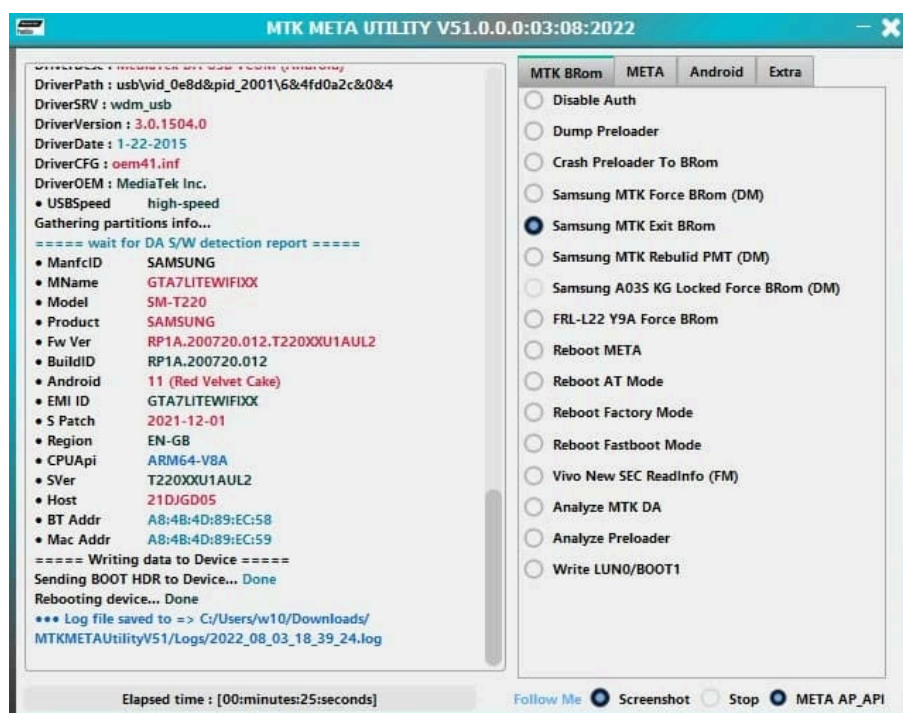
Before using MTK Meta Utility to bypass Samsung FRP, it's recommended to download this Android utility tool latest version for updated functionalities and improved compatibility.

- You can check this [Meta Utility Tool Download](#) link to get the latest version 145, or download it from other reliable sources.
- Once downloaded, extract the .rar file or unzip the .zip file of Meta Utility Tool.
- Follow the onscreen prompts to install the MTK Meta Utility Tool on your PC.

How to use MTK Meta Utility for Samsung FRP bypass

After installing the MTK Meta Utility Tool on your computer, you may want to follow these steps to bypass FRP lock on your Samsung MTK device:

1. Open the MTK Meta Utility Tool on your computer desktop.
2. Connect your Samsung device using a suitable USB cable. If necessary, enter the Preloader Mode on your phone.
3. Select **FRP Bypass Option** on MTK Meta Utility Tool program.
4. Click **Erase FRP Samsung** button to initiate the necessary steps to remove FRP lock.
5. When the FRP is unlocked, your device will restart without Google verification.



After that, you'll regain full control of your Samsung without having to verify any Google account.

MTK Meta Utility Tool alternative for Android FRP bypass

While MTK Meta Utility Tool stands out among many [Samsung FRP bypass tools](#), it only works with certain MTK-based devices. If you wish to [remove Google FRP lock from other Android phones](#), there are a few alternatives available. Here, we'll introduce a reliable one for seamless Android unlocking and FRP bypass.

FRP bypass tool - Android Unlocker

Whether your phone or tablet is locked by a forgotten Google account or an unknown password, PIN, or pattern, this all-in-one [Android Unlocker](#) tool offers a

comprehensive solution to help you unlock your Android device and regain full access in minutes.

Download Now!

[for Windows](#)

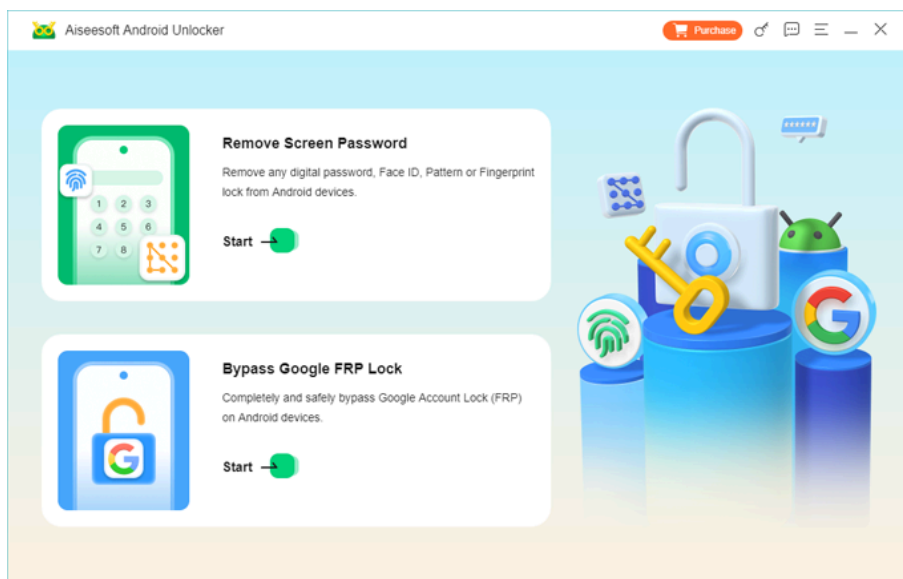
It's very easy to use. Requiring no tech skills, its straightforward interface and step-by-step instructions will guide you through the FRP bypass and Android unlocking process seamlessly. With just a few clicks, you can remove any screen locks and bypass FRP on Samsung, Motorola, Xiaomi, Huawei, and many other Android phones and tablets.

These advanced features make Android Unlocker a better alternative to MTK Meta Utility Tool:


- **Broad compatibility.** Compatible with Windows 11/10/8/7, working with various Android phones and tablets: Samsung, Motorola, OPPO, Realme, OnePlus, VIVO, Xiaomi, Huawei, etc.
- **FRP bypass ability.** Offers quick and easy FRP bypass for Samsung and many other Android devices in simple clicks.
- **Android lock removal.** Removes all types of Android screen locks, such as passwords, PINs, patterns, fingerprints, and facial IDs.
- **User-friendly interface.** Provides simple interface with clear instructions for users to go through the Android unlocking and FRP bypassing process easily.

Bypass FRP on Samsung and Android without Google account

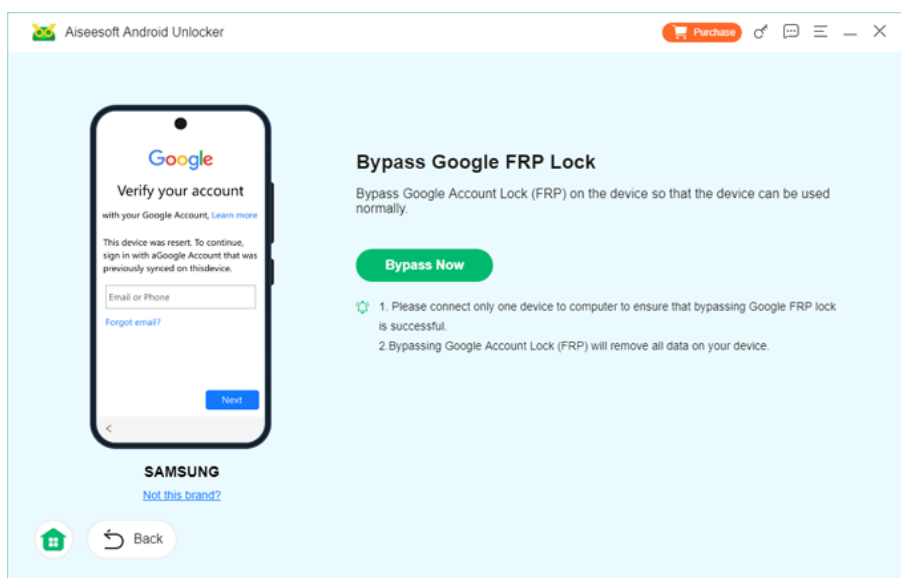
Step 1. Open **Android Unlocker** on your PC and choose **Bypass Google FRP Lock** mode.



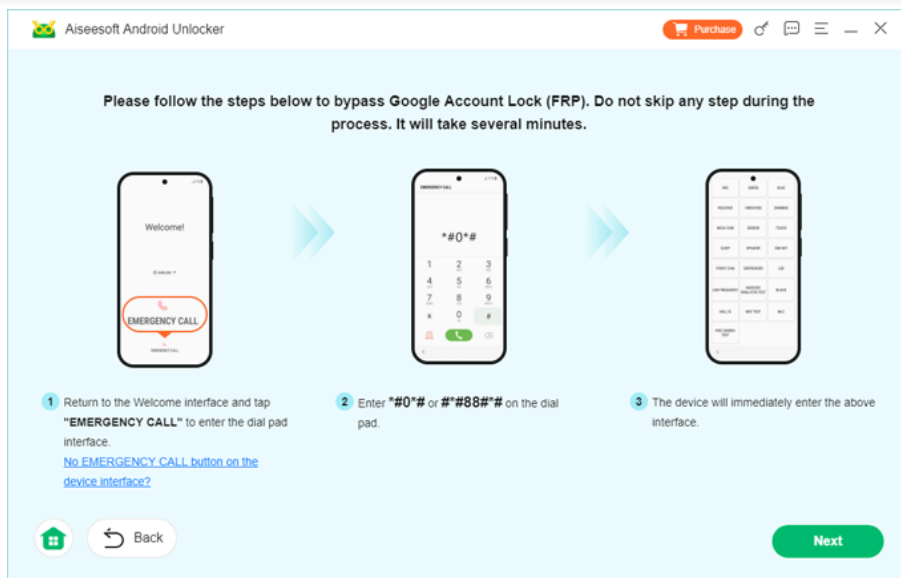
Step 2. Connect your Android device via a USB cable and select its Android brand.



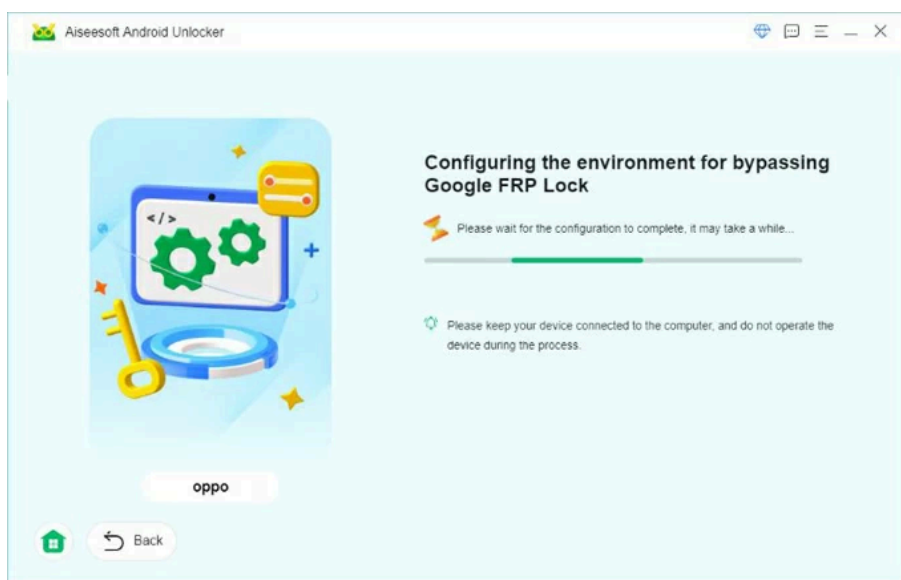
Step 3. Click on **Bypass Now** and follow the onscreen instructions to operate your phone.



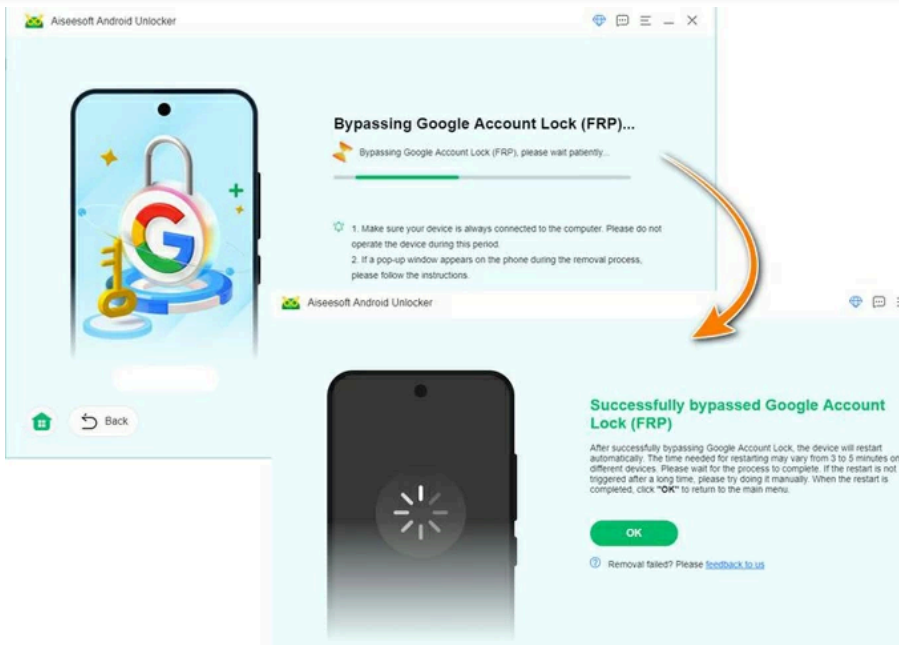
TIP: The steps are different, based on the Android device model. If you're bypassing FRP on a Samsung smartphone, follow the prompts on the screen enable the USB debugging.



Step 4. Keep the Android device connected while it's configuring the FRP lock bypassing setups.



When it finishes, you'll bypass the Google account lock successfully and get full access to your Android phone or tablet when it restarts.



In addition to [unlocking a Google-locked phone](#), this software is also capable for [unlocking Android phones without password](#).

Comparison with MTK Meta Utility Tool

While the MTK Meta Utility Tool and Android Unlocker both empower users to [bypass FRP with a PC](#), they offer different extra features.

- Android Unlocker is specialized at removing various of screen locks from Android. The MTK Meta Utility is mainly focus on firmware flashing, device repairing, and access recovery.
- The Meta Utility Tool supports limited MTK-based devices, whereas Android Unlocker is compatible with a wider range of Android brands and devices, such as Samsung, Motorola, OPPO, Realme, OnePlus, VIVO, Xiaomi, Huawei, and more.
- Both of them are easy to use and keep regular updates to provide better compatibility with the most recent devices.

Depending on specific needs, you may choose the one that works best for you.

FAQs on MTK Meta Utility Tool

Q1. Which devices does the MTK Meta Utility Tool support?

The MTK Meta Utility Tool is compatible with MediaTek-based devices, including certain models of Samsung, Realme, Poco, Oppo, TECNO, Motorola, and so on.

Q2. Is it safe to use MTK Meta Utility Tool?

MTK Utility Tool brings excellent and secure features in system repairing, flashing, and recovery. However, incorrectly using it may result in some serious issues and brick the device.

Q3. Can Meta Utility Tool bypass the FRP on my Samsung phone?

Yes. It's able to help users bypass FRP lock on MTK-powered Samsung phones. But note that not all Samsung devices are powered by MediaTek, depending on the

specific model.

Q4. Which tool can I use as MTK Meta Utility alternative for Samsung FRP bypass?

To bypass FRP on Google-locked Samsung devices, **Android Unlocker** is a great choice. It provides a beginner-friendly interface. Users can easily [remove the Google account from their phone](#) and unlock the FRP to regain full access.

You might also like




Bypass FRP using Samsung FRP reset file with Odin



Easy Samsung FRP Tool - Full guide for Samsung FRP bypass



Best Android unlock tools: unlock Android screen locks and FRP



How to unlock Samsung phone forgot password without losing data

RELATED ARTICLES

[Quick Shortcut Maker FRP Bypass - Free download and user guide](#)

[How to recover deleted iMessages without backup](#)



 Change Language 

Products

[Video Converter](#)

[iPhone Data Transfer](#)

[iOS System Recovery](#)

[iOS Data Recovery for Mac](#)

Support

[Support Center](#)

[FAQs Center](#)

[Retrieve Registration Code](#)

Company

[About](#)

[Contact Us](#)

[Subscribe](#)

Follow Us



© 2025 AppGeeker. All rights reserved.

[Terms of Use](#)

[Privacy](#)

[Cookies](#)

[Refund policy](#)

[License Agreement](#)

[Higospot](#)