

BANK LOAN REPORT | SUMMARY



Summary

Overview

Details

State

All

Grade

All

Purpose

All

Total Loan Applications

38.6K

MTD4.3K

MoM6.9%

Total Funded Amount

\$435.8M

MTD\$54.0M

MoM13.0%

Total Amount Received

\$473.1M

MTD\$58.1M

MoM15.8%

Avg Interest Rate

12.0%

MTD12.4%

MoM3.5%

Avg DTI Rate

13.3%

MTD13.7%

MoM2.7%

GOOD LOAN ISSUED

86.2%

Good Loan Applications

33.2K

Good Loan Funded Amount

\$370.2M

Good Loan Amount Received

\$435.8M

BAD LOAN ISSUED

13.8%

Bad Loan Applications

5.3K

Bad Loan Funded Amount

\$65.5M

Bad Loan Amount Received

\$37.3M

LOAN STATUS							
Loan Status	Total Loan Application	Total Funded Amount	Total Amount Received	MTD Funded Amount	MTD Amount Received	Avg Int Rate	Avg DTI
Charged Off	5333	\$65,532,225	\$37,284,763	\$8,732,775	\$5,324,211	13.88%	14.00%
Current	1098	\$18,866,500	\$24,199,914	\$3,946,625	\$4,934,318	15.10%	14.72%
Fully Paid	32145	\$351,358,350	\$411,586,256	\$41,302,025	\$47,815,851	11.64%	13.17%
Grand Total	38576	\$435,757,075	\$473,070,933	\$53,981,425	\$58,074,380	12.05%	13.33%

BANK LOAN REPORT | OVERVIEW



Summary

Overview

Details

Select Measures

Total Loan Applicati... ▾

State

All ▾

Grade

All ▾

Good Loan vs Bad Loan

All ▾

Total Loan Applications

38.6K

MTD

4.3K

MoM

6.9%

Total Funded Amount

\$435.8M

MTD

\$54.0M

MoM

13.0%

Total Amount Received

\$473.1M

MTD

\$58.1M

MoM

15.8%

Avg Interest Rate

12.0%

MTD

12.4%

MoM

3.5%

Avg DTI Rate

13.3%

MTD

13.7%

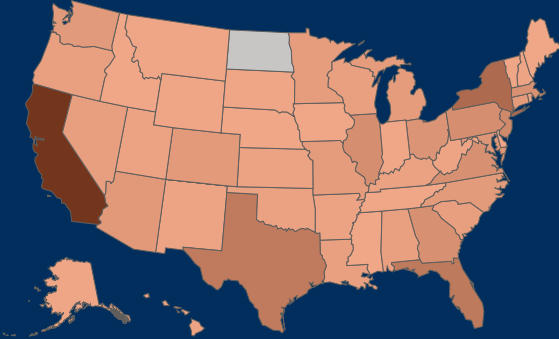
MoM

2.7%

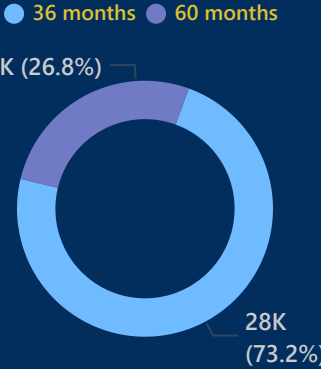
Total Loan Application by Month



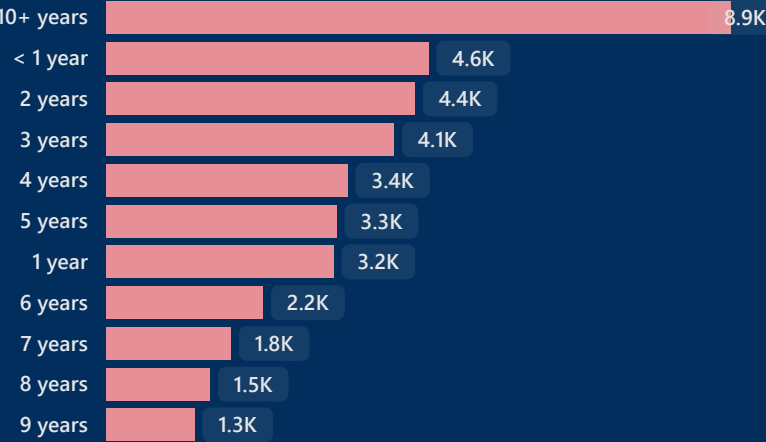
Total Loan Application by State



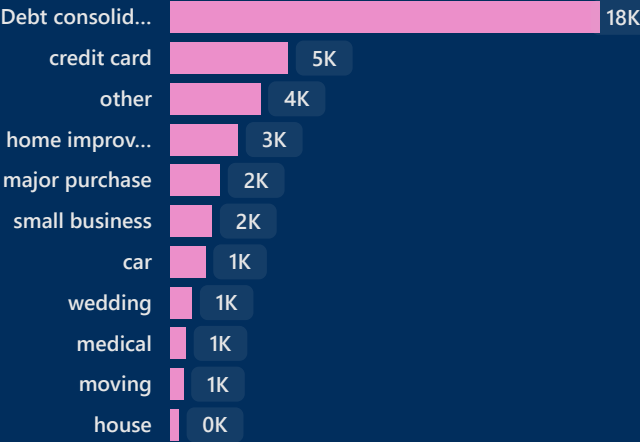
Total Loan Application by Term



Total Loan Application by Employee Length



Total Loan Application by Purpose



Total Loan Application by Home Ownership



BANK LOAN REPORT | DETAILS



Total Loan Applications

38.6K

MTD

4.3K

MoM

6.9%

Total Funded Amount

\$435.8M

MTD

\$54.0M

MoM

13.0%

Total Amount Received

\$473.1M

MTD

\$58.1M

MoM

15.8%

Avg Interest Rate

12.0%

MTD

12.4%

MoM

3.5%

Avg DTI Rate

13.3%

MTD

13.7%

MoM

2.7%

Summary

Overview

Details

State

All



Grade

All



Good Loan vs Bad Loan

All



id	Purpose	Home Ownership	Grade	Sub Grade	Issue Date	Funded Amount	Int Rate	Installment	Amount Received
54734	Debt consolidation	RENT	B	B4	Monday, August 09, 2021	\$25,000	0.12	829.10	\$29,330
55742	credit card	RENT	B	B5	Saturday, May 08, 2021	\$7,000	0.11	228.22	\$8,216
57245	Debt consolidation	OWN	C	C2	Wednesday, March 10, 2021	\$1,200	0.13	40.50	\$1,458
57416	Debt consolidation	RENT	C	C3	Tuesday, November 09, 2021	\$10,800	0.14	366.86	\$13,208
58915	Debt consolidation	RENT	B	B3	Thursday, April 08, 2021	\$7,500	0.10	162.34	\$5,844
59006	credit card	MORTGAGE	C	C5	Thursday, September 09, 2021	\$3,000	0.14	102.92	\$3,705
61390	credit card	MORTGAGE	A	A5	Wednesday, February 10, 2021	\$4,000	0.08	125.13	\$4,452
61419	Debt consolidation	RENT	D	D2	Wednesday, February 10, 2021	\$5,600	0.15	194.02	\$6,475
62102	Debt consolidation	RENT	B	B1	Saturday, April 10, 2021	\$3,200	0.10	103.08	\$3,414
65426	car	MORTGAGE	B	B1	Monday, August 09, 2021	\$4,000	0.11	131.22	\$2,755
65640	home improvement	MORTGAGE	C	C2	Saturday, May 08, 2021	\$5,000	0.11	87.19	\$3,154
66431	Debt consolidation	RENT	B	B5	Tuesday, February 09, 2021	\$2,525	0.12	84.12	\$3,028
66749	Debt consolidation	MORTGAGE	C	C4	Wednesday, December 08, 2021	\$10,625	0.13	360.43	\$12,975
66943	Debt consolidation	RENT	B	B4	Tuesday, August 10, 2021	\$2,800	0.11	61.57	\$3,144
66964	Debt consolidation	MORTGAGE	D	D3	Tuesday, June 08, 2021	\$7,500	0.13	253.58	\$9,129
67503	Debt consolidation	MORTGAGE	A	A4	Saturday, October 09, 2021	\$10,000	0.09	316.11	\$11,280
68163	small business	MORTGAGE	A	A3	Wednesday, February 10, 2021	\$3,000	0.07	92.82	\$3,342
68381	Debt consolidation	RENT	A	A5	Monday, March 08, 2021	\$6,625	0.09	209.54	\$7,542