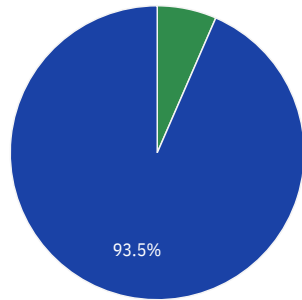


Tab 1

## Respondent classified by Gender

Gender

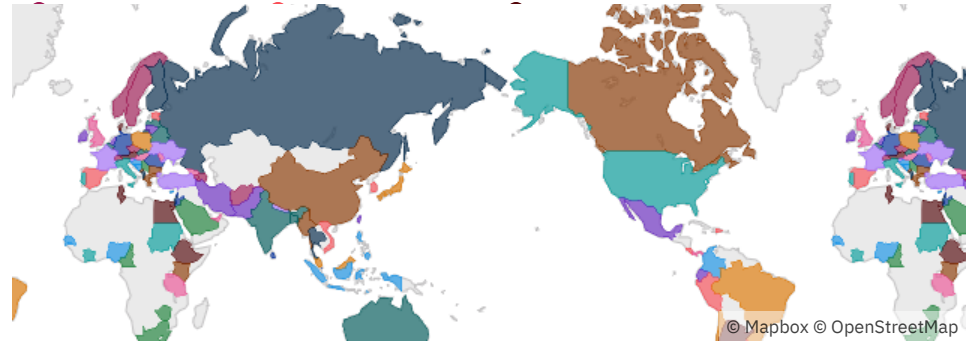
● Woman ● Man



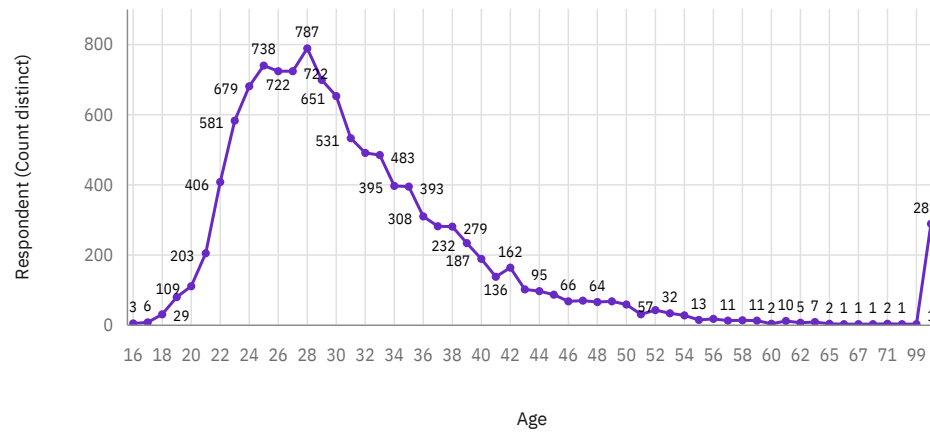
## Respondent Count for Country

Country

● United Kingdom ● Brazil ● United States  
● Israel ● China ● France  
● Netherlands ● Philippines ● India



## Respondent by Age



## Respondent and EdLevel by Gender colored by EdLevel

Measures - EdLevel

● Respondent | (no value) ● Respondent | Associate degree ● Respondent | Bachelor's degree (...)  
● Respondent | I never completed a... ● Respondent | Master's degree (M... ● Respondent | Other doctoral degr...  
● Respondent | Primary/elementary... ● Respondent | Professional degree ... ● Respondent | Secondary school (e...)

