





































## FILTERS

region	All
market	All
division	All

CUSTOMER  
SALES REPORT

All Values in USD

Customer	2019	2020	2021	2021 Vs 2020	
Acclaimed Stores	1.4M	2.9M	10.9M		3.78
All-Out		0.2M	0.8M		4.96
Amazon	12.2M	37.5M	82.1M		2.19
Argos (Sainsbury's)	0.4M	0.7M	2.3M		3.06
Atlas Stores	0.2M	0.7M	3.2M		4.70
AtliQ e Store	7.2M	23.7M	53.0M		2.24
AtliQ Exclusive	9.6M	17.7M	61.1M		3.46
BestBuy	0.9M	1.8M	6.3M		3.56
Boulanger	0.2M	0.8M	4.1M		4.93
Chip 7	0.6M	1.3M	5.5M		4.16
Chiptec		0.4M	3.0M		7.22
Control	0.9M	2.2M	7.7M		3.49
Coolblue	0.5M	1.2M	4.2M		3.60
Costco	1.1M	2.8M	9.3M		3.37
Croma	1.7M	2.5M	7.5M		3.05
Currys (Dixons Carphone)	0.3M	0.8M	1.9M		2.47
Digimarket	0.8M	1.7M	4.1M		2.41
Ebay	2.6M	6.3M	15.2M		2.42
Electricalsara Stores	0.1M	0.6M	1.9M		2.86
Electricalsbea Stores		0.1M	0.7M		5.05
Electricalslance Stores	0.1M	0.7M	2.3M		3.13
Electricalslytical	1.8M	2.6M	11.9M		4.57
Electricalsocity	2.3M	3.5M	12.4M		3.59
Electricalsquipo Stores	0.2M	0.7M	3.6M		5.35
Elite	0.4M	0.8M	4.1M		4.96
Elkj�p	0.5M	1.3M	5.2M		3.92
Epic Stores	0.4M	0.9M	4.2M		4.46
Euronics	0.4M	0.9M	3.9M		4.45
Expert	0.8M	1.8M	6.4M		3.64
Expression	1.7M	3.0M	9.8M		3.28
Ezone	1.5M	2.0M	7.9M		3.92
Flawless Stores	0.1M	0.5M	1.8M		3.96
Flipkart	2.9M	8.3M	19.3M		2.31
Fnac-Darty	0.5M	0.8M	2.9M		3.50
Forward Stores	0.6M	1.5M	4.1M		2.72
Girias	1.5M	2.1M	8.7M		4.19

# AtliQ Hardwares



Info Stores	0.1M	0.5M	1.8M	<div></div>	3.84
Insight	0.4M	1.0M	2.8M	<div></div>	2.72
Integration Stores		0.2M	1.4M	<div></div>	8.87
Leader	4.7M	6.0M	18.8M	<div></div>	3.15
Logic Stores	0.2M	0.9M	4.8M	<div></div>	5.15
Lotus	1.5M	2.1M	8.1M	<div></div>	3.83
Neptune	1.0M	3.4M	16.1M	<div></div>	4.71
Nomad Stores	0.5M	1.6M	4.0M	<div></div>	2.47
Notebillig	0.2M	0.4M	1.1M	<div></div>	2.87
Nova		0.0M	0.4M	<div></div>	26.65
Novus	1.9M	3.7M	9.9M	<div></div>	2.64
Otto	0.3M	0.4M	1.2M	<div></div>	2.99
Premium Stores	0.5M	1.1M	3.9M	<div></div>	3.53
Propel	1.6M	2.5M	10.8M	<div></div>	4.41
Radio Popular	0.5M	1.5M	5.3M	<div></div>	3.63
Radio Shack	0.8M	1.7M	5.4M	<div></div>	3.12
Reliance Digital	1.6M	2.6M	9.7M	<div></div>	3.78
Relief	0.4M	1.0M	4.1M	<div></div>	4.04
Sage	4.8M	6.4M	20.7M	<div></div>	3.22
Saturn	0.2M	0.4M	1.2M	<div></div>	3.10
Sorefoz	0.6M	1.1M	4.7M	<div></div>	4.34
Sound	0.6M	1.7M	4.4M	<div></div>	2.60
Staples	1.2M	2.9M	8.8M	<div></div>	3.07
Surface Stores	0.1M	0.5M	2.1M	<div></div>	3.99
Synthetic	1.9M	4.4M	12.2M	<div></div>	2.76
Taobao	0.2M	1.3M	3.3M	<div></div>	2.49
UniEuro	0.6M	1.6M	7.3M	<div></div>	4.57
Vijay Sales	1.7M	2.1M	8.5M	<div></div>	3.98
Viveks	1.6M	2.2M	7.8M	<div></div>	3.48
walmart	1.3M	2.6M	9.7M	<div></div>	3.70
Zone	0.3M	1.6M	5.3M	<div></div>	3.36
<b>Grand Total</b>	<b>87.5M</b>	<b>196.7M</b>	<b>598.9M</b>		<b>3.04</b>