

# Shipments Details



Total Routes  
3580

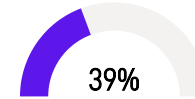
Total Customer  
34

Total Shipment  
3580

Total Supplier  
193

Avg Delay (Hr)  
275

Delay Rate



Shipment Type

Market

Regular

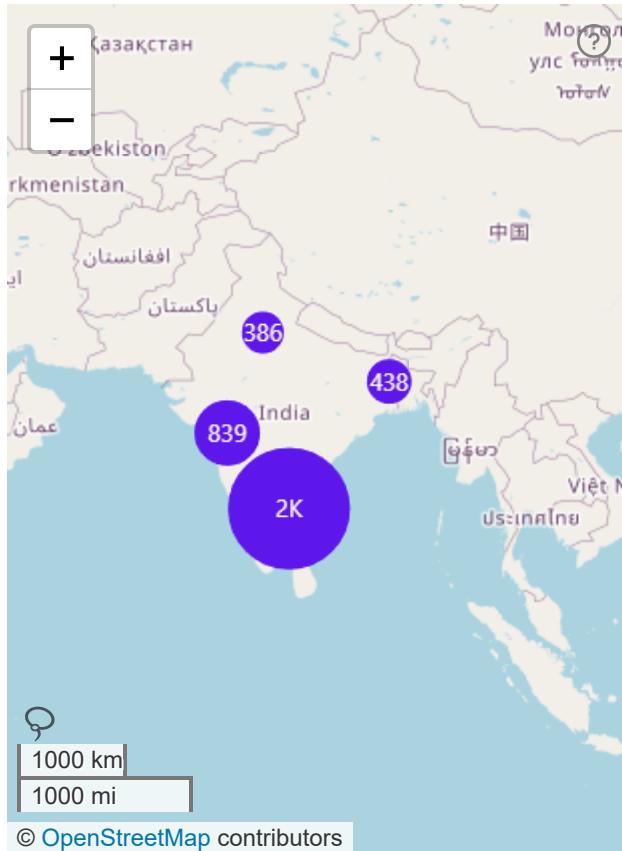
Ontime

No

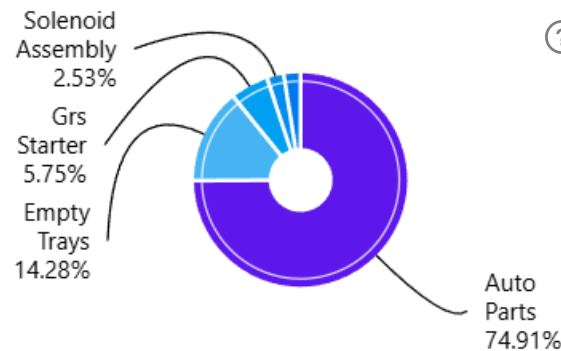
Yes



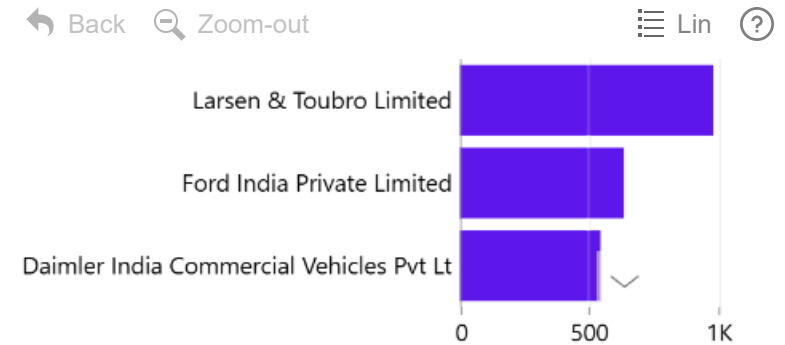
Total Shipments



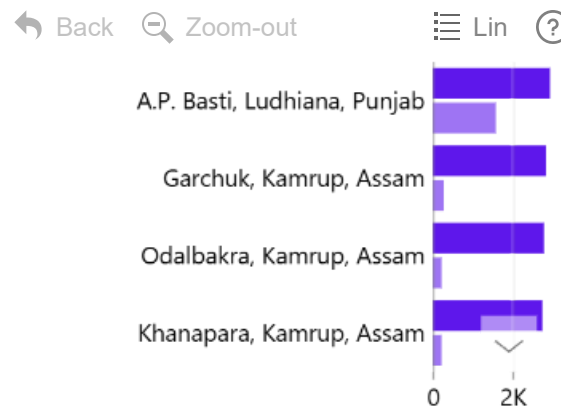
Material journey



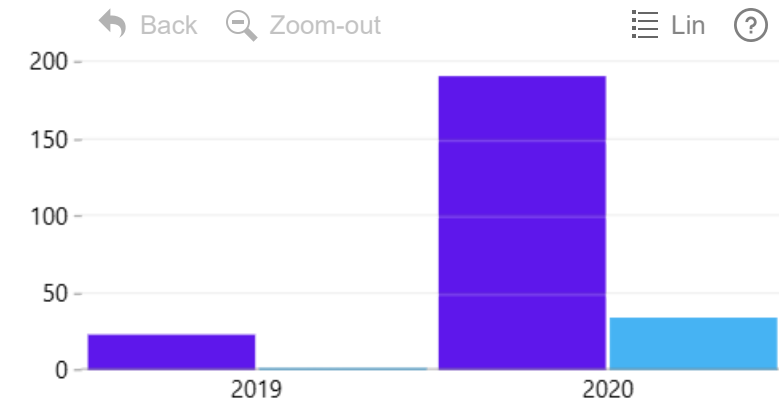
Total Shipments by Customer & Supplier Name



Avg Distance & Average Delay by Destination Location



Total Shipments by Customer & Supplier



# Customers Details



Customer Name	Delay Rate	Avg Distance	On Time Rate	Average Delay	Timeline	Total Shipments	Total Supplier	Status
<div><div></div><div>Tvs Motor Company Limited</div></div>	<div><div></div><div>40%</div></div>	1093	<div><div></div><div>60%</div></div>	120	<div><div></div></div>	112	22	LATE
<div><div></div><div>Getrag Transmissions India Pvt Ltd</div></div>	<div><div></div><div>50%</div></div>	700	<div><div></div><div>50%</div></div>	55	<div><div></div></div>	4	2	LATE
<div><div></div><div>Praveen Engineering Products India Pvt L</div></div>	<div><div></div><div>50%</div></div>	365	<div><div></div><div>50%</div></div>	100	<div><div></div></div>	6	3	LATE
<div><div></div><div>Comstar Automotive Technologies Pvt Ltd</div></div>	<div><div></div><div>63%</div></div>	223	<div><div></div><div>38%</div></div>	117	<div><div></div></div>	16	5	LATE
<div><div></div><div>Rockman Industries Limited</div></div>	<div><div></div><div>67%</div></div>	306	<div><div></div><div>33%</div></div>	11	<div><div></div></div>	12	1	LATE
<div><div></div><div>Ford India Private Limited</div></div>	<div><div></div><div>75%</div></div>	1788	<div><div></div><div>25%</div></div>	150	<div><div></div></div>	631	39	LATE
<div><div></div><div>G-Tekt India Pvt Ltd.</div></div>	<div><div></div><div>79%</div></div>	346	<div><div></div><div>21%</div></div>	44	<div><div></div></div>	14	4	LATE
<div><div></div><div>Larsen &amp; Toubro Limited</div></div>								

# Supplier Details

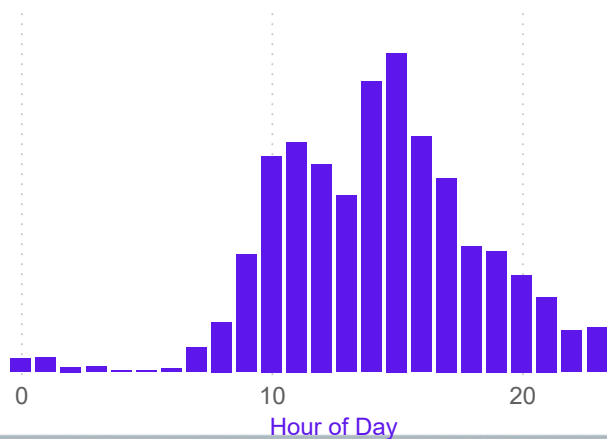


Origin Location	Destination Location	Delay Rate	Average Delay (Hour)	On-Time Rate	Avg Distance	Timeline	Status	Total Supplier	Total Customers	Total Shipments
Sri krishnapuri, patna, bihar	Barthara Kalan, Chandauli, Uttar Pradesh	<div><div>100%</div></div>	4978	<div><div>0%</div></div>	235	<div><div></div></div>	LATE	1	1	1
Mugabala, bangalore rural, karnataka	Bandargallu, Koppal, Karnataka	<div><div>100%</div></div>	4045	<div><div>0%</div></div>	448	<div><div></div></div>	LATE	1	1	1
Garudagaon, cuttack, odisha	Rairangpur, Mayurbhanj, Odisha	<div><div>100%</div></div>	3701	<div><div>0%</div></div>	241	<div><div></div></div>	LATE	1	1	2
Thaiyur, kanchipuram, tamil nadu	Avittathur, Thrissur, Kerala	<div><div>100%</div></div>	3634	<div><div>0%</div></div>	628	<div><div></div></div>	LATE	1	1	1
Mugabala, bangalore rural, karnataka	Mugabala, Bangalore Rural, Karnataka	<div><div>100%</div></div>	3502	<div><div>0%</div></div>	44	<div><div></div></div>	LATE	1	1	1
Bhatbhera, raipur, chattisgarh	M.G.M Medical College, East Singhbhum, Jharkhand	<div><div>38%</div></div>	3397	<div><div>63%</div></div>	614	<div><div></div></div>	LATE	3	1	8
Rourkela - 11	Haridaspur, Jajpur	<div><div></div></div>	3082	<div><div>0%</div></div>	339	<div><div></div></div>	LATE	1	1	1

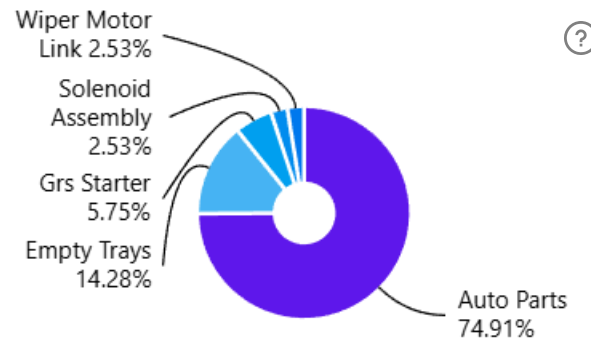
# Time Analysis



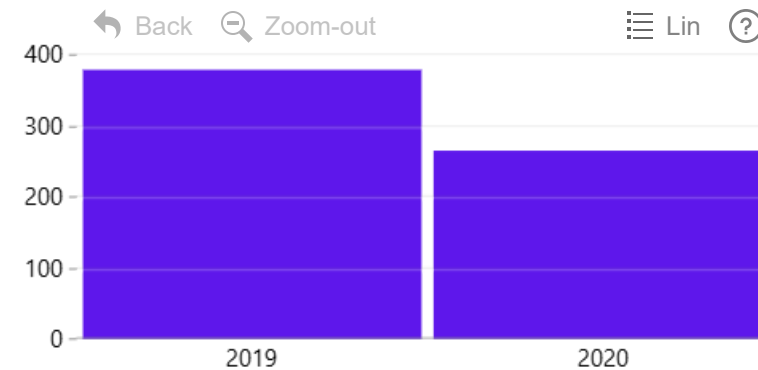
## Total Shipments by Hour of Day



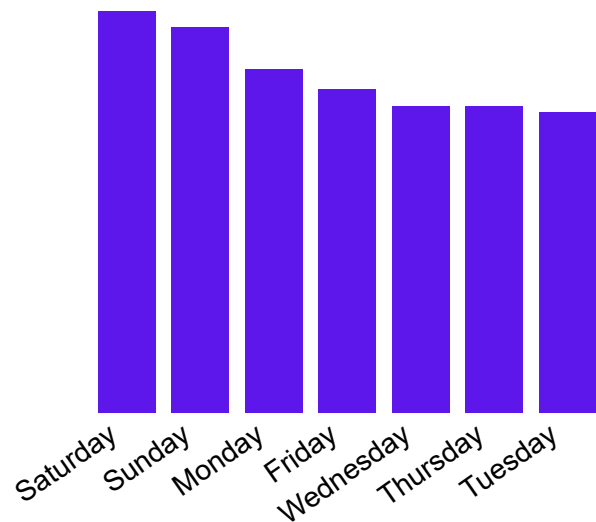
## Material Shipped



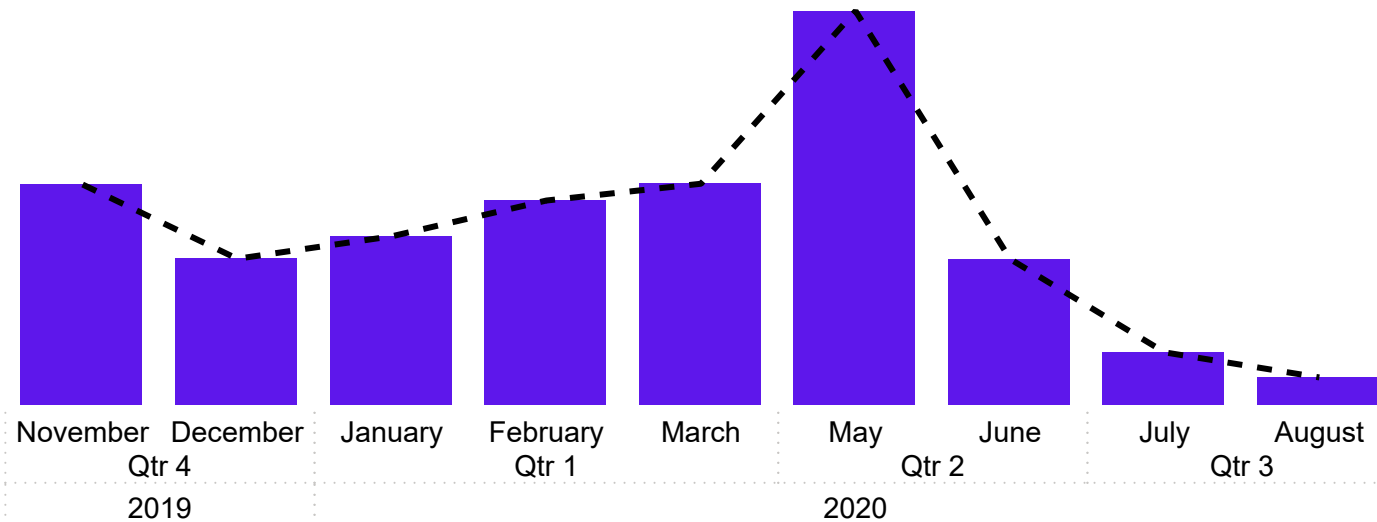
## Average Delay (Hour)



## Avg Delay (Hour) by Day of Week




## Average Delay (Hour)




# Delay Analysis



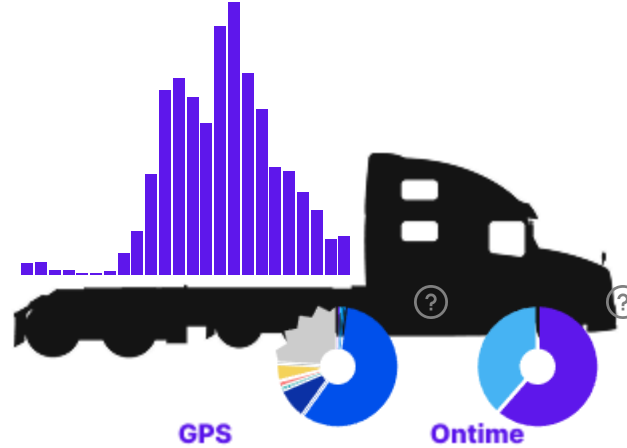
### On-Time Rate



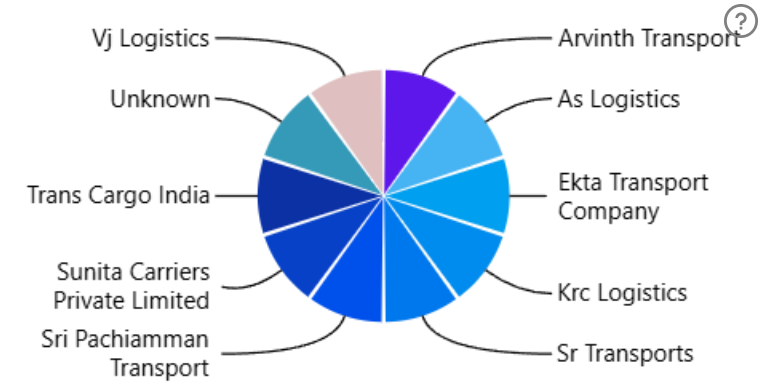
### Dealy Rate



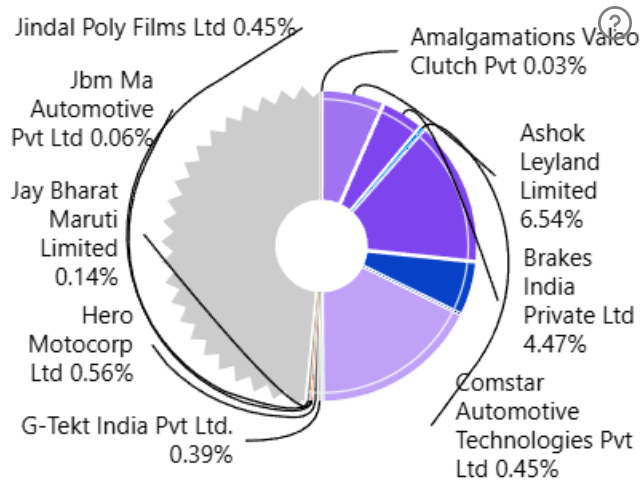
### Avg Distance By Hour



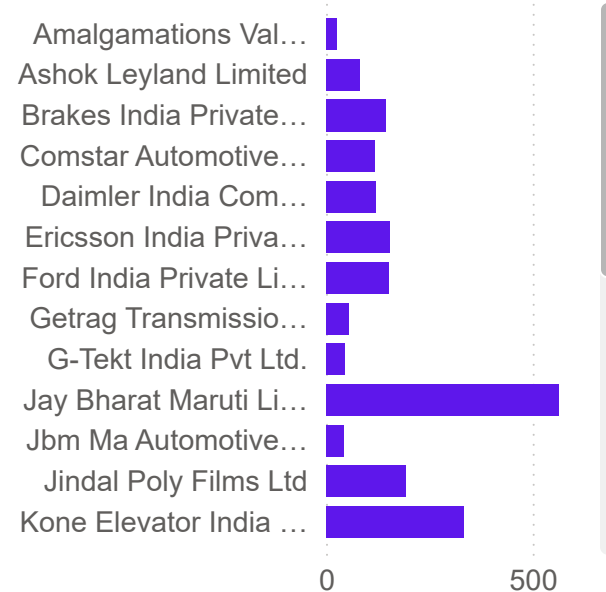
### Total Shipments by Supplier Name



### Customer Name



### Average Delay by Customer Name



### Average Delay

### Driver Delay

### Supplier Delay

