

Credit Card Transaction Report

REVENUE

55M

Tran_amt

45M

INT. Earned

7.84M

Transaction

656K

Count of Client_Num by Qtr

Q2

Q3

Q1

Q4

Week_Start_Date

Select all

Count of Client_Num by Income_group

Low

Med

high

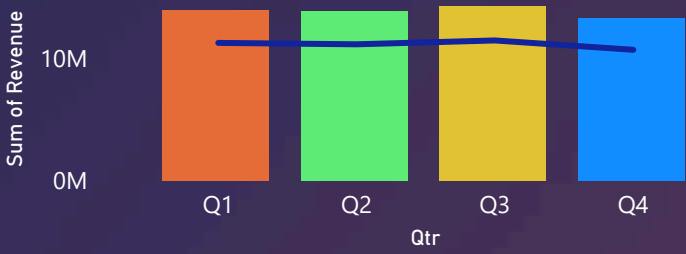
Count of Client_Num by Gender

F

M

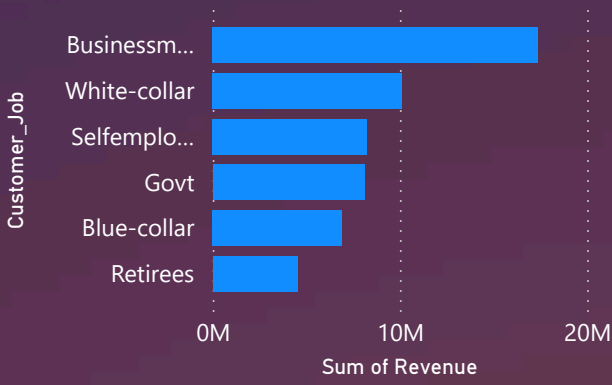
Sum of Revenue and Sum of Total_Trans_Amt by Qtr

Sum of Revenue Sum of Total_Trans_Amt

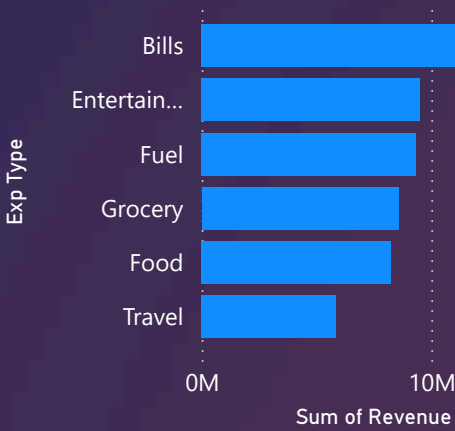


Card_Category	Sum of Revenue	Sum of Total_Trans_Amt	Sum of Interest_Earned
Platinum	1135608	953314	1,61,629.05
Gold	2454072	2024078	3,73,784.16
Silver	5586332	4586746	8,12,081.28
Blue	46139398	36957875	64,95,887.74
Total	55315410	44522013	78,43,382.23

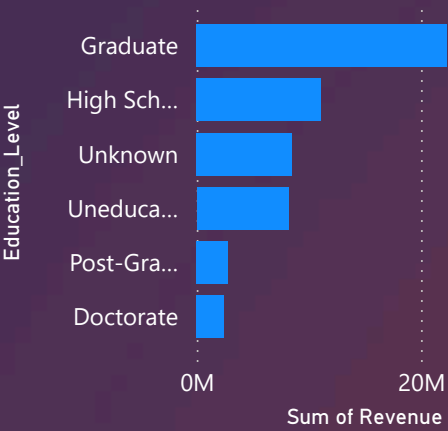
Sum of Revenue by Customer_Job



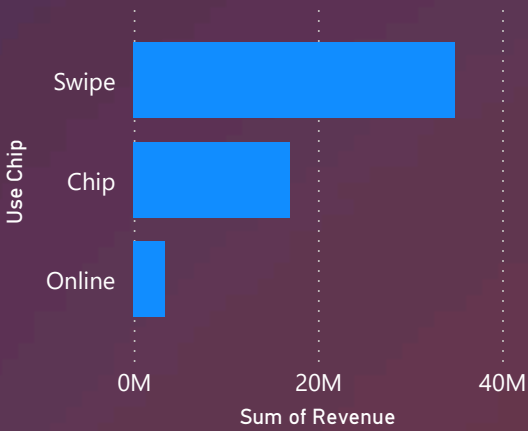
Sum of Revenue by Exp Type



Sum of Revenue by Education_Level



Sum of Revenue by Use Chip



Sum of Revenue by Card_Category



Credit Card Customer Report

Revenue

55M

Trans Amt

45M

Int Earned

7.84M

Total
Transaction

656K

Count of Client_Num by Qtr

Q2

Q3

Q1

Q4

Week_Start_Date

01 January 2023

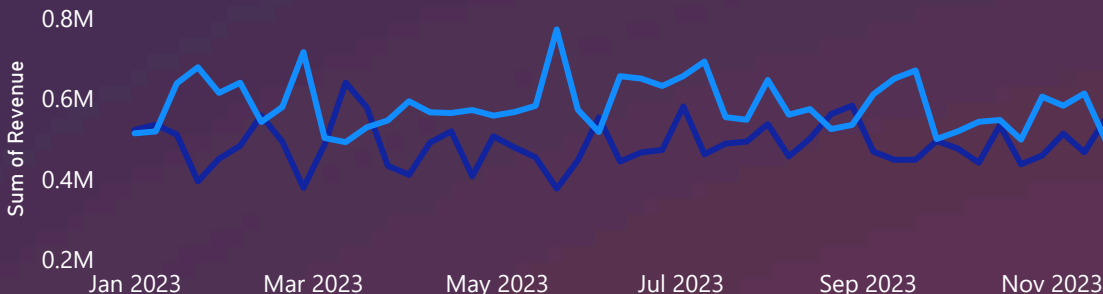
Sum of Revenue by Gender

M

F

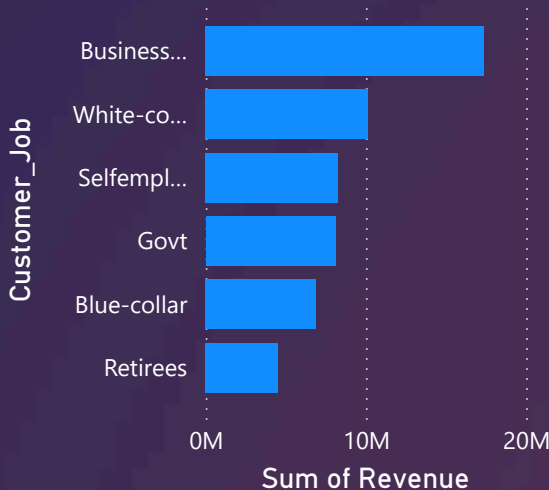
Sum of Revenue by Year, Month, Day and Gender

Gender ● F ● M

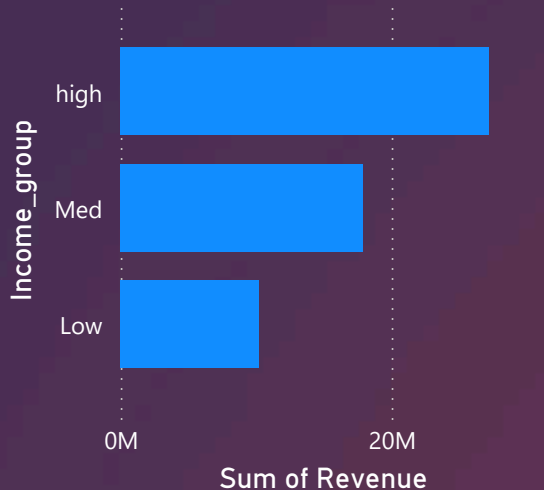


Customer_Job	Sum of Revenue	Sum of Total_Trans_Vol	Sum of Total_Trans_Amt
Blue-collar	6904279	95602	5488838
Businessman	17387832	154200	14285412
Govt	8111701	104785	6507875
Retirees	4535184	64354	3623120
Selfemployed	8261758	124977	6395026
Total	55315410	655651	44522013

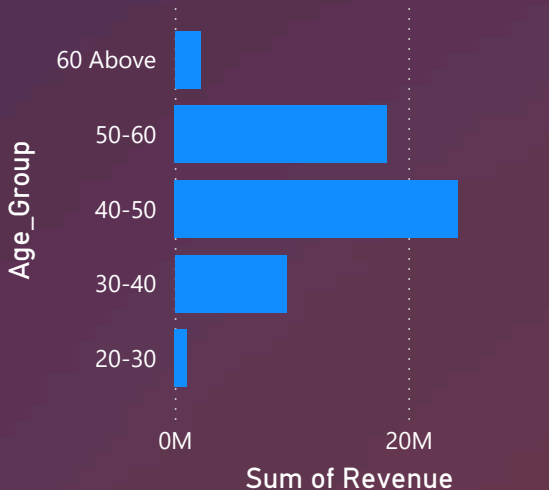
Sum of Revenue by Customer_Job



Sum of Revenue by Income_group



Sum of Revenue by Age_Group



Sum of Revenue by state_cd

