

Credit Card Transaction Report

Revenue

55M

Interest

7.84M

Amount

45M

Transaction Count

656K

Q4

Q3

Q2

Q1

Week_Start_Date

All

Silver

Blue

Gold

Platinum

F

M

Card_Category	Sum of Revenue	Sum of Total_Trans_Amt	Sum of Interest_Earned
---------------	----------------	------------------------	------------------------

Blue	46139398	36957875	64,95,887.74
------	----------	----------	--------------

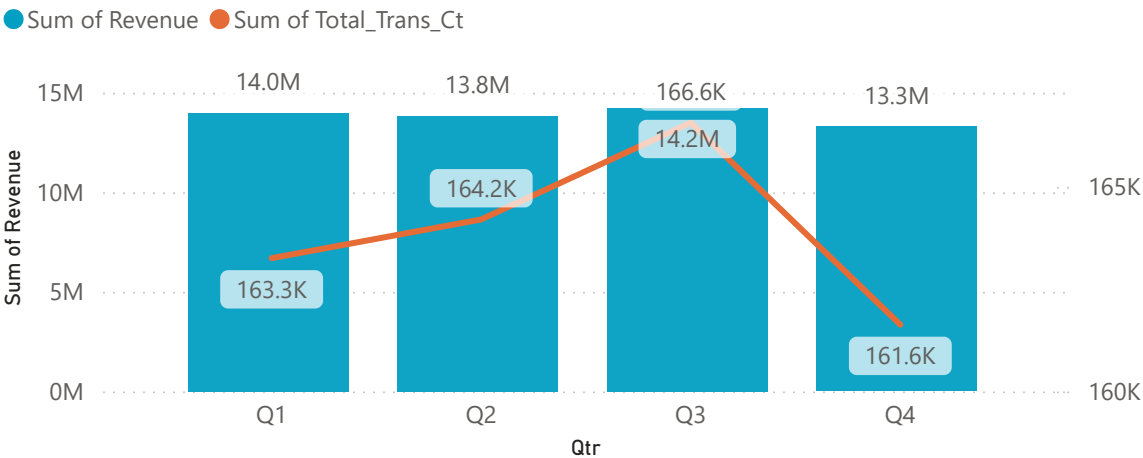
Gold	2454072	2024078	3,73,784.16
------	---------	---------	-------------

Platinum	1135608	953314	1,61,629.05
----------	---------	--------	-------------

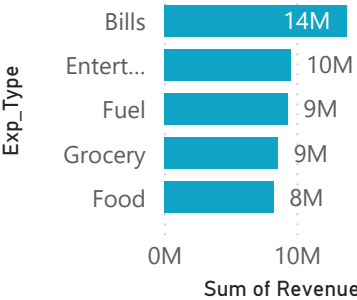
Silver	5586332	4586746	8,12,081.28
--------	---------	---------	-------------

Total	55315410	44522013	78,43,382.23
--------------	-----------------	-----------------	---------------------

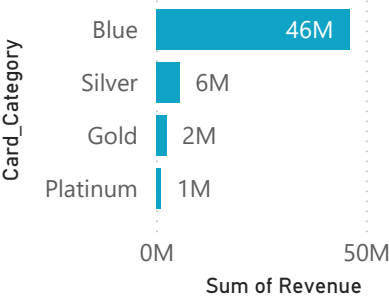
Revenue and Total trans count



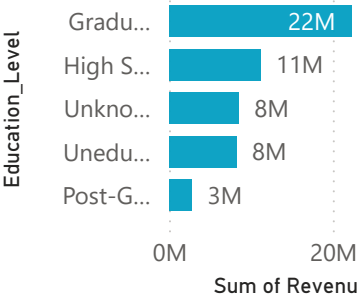
Revenue by Expenditure Type



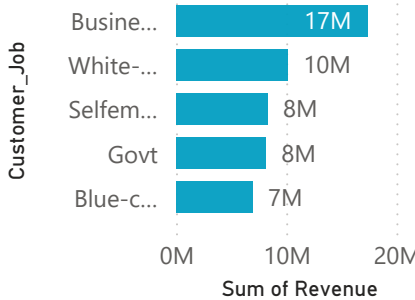
Revenue by CardType



Revenue by Education



Revenue by Customer Jobs



Revenue by Payment Type

