



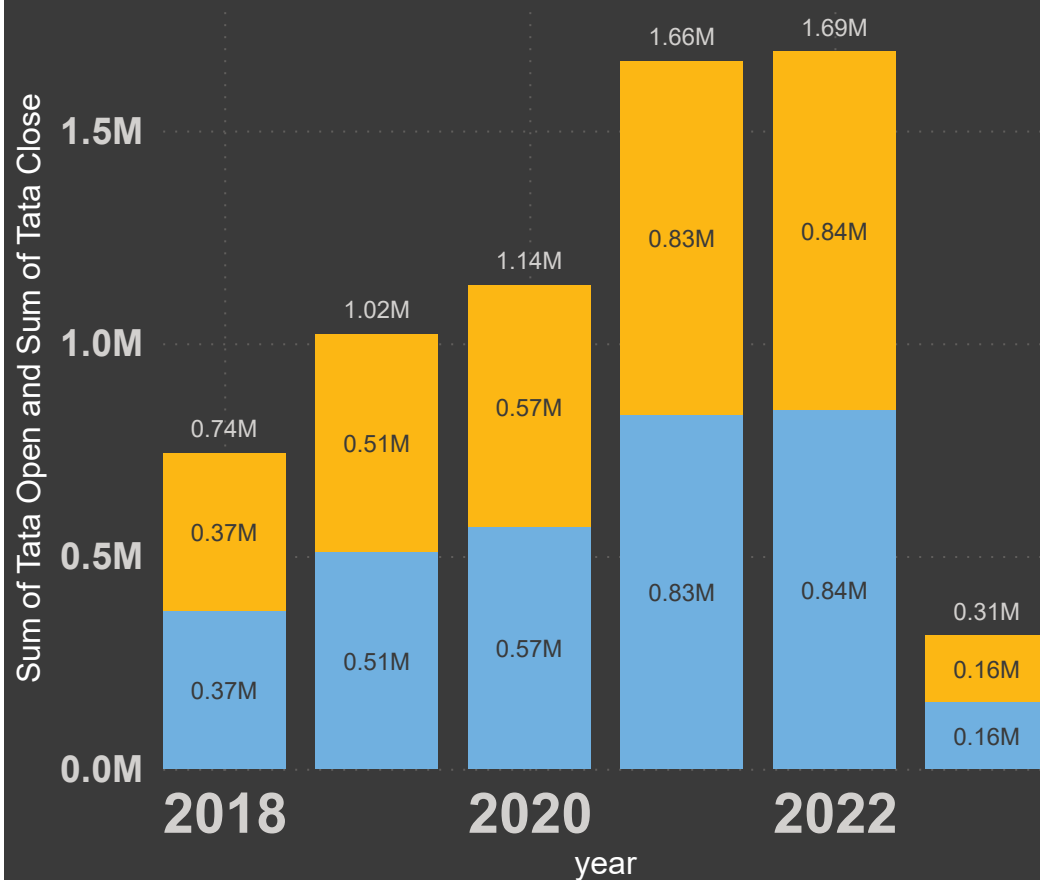
Tata
Opening
3.28M

Tata
Closing
3.2...

Tata low
3.25M
Sum of Tata Low

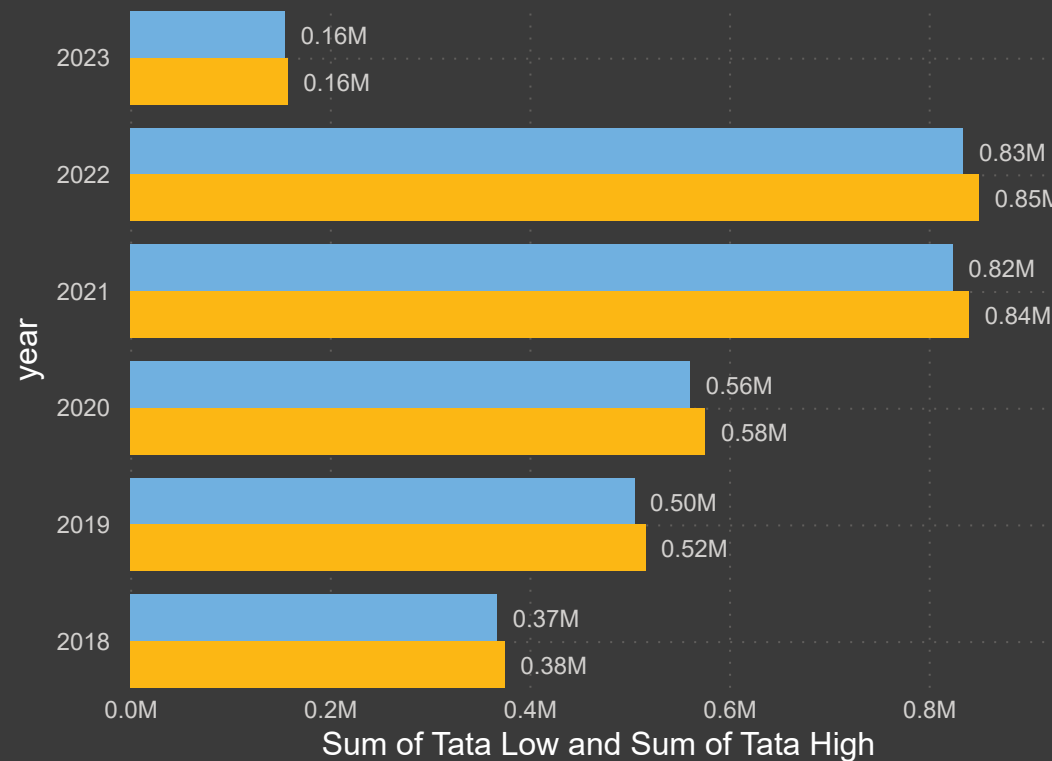
Tata
High
3.32M

● Sum of Tata Open ● Sum of Tata Close



Sum of Tata Low and Sum of Tata High by year

● Sum of Tata Low ● Sum of Tata High



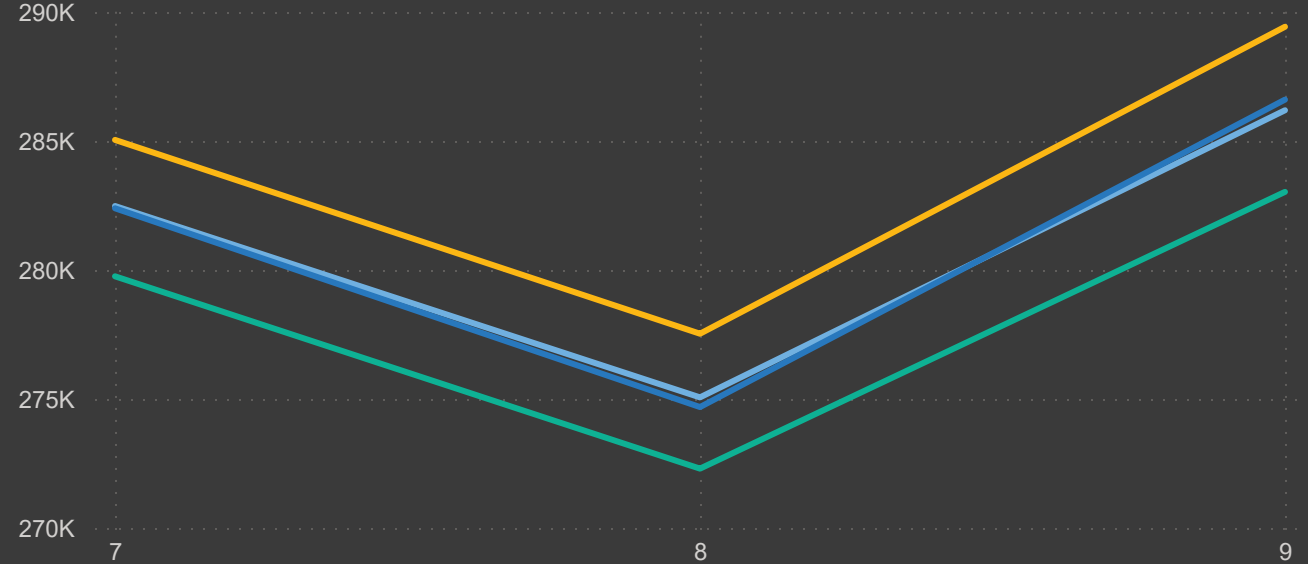
Tcs Stock Day Wise

● Sum of Tata Open ● Sum of Tata Low ● Sum of Tata High ● Sum of Tata Close



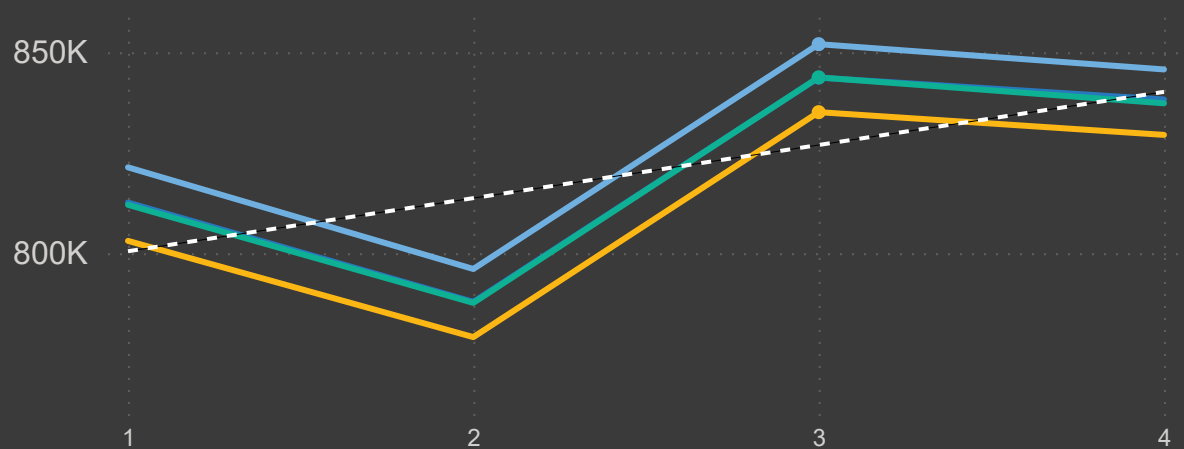
Tcs Stock Month

● Sum of Tata Close ● Sum of Tata High ● Sum of Tata Open ● Sum of Tata Low



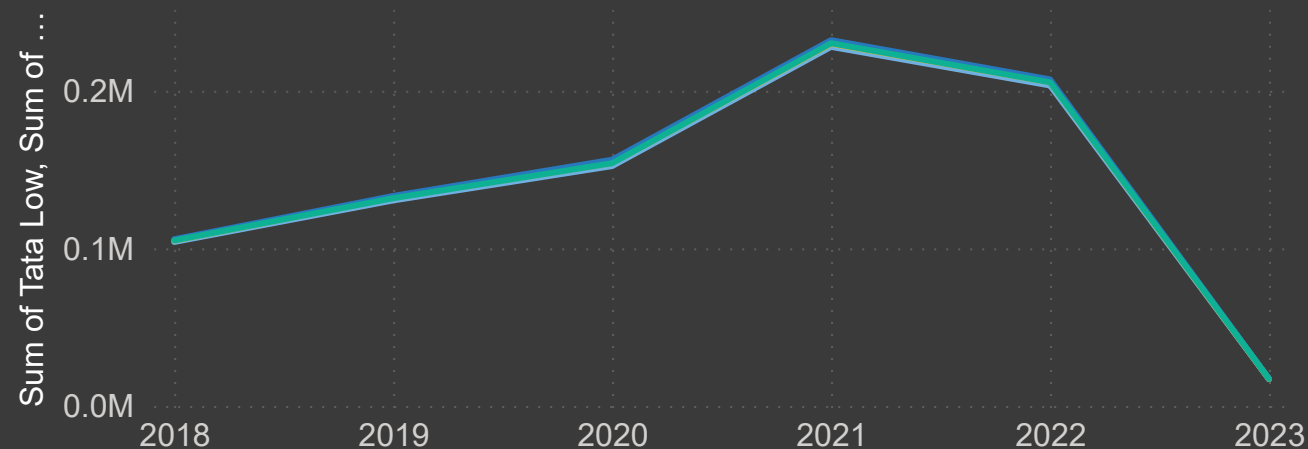
Quarter Wise

● Sum of Tata High ● Sum of Tata Low ● Sum of Tata Open ● Sum of Tata Close



Year Wise

● Sum of Tata Low ● Sum of Tata Open ● Sum of Tata High ● Sum of Tata Close





Year	Quarter	Month	Day	Sum of Tata Open	Sum of Tata Close	Sum of Tata High	Sum of Tata Low
2022	Qtr 1	January	18	4,033.95	3,990.60	4,041.70	3,980.00
2022	Qtr 1	January	17	3,992.70	4,019.15	4,043.00	3,962.30
2022	Qtr 1	January	19	4,012.00	3,914.65	4,012.00	3,910.50
2021	Qtr 3	August	10	3,925.00	3,935.65	3,989.90	3,900.00
2021	Qtr 3	September	16	3,930.00	3,903.30	3,981.75	3,892.10
2021	Qtr 3	September	15	3,882.10	3,954.55	3,980.00	3,866.00
2022	Qtr 4	October	1	3,978.00	3,879.85	3,978.00	3,861.00
2022	Qtr 1	January	14	3,877.85	3,968.15	3,977.00	3,860.05
2022	Qtr 1	January	13	3,918.00	3,897.90	3,923.00	3,857.00
2022	Qtr 4	November	1	3,856.00	3,915.90	3,925.00	3,856.00
2021	Qtr 3	September	24	3,890.00	3,871.30	3,944.40	3,855.00
2021	Qtr 3	September	22	3,862.50	3,862.15	3,896.85	3,852.45
2022	Qtr 4	December	1	3,925.00	3,859.90	3,929.00	3,836.55
2021	Qtr 3	September	23	3,870.00	3,869.25	3,879.00	3,835.00
2021	Qtr 3	September	14	3,849.95	3,885.90	3,896.50	3,825.00
2021	Qtr 3	September	21	3,858.00	3,862.95	3,871.55	3,821.65
2021	Qtr 3	July	10	3,830.00	3,892.90	3,899.00	3,820.05
2022	Qtr 1	March	2	3,851.00	3,824.60	3,882.50	3,816.05
2021	Qtr 2	June	9	3,849.70	3,852.00	3,877.60	3,814.00
2022	Qtr 2	May	1	3,865.00	3,860.95	3,870.00	3,812.40
2022	Qtr 2	April	1	3,831.10	3,884.75	3,889.15	3,811.70
2022	Qtr 1	January	20	3,910.00	3,826.55	3,920.00	3,811.00
2021	Qtr 3	July	9	3,864.00	3,815.90	3,869.95	3,808.25
2021	Qtr 3	September	20	3,809.00	3,823.50	3,871.00	3,807.85
Total				3,282,408.75	3,280,687.32	3,315,146.94	3,246,703.48