

Salary Analysis

689

Total Employees

17.10M

Total Salary

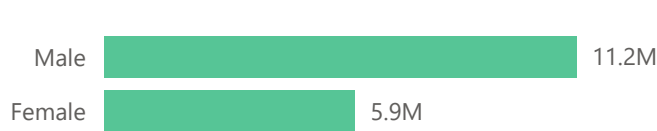
34.83%

Woman Employees

Country

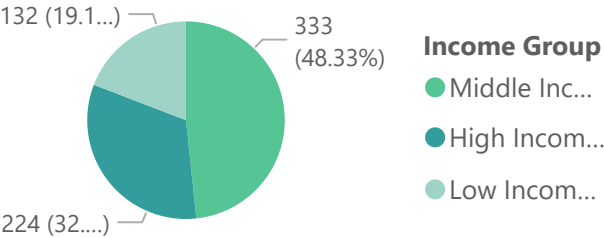
All

Total Salary by Gender

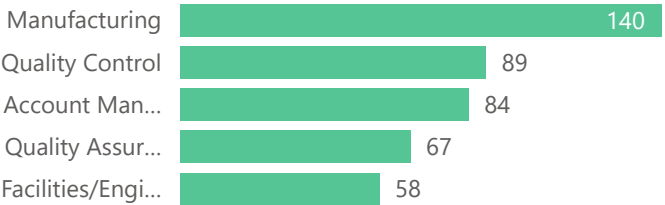


| Gender | Total Salary | Average Salary |
|--------|--------------|----------------|
| Male | 11169756 | 24,876.96 |
| Female | 5930136 | 24,708.90 |
| Total | 17099892 | 24,818.42 |

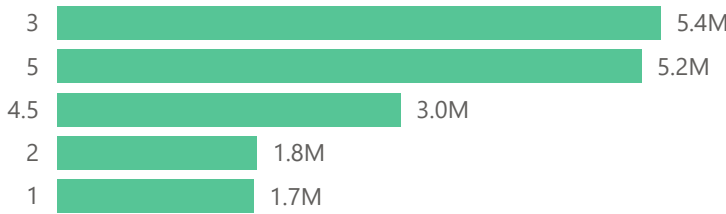
Total Employees by Income Group



Top 5 Department by Employees



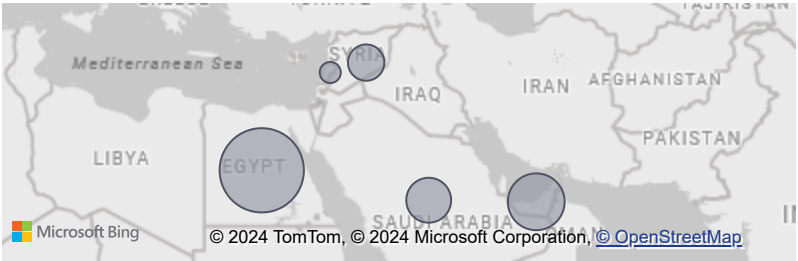
Total Salary by Job Rate



Top 5 Highest Paying Departments



Total Salary by Country



Insights:

- Contribution of salary by Females is less than that of Males, both in terms of Average and Total Salary.
- Middle Income Group has the largest share of the Salary.
- Human Resource Department has the highest Salaries.
- Those who are rated 3 has the highest share of the total salary.
- Manufacturing department has the highest number of Employees.