

# HR ANALYTICS DASHBOARD

Human Resources

Research & Development

Sales

Count Of Employee

19

Attrition

6

Attrition Rate

31.6%

Average Age Of Employees

37

Average Salary Of Employees

6.8K

Average Working Years

4.5

Attrition By Gender

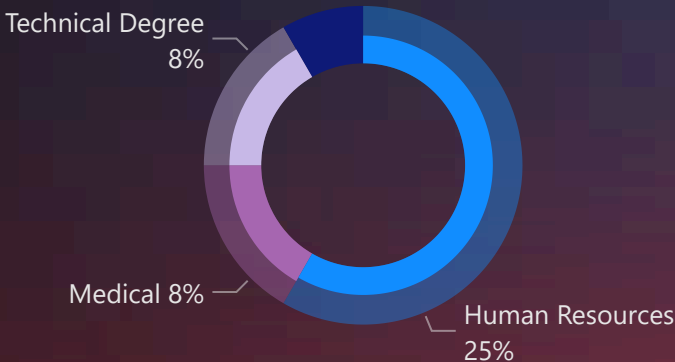
Female

6

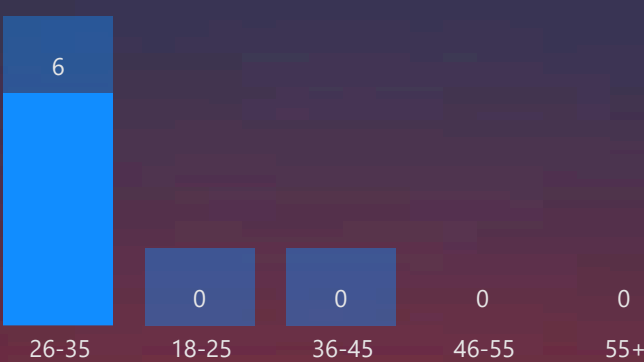
Male

5

Attrition By Education

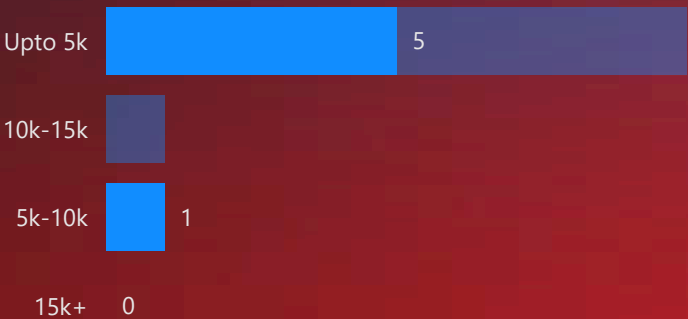


Attrition By Age




JobRole	1	2	3	4	Total
Human Resources	1	2	2	1	6
Manager			0	0	0
Total	1	2	2	1	6

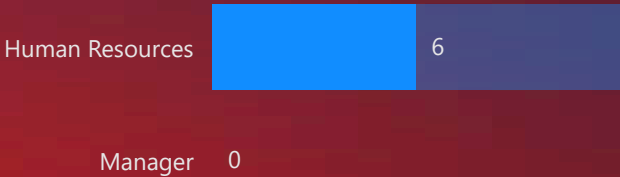
Attrition By Salary Slab



Attrition By Years At Company



Attrition By Job Role



# HR ANALYTICS DASHBOARD

Human Resources

Research & Development

Sales

Count Of Employee

313

Attrition

38

Attrition Rate

12.1%

Average Age Of Employees

36

Average Salary Of Employees

5.6K

Average Working Years

5.0

Attrition By Gender

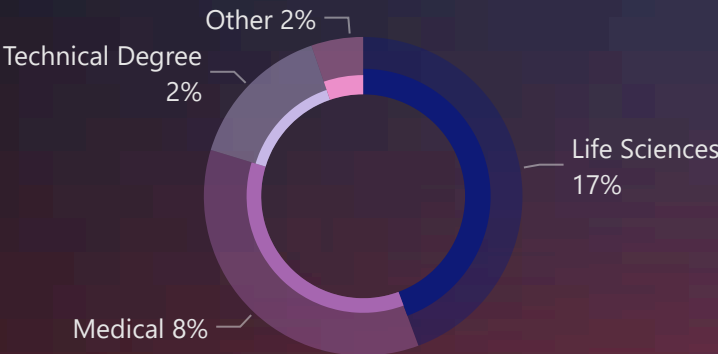
Male

88

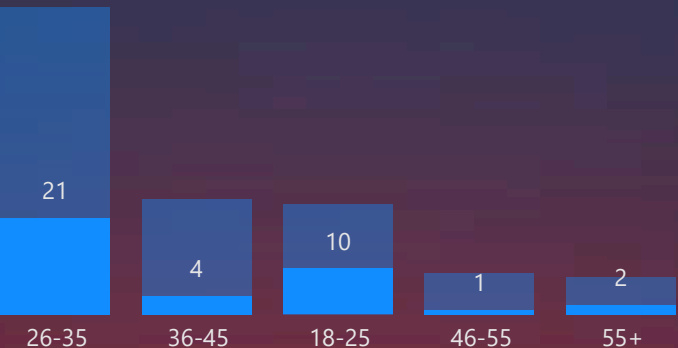
Fe...

38

Attrition By Education

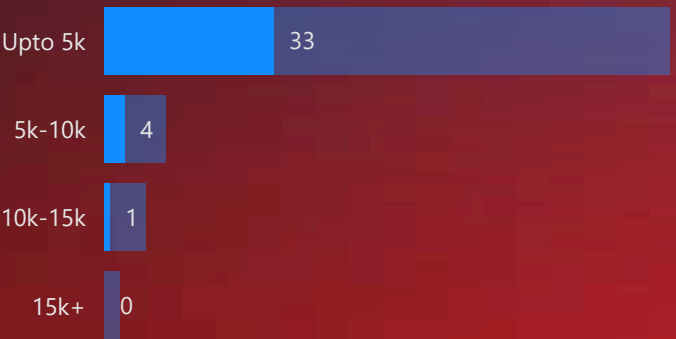


Attrition By Age

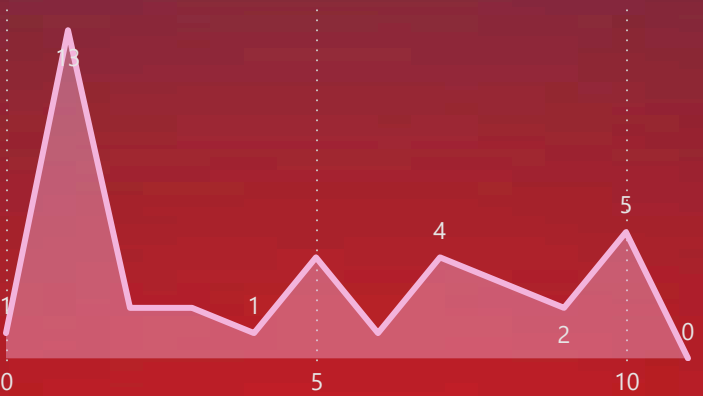


JobRole	1	2	3	4	Total
Healthcare Representative	0	2	0	2	4
Laboratory Technician	7	2	3	3	15
Manager	0	0	0	0	0
Manufacturing Director	1	1	1	0	3
Research Director	0	0	0	0	0
Research Scientist	4	6	5	1	16
Total	12	11	9	6	38

Attrition By Salary Slab



Attrition By Years At Company



Attrition By Job Role



# HR ANALYTICS DASHBOARD

Human Resources

Research & Development

Sales

Count Of Employee

157

Attrition

35

Attrition Rate

22.3%

Average Age Of  
Employees

36

Average Salary Of  
Employees

6.1K

Average Working  
Years

5.1

Attrition By  
Gender

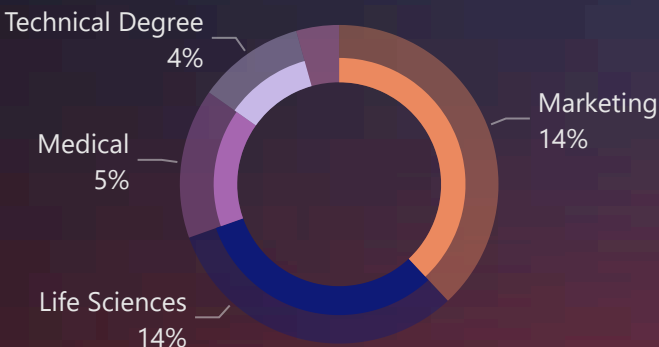
Male

47


Female

35

Attrition By Education



Attrition By Age

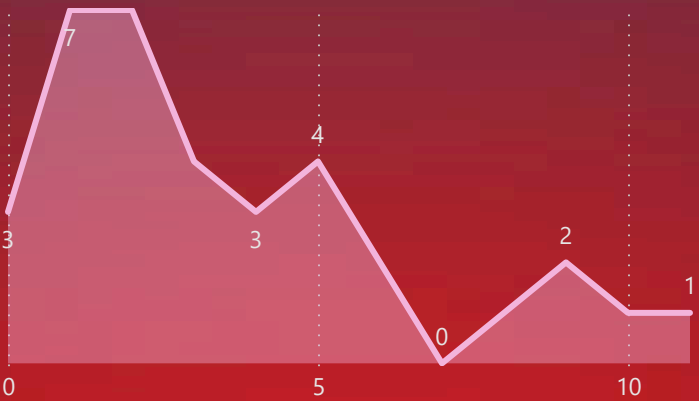


JobRole	1	2	3	4	Total
Manager	0	0	0	0	0
Sales Executive	6	3	7	3	19
Sales Representative	1	6	6	3	16
Total	7	9	13	6	35

Attrition By Salary Slab



Attrition By Years At Company



Attrition By Job Role

