

HR ANALYSIS

Home

Overview

Action

Details

Light



HR

Data Analysis Dashboard



Rufyda Rahma



Follow Me For More Inspiration Dashboards And Insights

REPOST

HR ANALYSIS

Home

Overview

Action

Details

Light



Male

882

Percentage

60%




Female

588

Percentage

40%

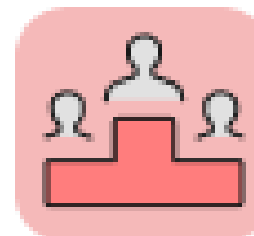


Next
retrenchment

117

Percentage

8.0%




Due for
promotion

72

Percentage

4.90%



Active
workers

1,353

Percentage

92.0%



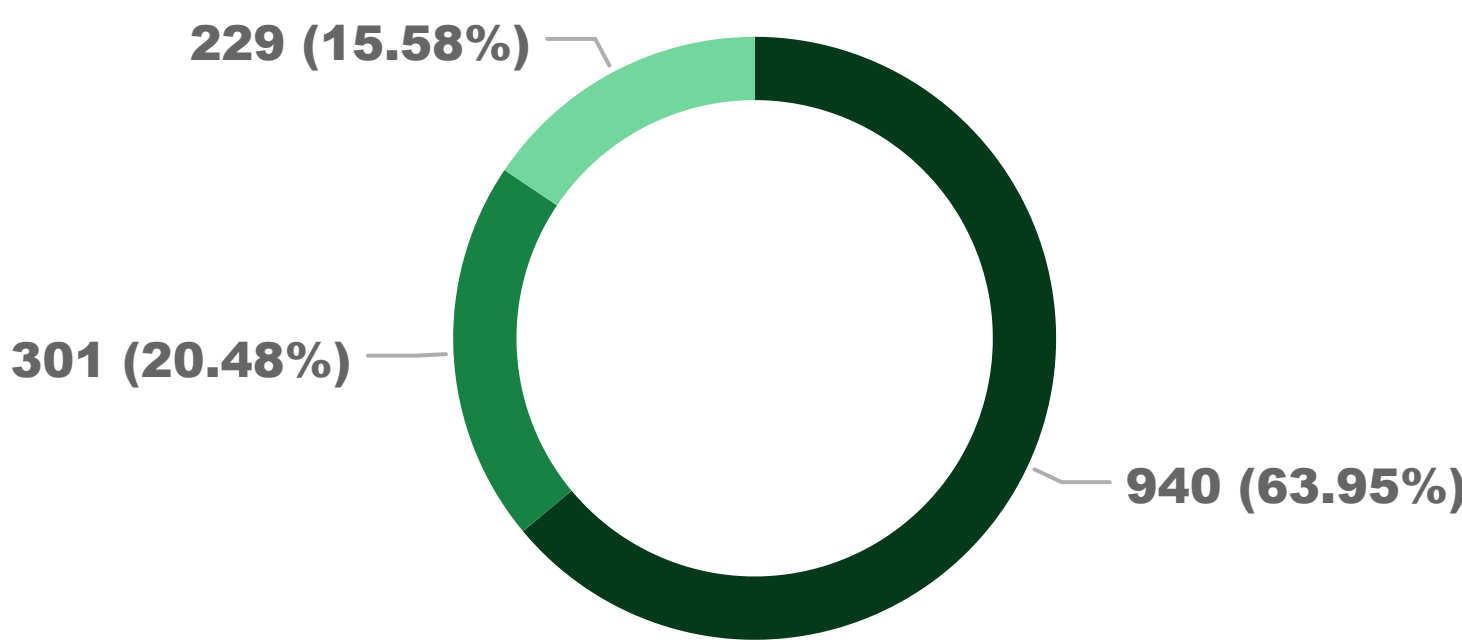
Not Due for
pormotion

1,398

Percentage

95.10%

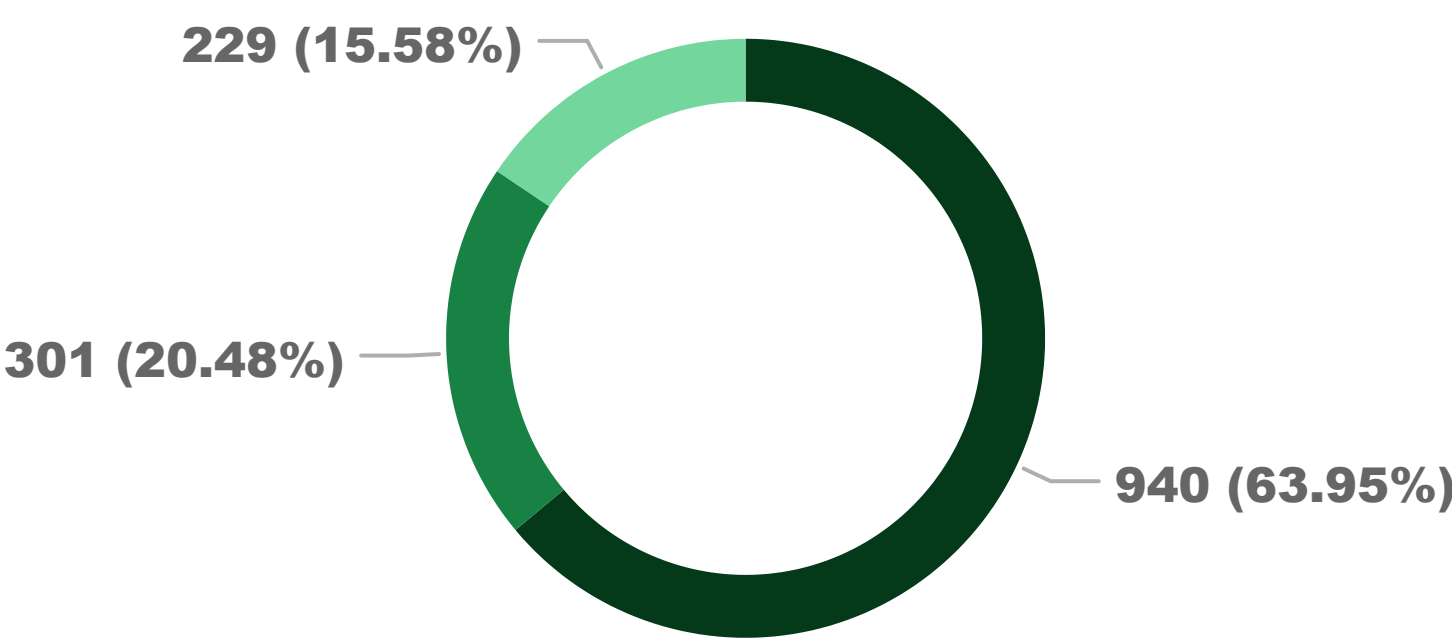
Distance from office



Distance from office

- Very Close
- Close
- Very Far

Distance from office



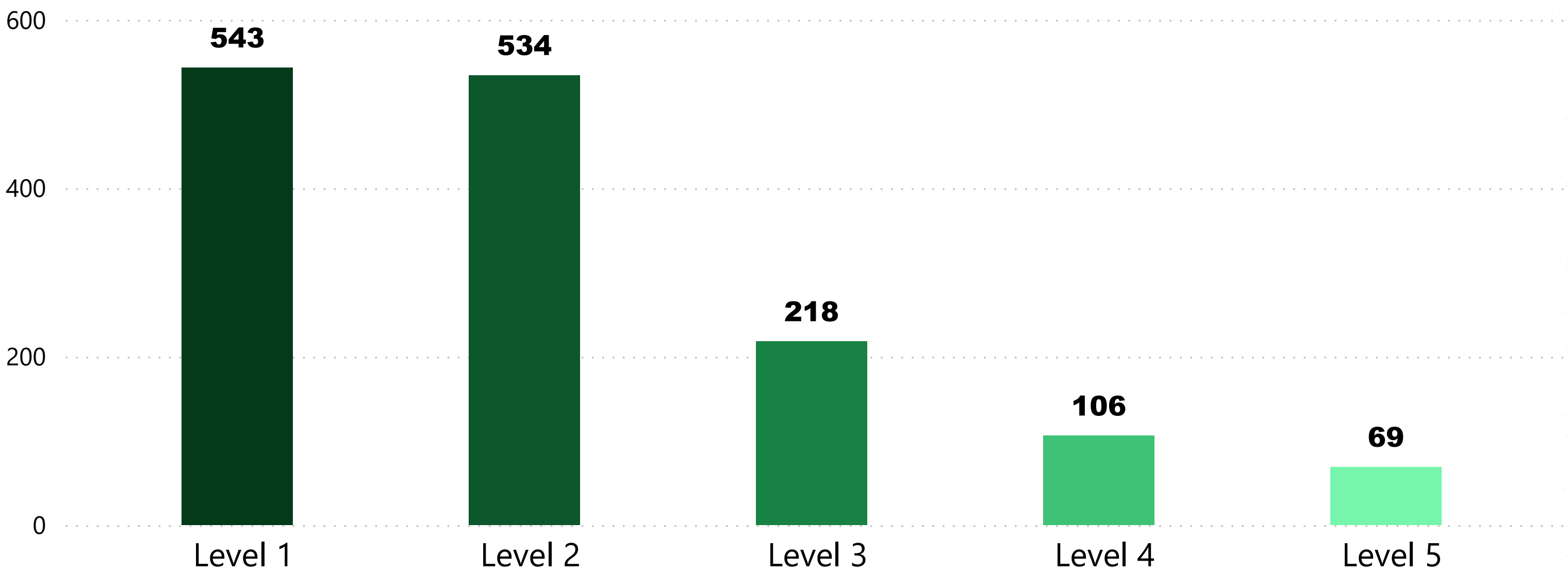
Distance from office

- Very Close
- Close
- Very Far


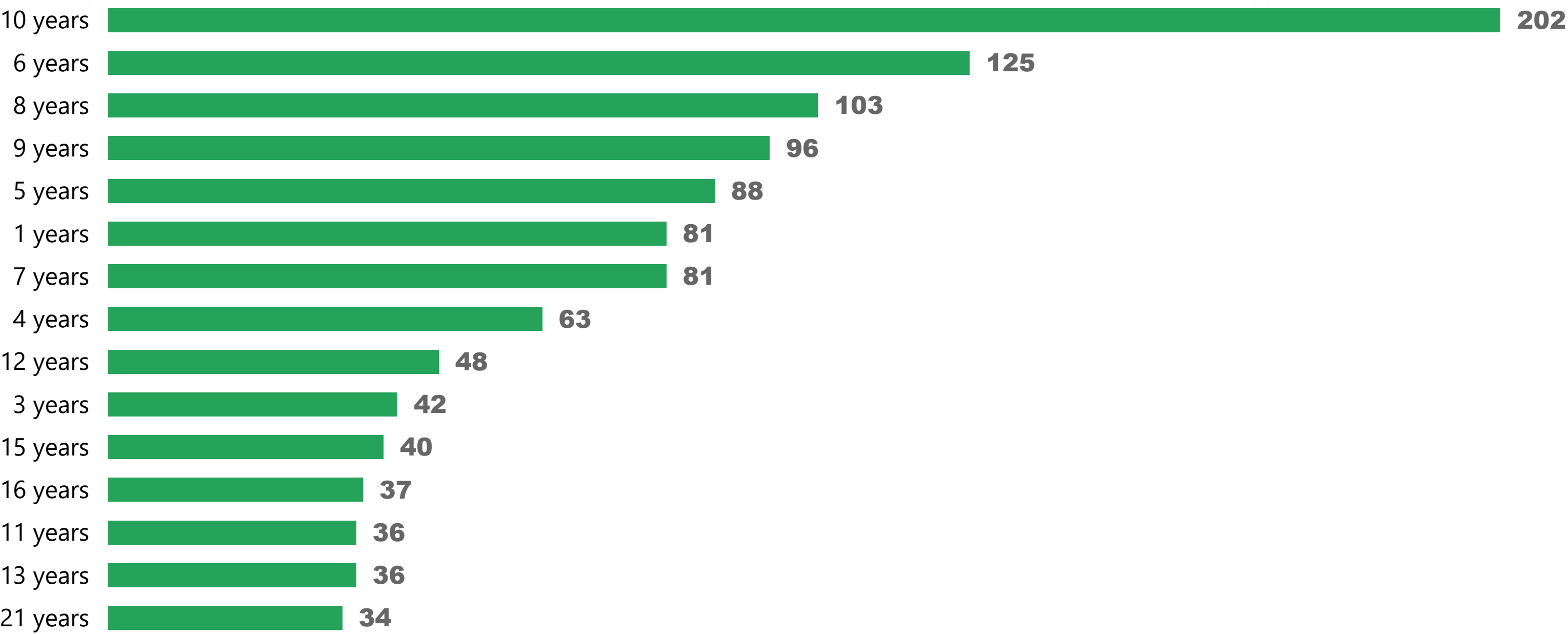
Total Employees

1,470

Job Levels view



Services years



Rufyda Rahma

Me



Follow Me For More Inspiration Dashboards And Insights

REPOST


HR ANALYSIS

Home

Overview

Action

Details



Light

Employee nameDue for retrenchment

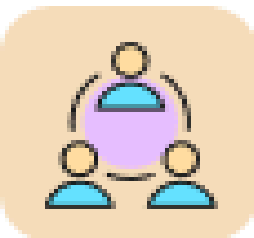
Adalberto W Creek	1
Adelaide L Harrop	1
Alexis Q Grose	1
Allyn O Farrior	1
America V Lobel	1
Amiee Z Chaffins	1
Andrew Detweiler	1
Asa E Kunze	1
August C Navarette	1
Bell N Molinaro	1
Bennie E Manfredi	1
Benny S Brinker	1
Bernie M Kish	1
Brendon E Mone	1
Bridget D Spadaro	1
Buck H Rancourt	1
Cameron A Chamberland	1
Candelaria Q Zajicek	1
Candelaria Zajicek	1
Carlotta T Ryles	1

Total117

Employee nameDue for promotion

Walton S Keim	1
Vernell X Amado	1
Vaughn Garica	1
Valene Z Woodmansee	1
Toya B Rawlins	1
Toney W Bollman	1
Tiny Q Llanos	1
Therese Q Belden	1
Taylor Thill	1
Taneka Q Church	1
Susana H Hooks	1
Stewart Mazurek	1
Stephan Q Ranger	1
Sheryll X Broadbent	1
Scott D Torrey	1
Renaldo K Cheatham	1
Reinaldo G Castellanos	1
Patria D Riedel	1
Nettie T Mccandless	1
Narcisa C Rayburn	1

Total72



Total Employees

1,470



Male

882

Percentage

60%



Female

588


Percentage

40%



Ask a question about your data

Try one of these to get started



Rufyda Rahma



Follow Me For More Inspiration Dashboards And Insights

T

HR ANALYSIS

Home

Overview

Action

Details



Light



Male

882

Percentage

60%



Female

588

Percentage

40%

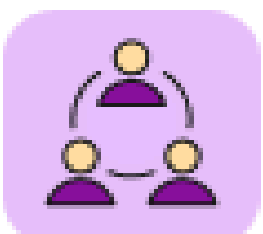


High
Rating

1244

Percentage

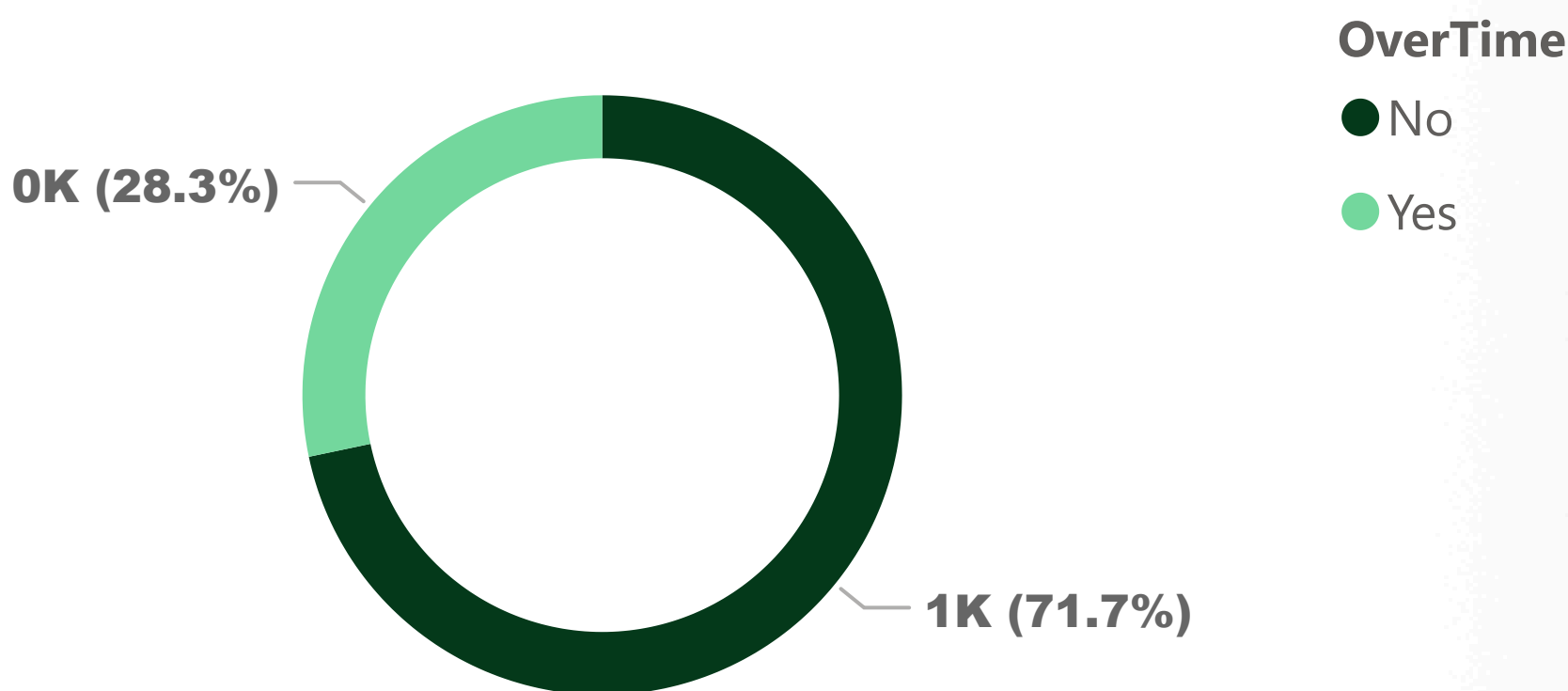
84.6%



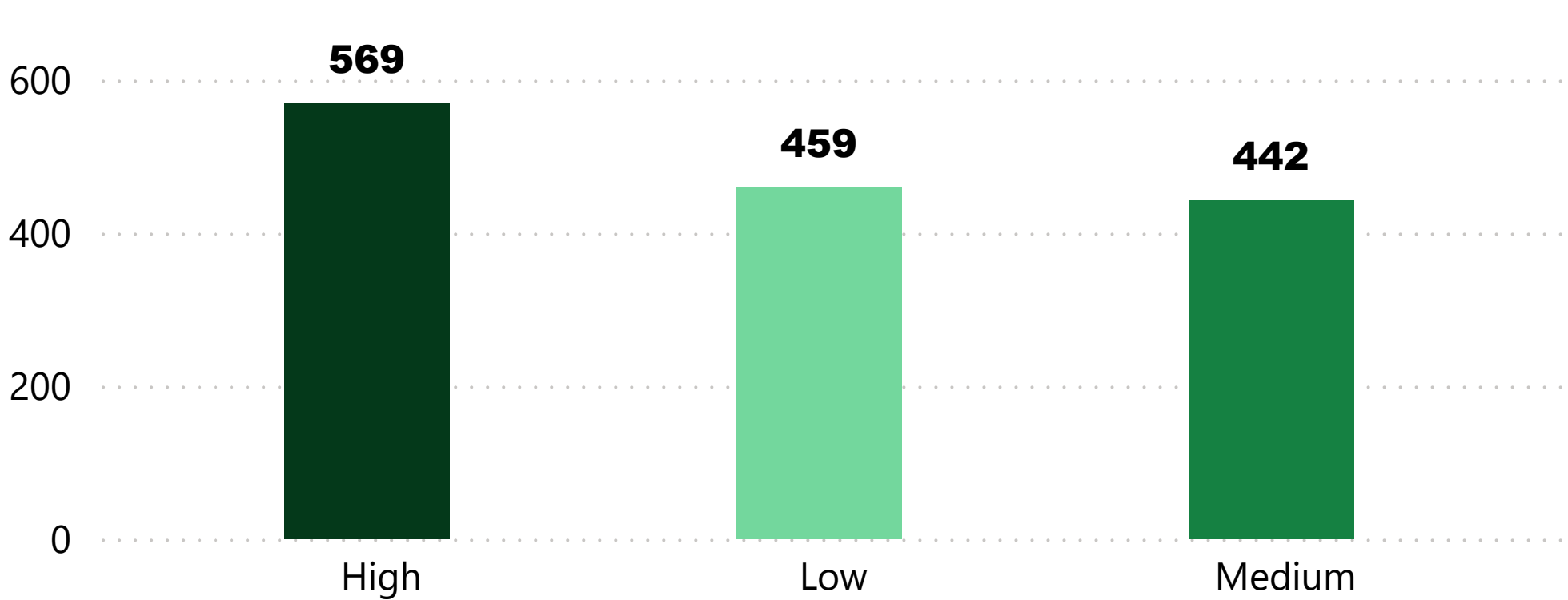
Total
Employees

1,470

Emp by OverTime


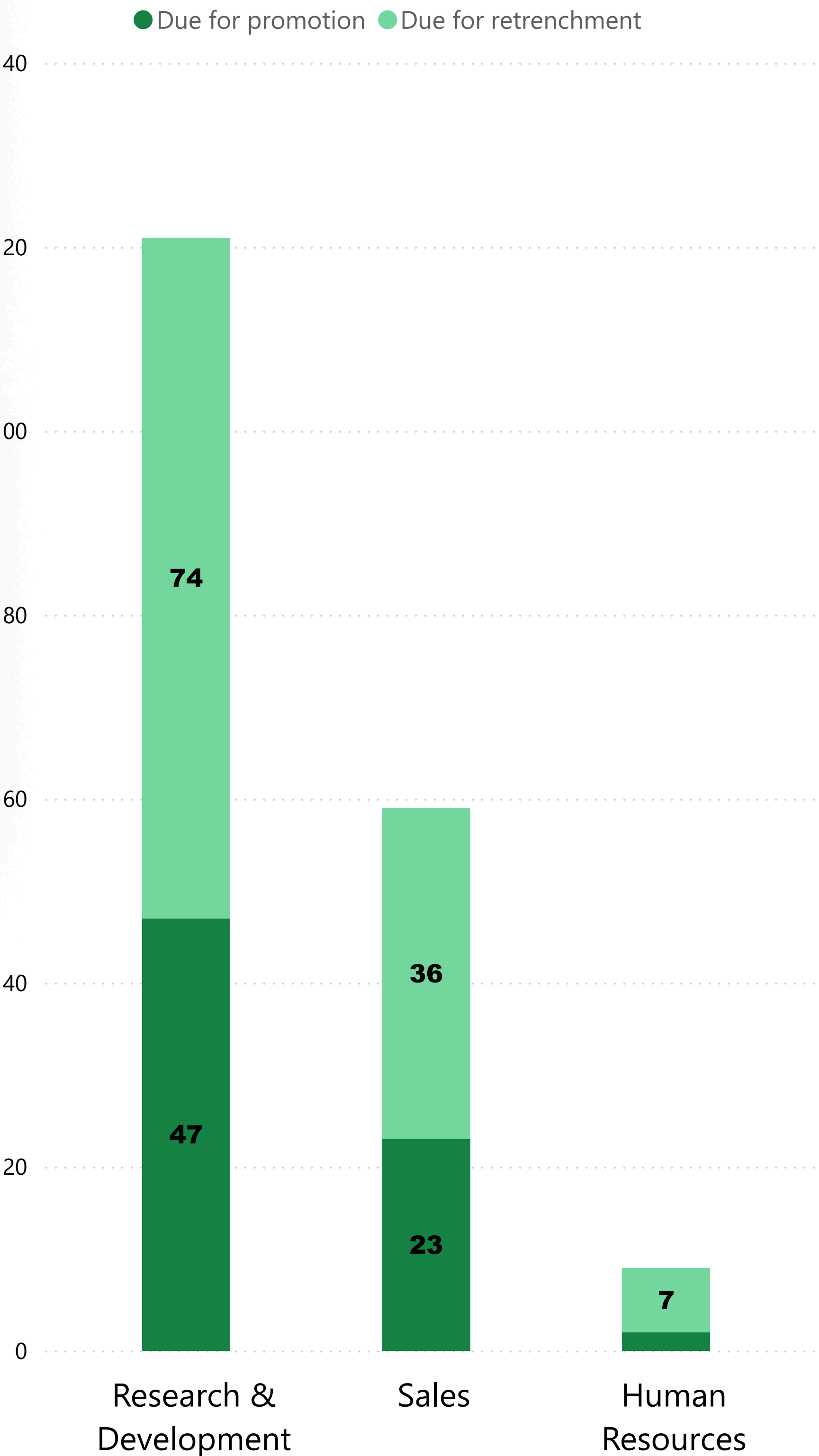


Total Emp by Job satisfaction



JobRole	Total Emp	Due for promotion		Due for retrenchment	
Human Resources	52	0	1		
Sales Representative	83	0	0		
Laboratory Technician	259	3	5		
Research Scientist	292	3	5		
Manufacturing Director	145	4	9		
Research Director	80	8	20		
Total	1,470	72	117		

Due for promotion and Due for retrenchment by Department



Rufyda Rahma



Follow Me For More Inspiration Dashboards And Insights

REPOST

HR ANALYSIS

Home

Overview

Action

Details



Dark

HR ANALYSIS

Male
882

Percentage
60%

Female
588

Percentage
40%

Next
retrenchment
117

Percentage
8.0%

Due for
promotion
72

Percentage
4.90%

Active
workers
1,353

Percentage
92.0%

Distance from office



Distance from office

Very Close
Close
Very Far

HR ANALYSIS

Male
882

Percentage
60%

Female
588

Percentage
40%

Next
retrenchment
117

Percentage
8.0%

Due for
promotion
72

Percentage
4.90%

Active
workers
1,353

Percentage
92.0%

Distance from office



Distance from office

Very Close
Close
Very Far

Job Levels view



HR

Data Analysis Dashboard



Rufyda Rahma



Follow Me For More Inspiration Dashboards And Insights

REPOST

HR ANALYSIS

Home

Overview

Action

Details

🌙 Dark



Male

882

Percentage

60%



Female

588

Percentage

40%




Next
retrenchment

117

Percentage

8.0%



Due for
promotion

72

Percentage

4.90%



Active
workers

1,353

Percentage

92.0%



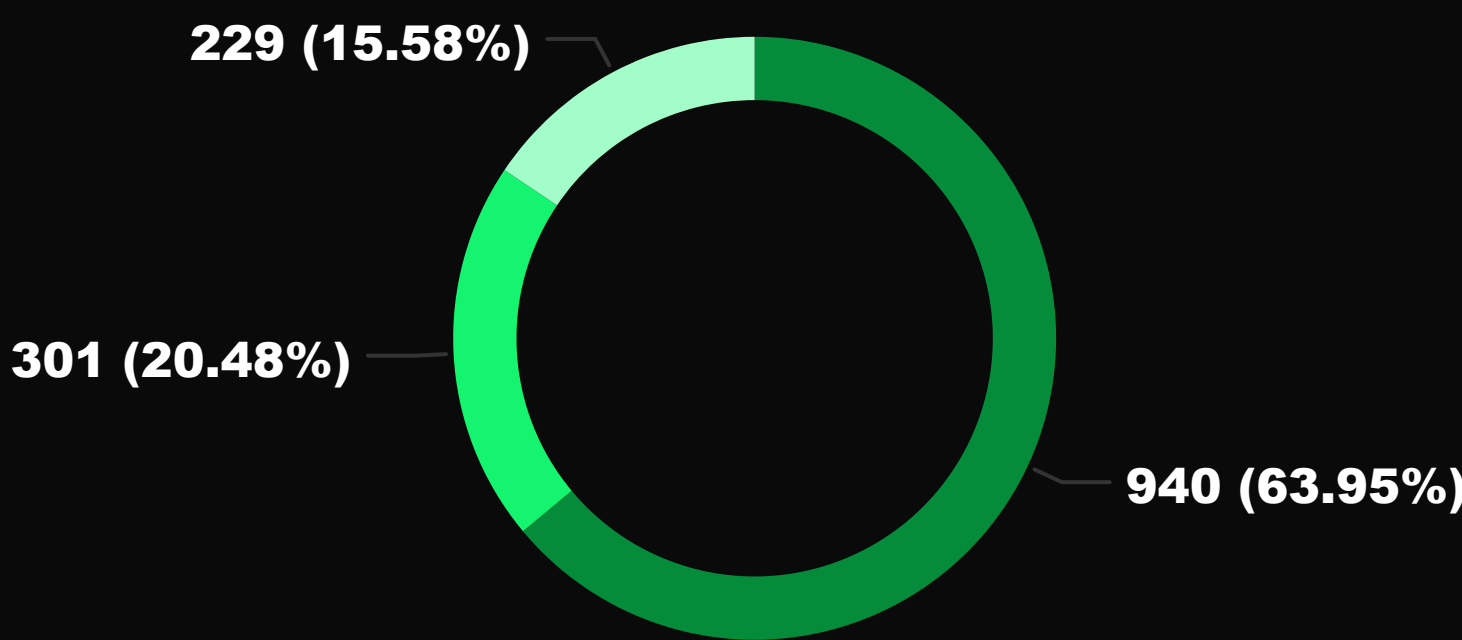
Not Due for
pormotion

1,398

Percentage

95.10%

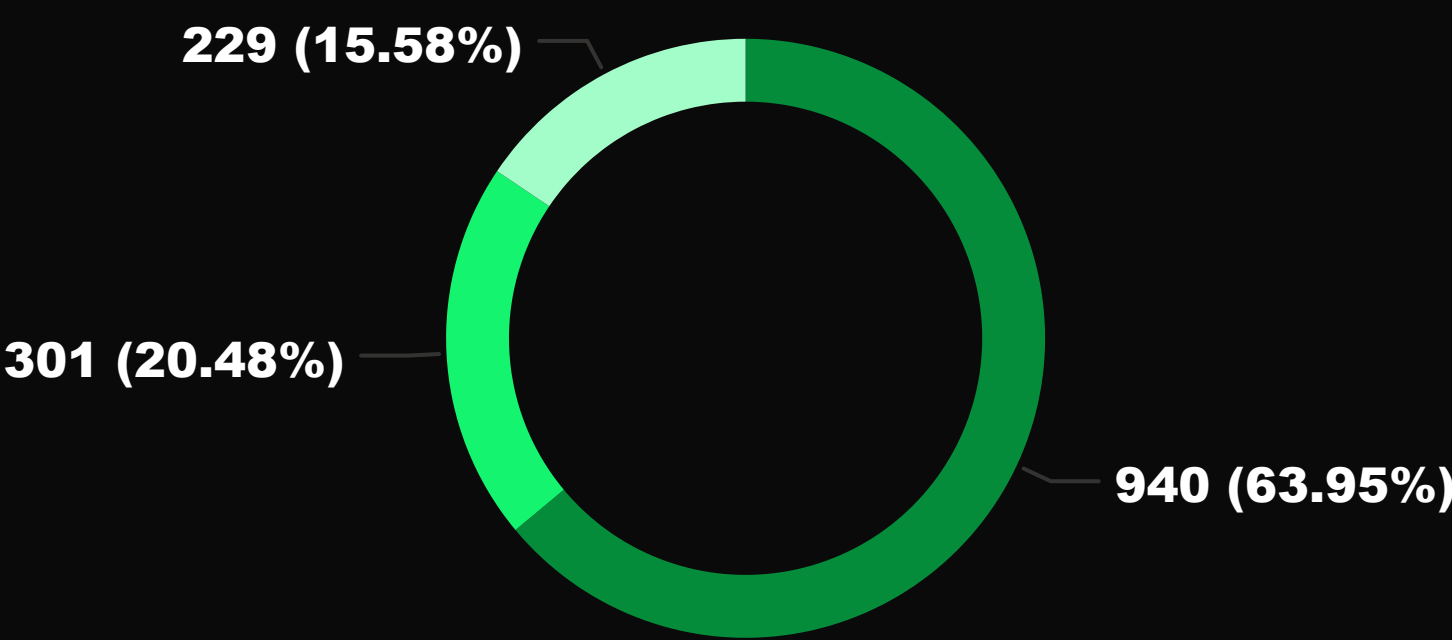
Distance from office



Distance from office

- Very Close
- Close
- Very Far

Distance from office



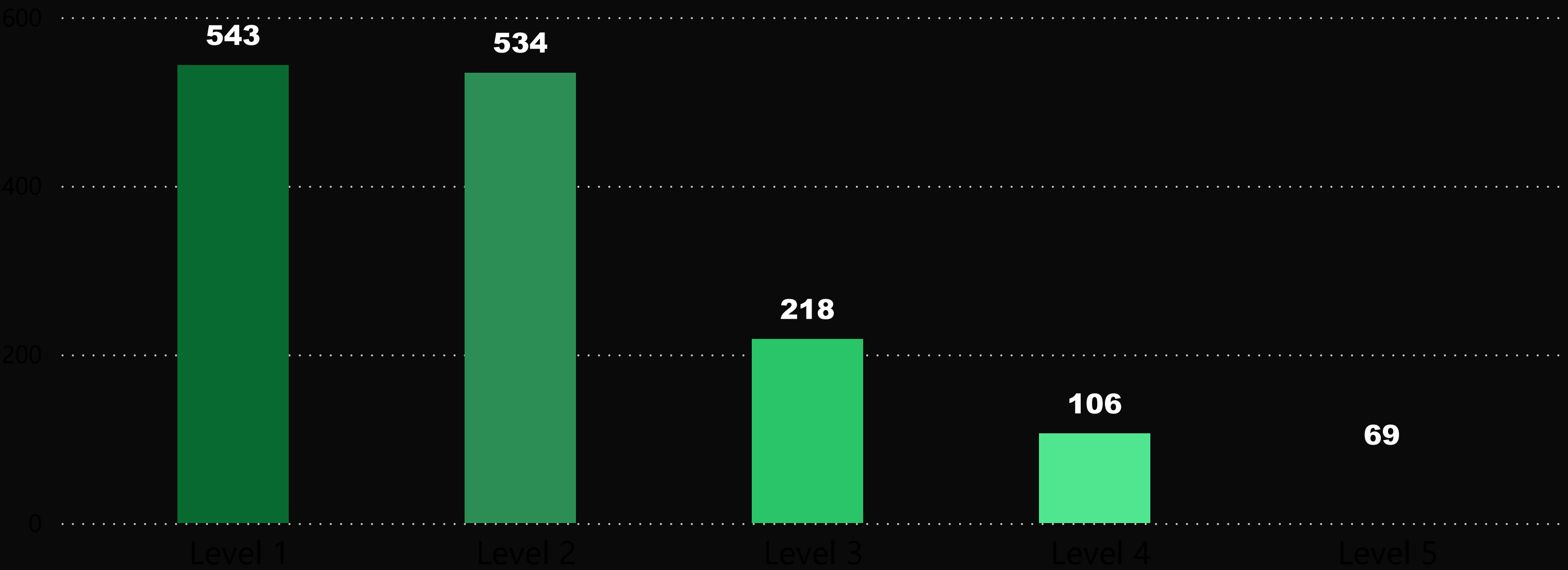
Distance from office

- Very Close
- Close
- Very Far


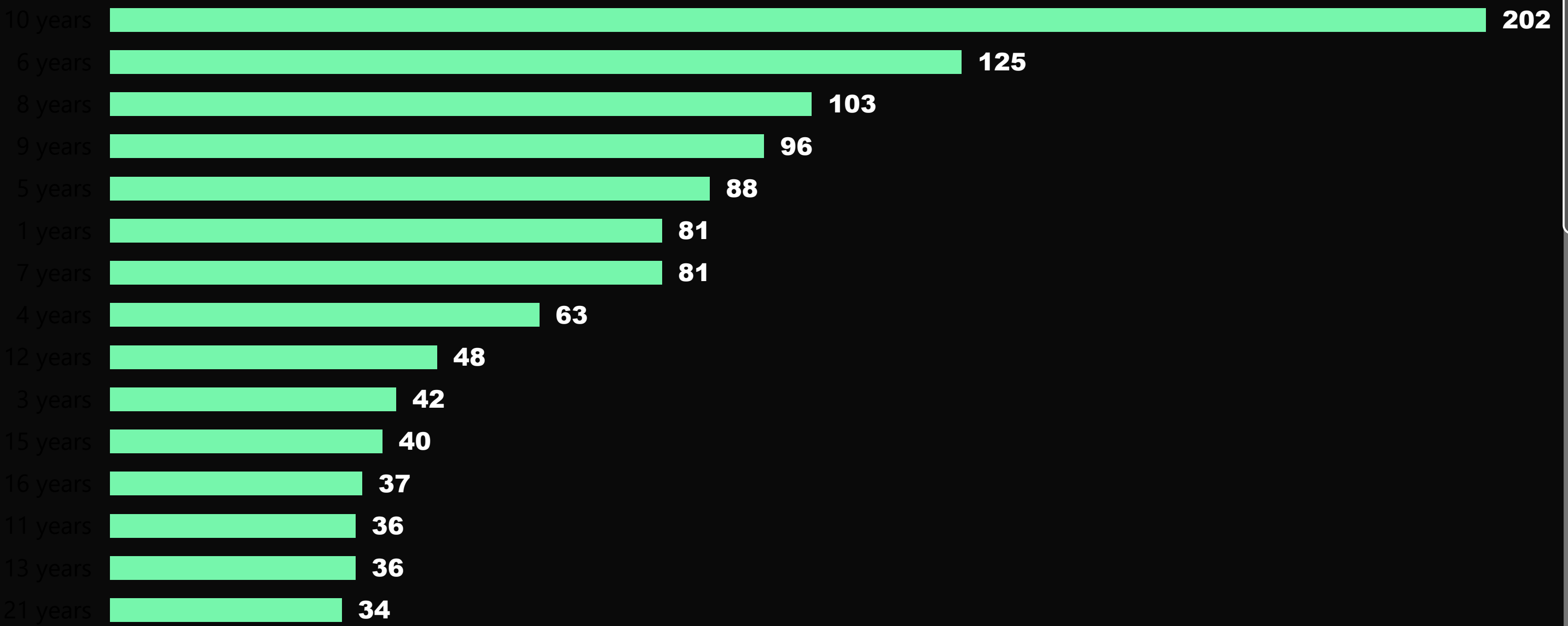
Total Employees

1,470

Job Levels view



Services years



Rufyda Rahma



Follow Me For More Inspiration Dashboards And Insights

REPOST


HR ANALYSIS

Home

Overview

Action

Details

 Dark

Employee name	Due for retrenchment
Wm S Goldschmidt	1
Windy A Dudek	1
Willia Vath	1
Walton S Keim	1
Violet L Ertel	1
Vikki N Lezama	1
Vernell X Amado	1
Vaughn Garica	1
Valene Z Woodmansee	1
Toya B Rawlins	1
Toney W Bollman	1
Toney O Gentle	1
Tiny Q Llanos	1
Therese Q Belden	1
Taylor Thill	1
Taneka Q Church	1
Tamera Balser	1
Susana H Hooks	1
Stewart Mazurek	1
Stephan Q Ranger	1
Total	117

Employee name	Due for promotion
Walton S Keim	1
Vernell X Amado	1
Vaughn Garica	1
Valene Z Woodmansee	1
Toya B Rawlins	1
Toney W Bollman	1
Tiny Q Llanos	1
Therese Q Belden	1
Taylor Thill	1
Taneka Q Church	1
Susana H Hooks	1
Stewart Mazurek	1
Stephan Q Ranger	1
Sheryll X Broadbent	1
Scott D Torrey	1
Renaldo K Cheatham	1
Reinaldo G Castellanos	1
Patria D Riedel	1
Nettie T Mccandless	1
Narcisa C Rayburn	1
Total	72



Total Employees

1,470



Male

882

Percentage

60%




Female

588

Percentage

40%



Rufyda Rahma



Follow Me For More Inspiration Dashboards And Insights

REPOST

HR ANALYSIS

Home

Overview

Action

Details

Dark



Male

882

Percentage

60%



Female

588

Percentage

40%




High Rating

1244

Percentage

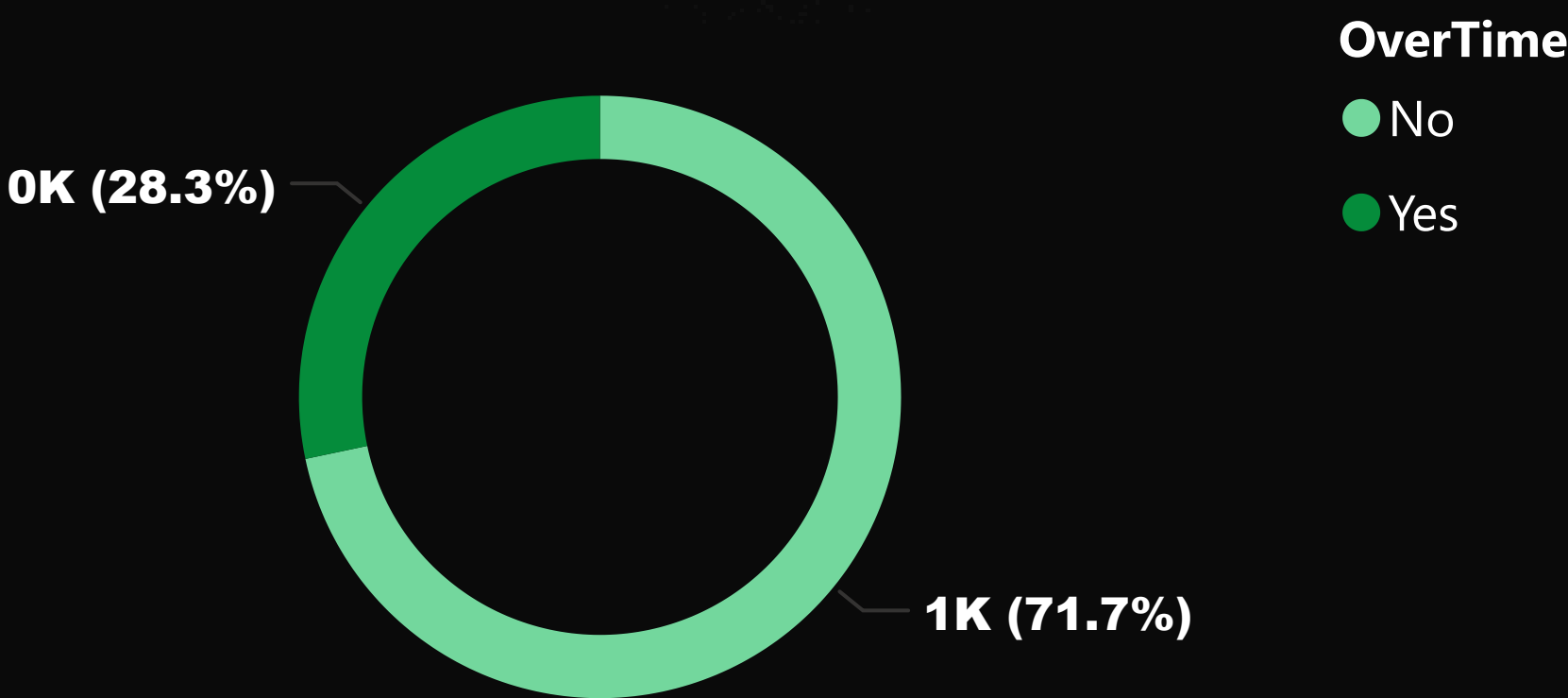
84.6%



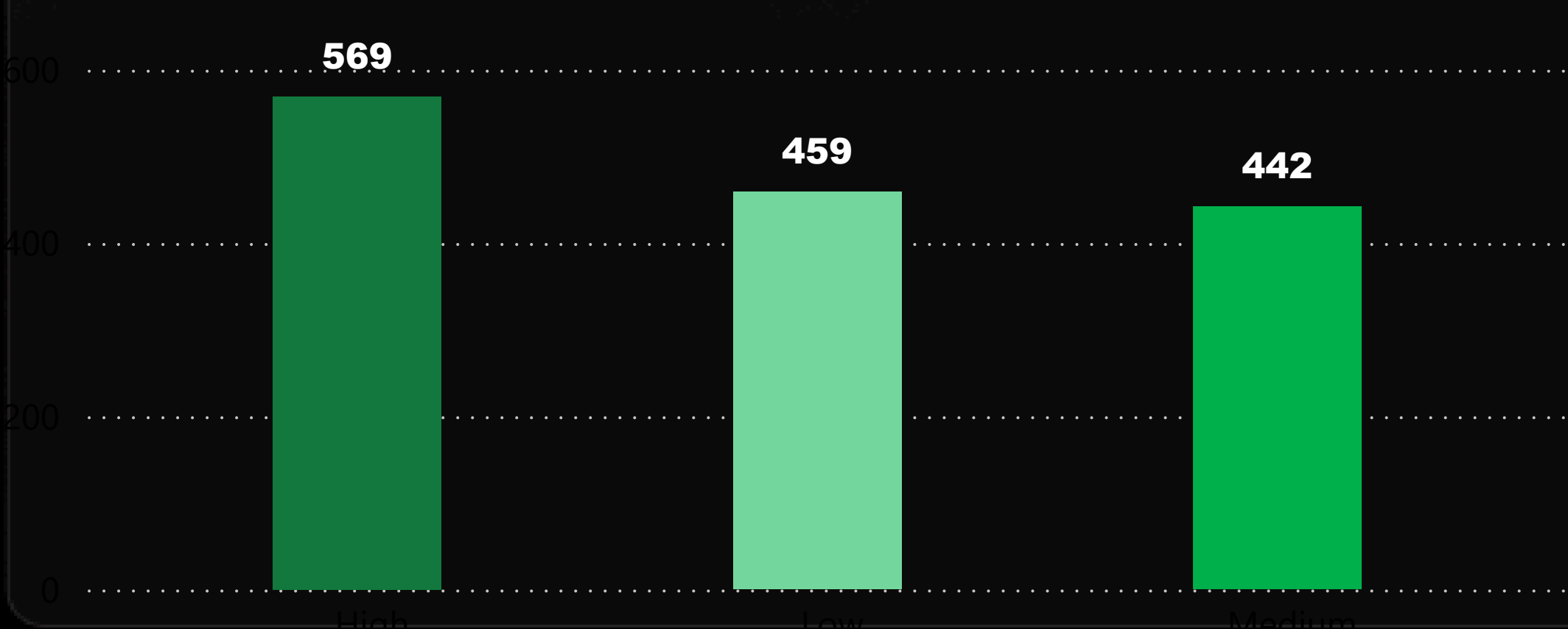
Total Employees

1,470

Emp by OverTime




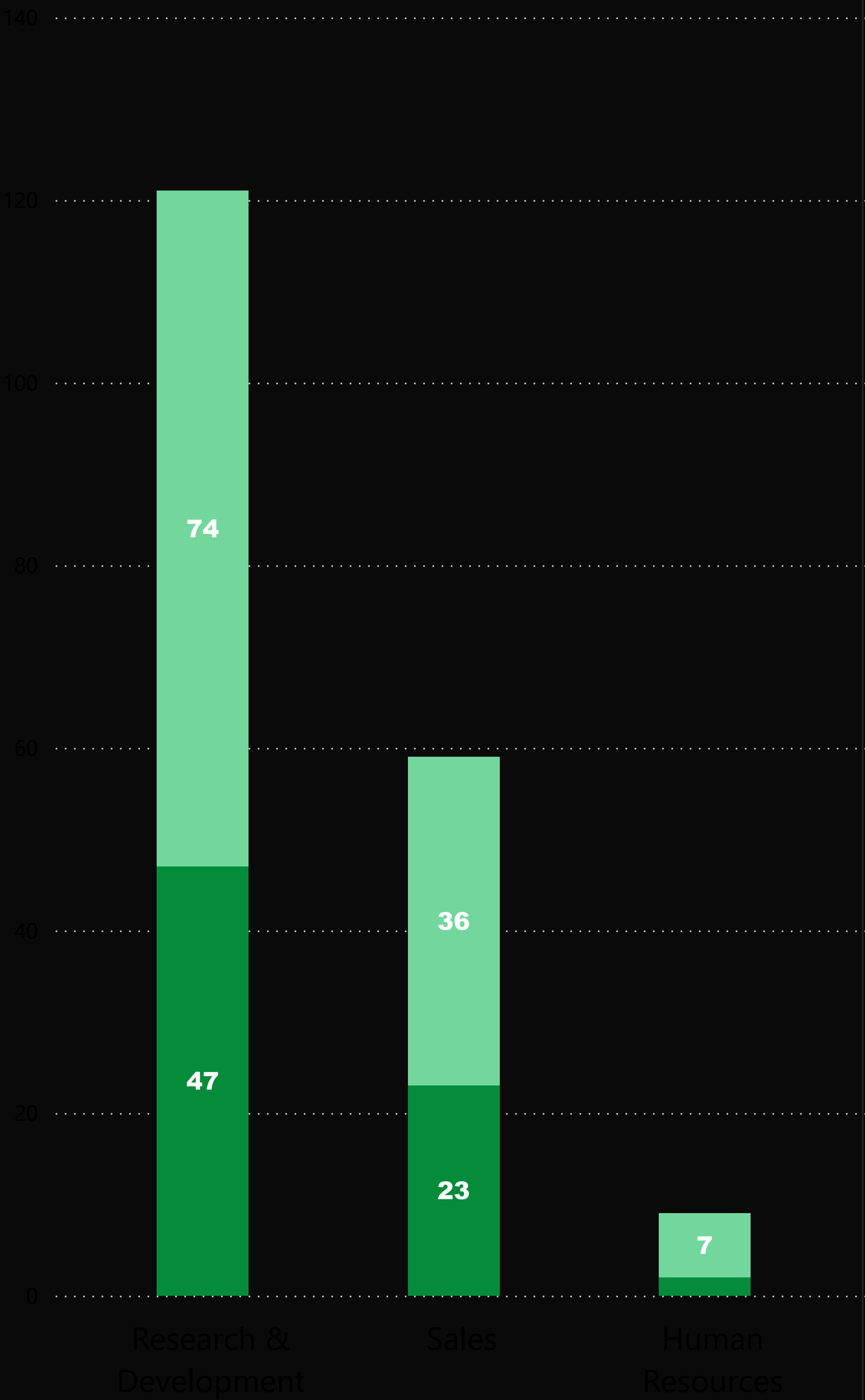
Total Emp by Job satisfaction



JobRole	Total Emp	Due for promotion	Due for retrenchment
Human Resources	52	0	1
Laboratory Technician	259	3	5
Research Scientist	292	3	5
Manufacturing Director	145	4	9
Healthcare Representative	131	16	13
Research Director	80	8	20
Total	1,470	72	117

Due for promotion and Due for retrenchment by Department

Due for promotion Due for retrenchment



Rufyda Rahma



Follow Me For More Inspiration Dashboards And Insights

REPOST