

Navigation

Employees

Finance

Filters

Values

All filters applied
are displayed
here.

Clear all slicers

Salary Category

All

Business Unit

All

Country

All

City

All

Hired Employees

1000

Separated Employees

85

Net Employees

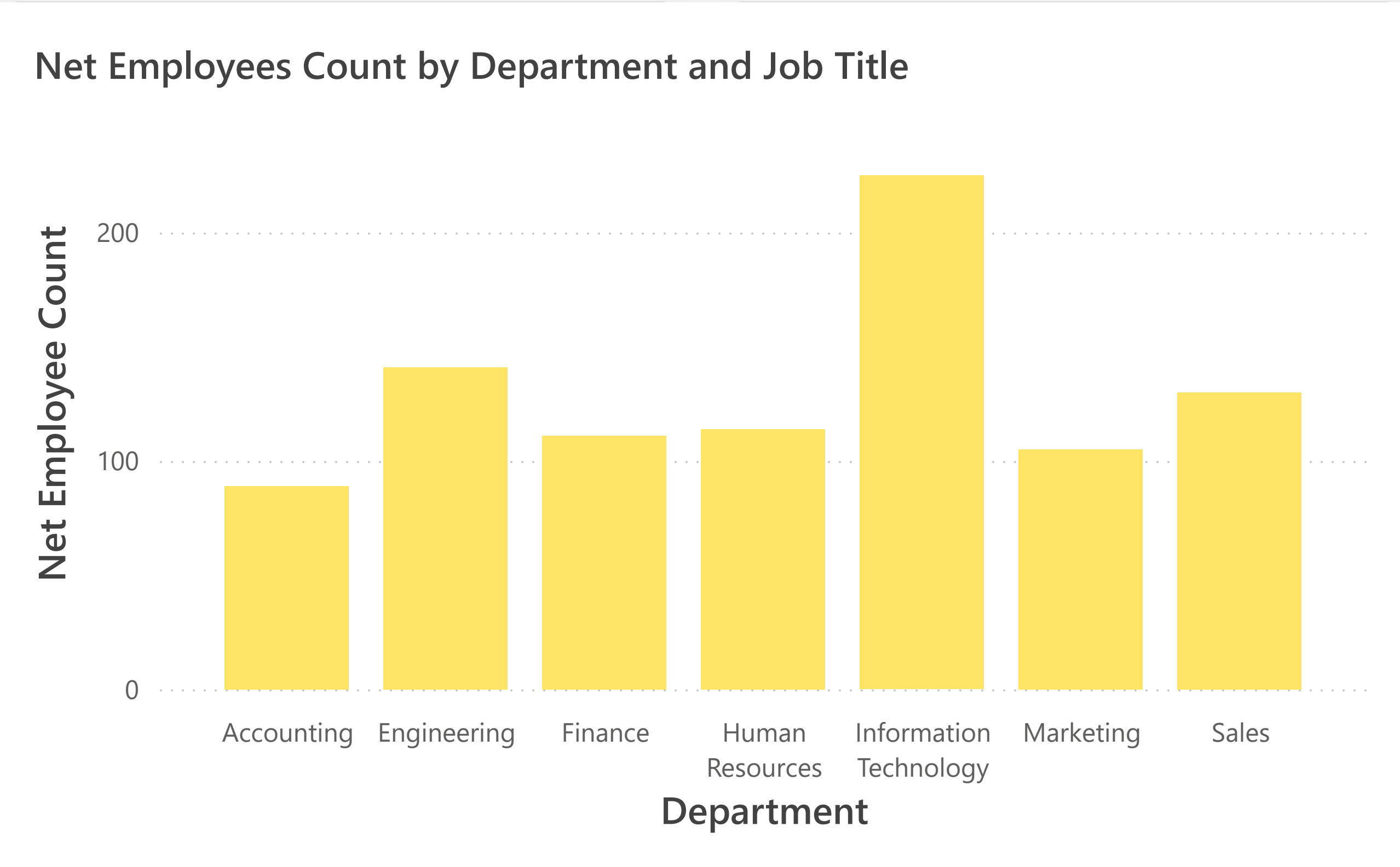
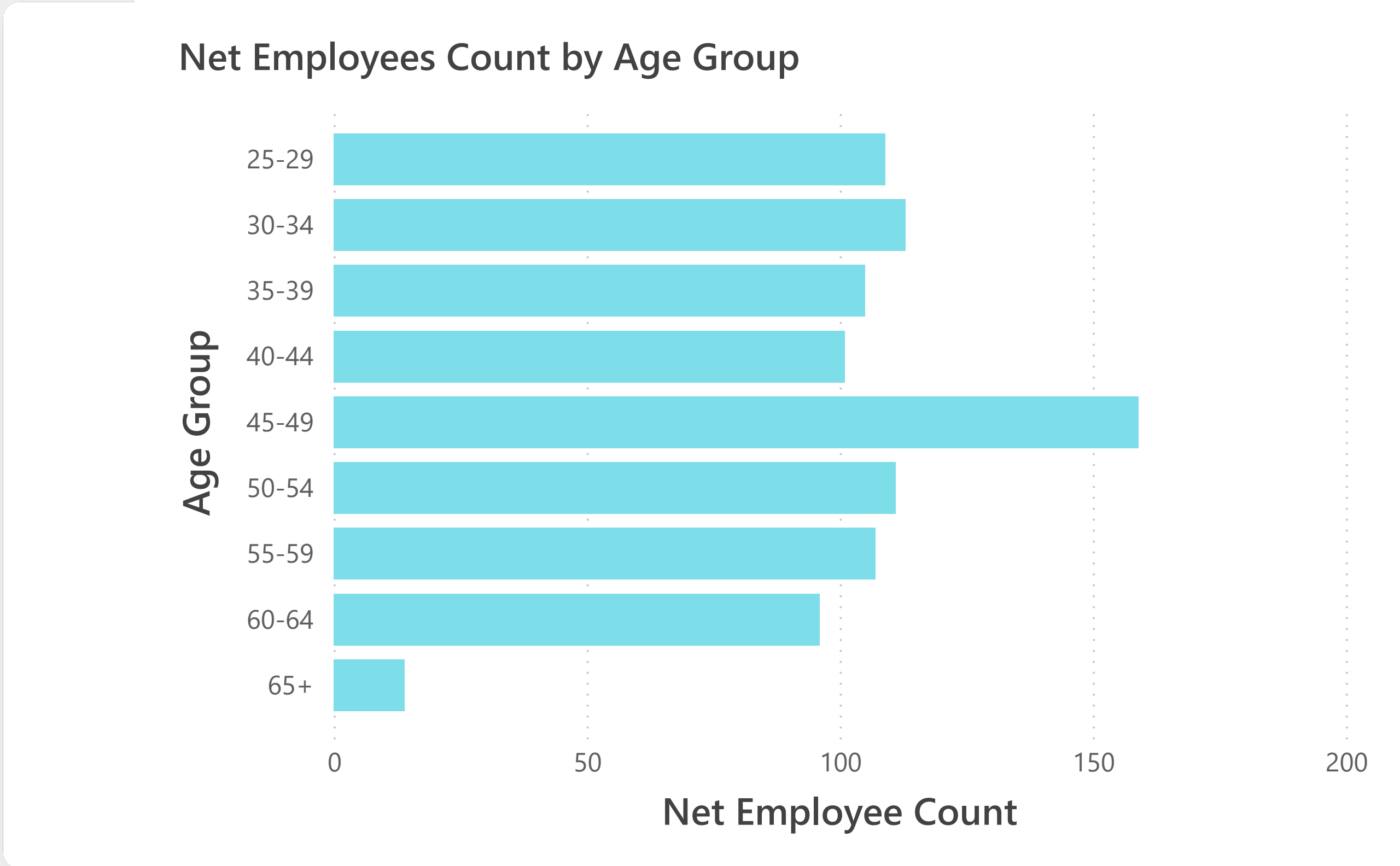
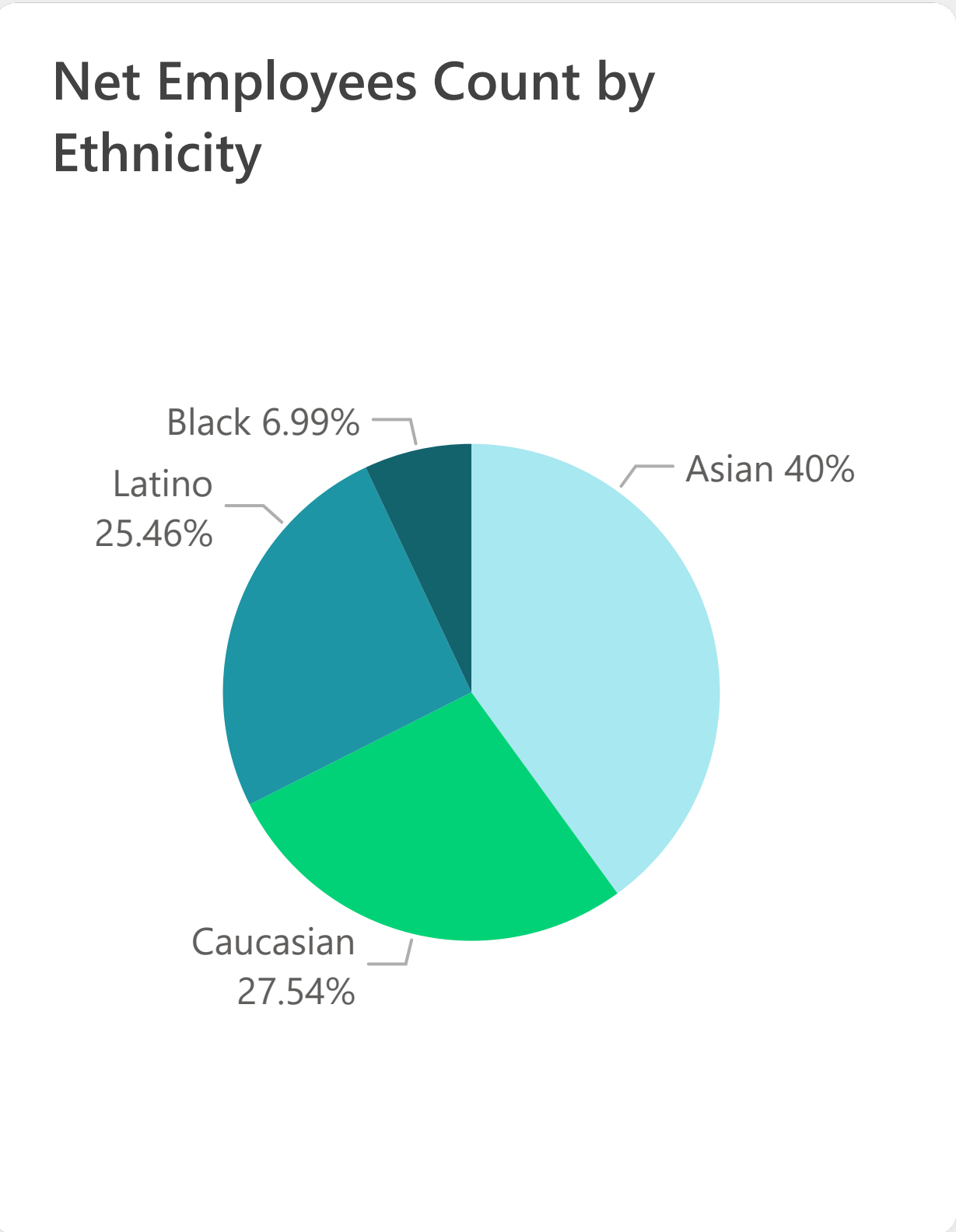
915

Retention Rate

81.42%

Turnover Rate

18.58%



Annual Hires

Annual Separations

Cumulative Hires

Cumulative Separations

Rates

Employees by Gender

Gender

Female

Male

479 (52....)

436 (47....)

Annual Employee Hires by Gender

Gender

Female

Male

51

35

39

30

32

17

22

11

19

17

12

4

2

7

4

Year



Navigation

- Employees
- Finance

Maximum Salary

258K

Average Salary

113K

Minimum Salary

40.1K

Avg. Salary Male

\$114K

Avg. Salary Female

\$112K

Higher Salary

Male

Filters

Values

All filters applied are displayed here.

Clear all slicers

Salary Category

All

Business Unit

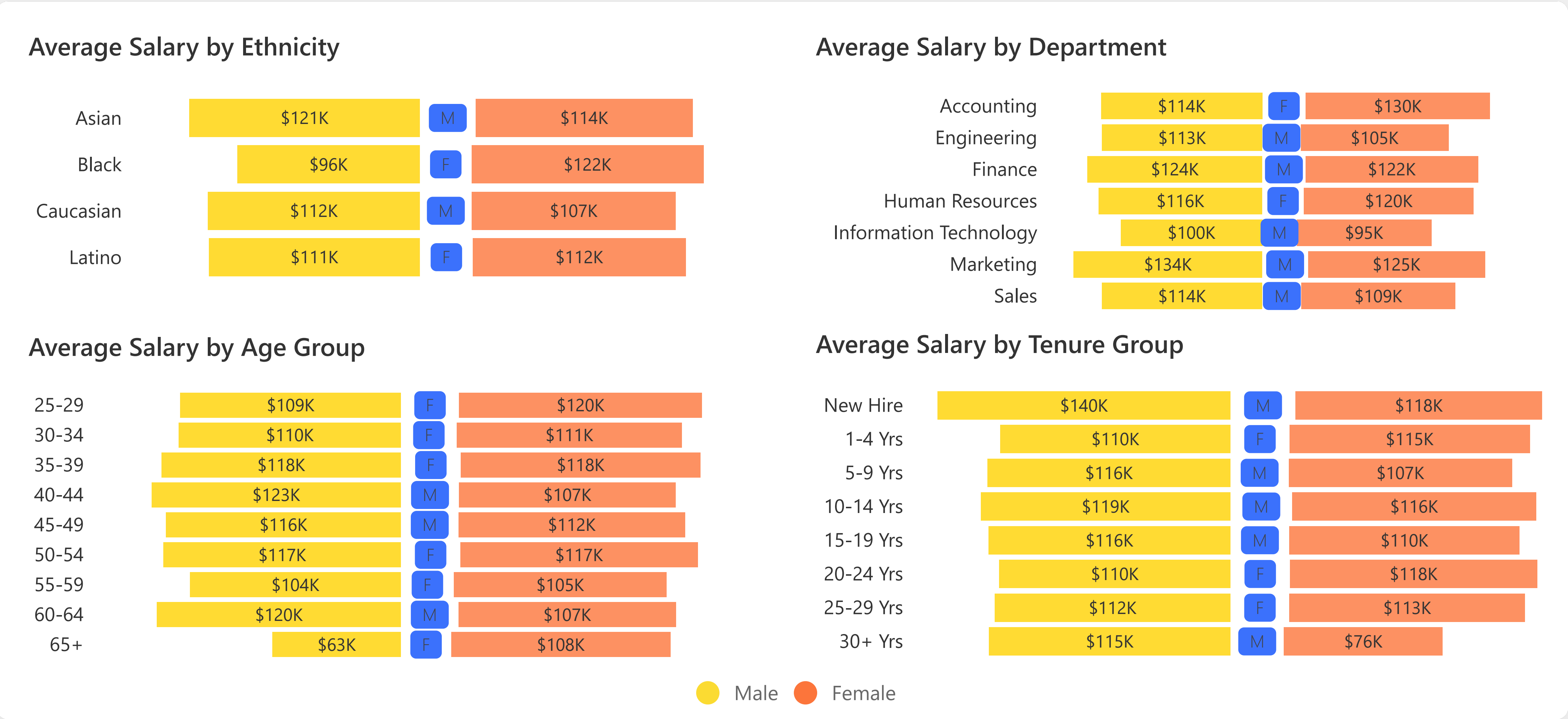
All

Country

All

City

All



Average Salary by Job Title

Job Title	Average Salary Female	Average Salary Male	
Vice President	\$217,681	\$226,299	M
Director	\$169,559	\$174,124	M
Sr. Manger	\$142,215	\$139,347	F
Manager	\$111,481	\$114,738	M
Operations Engineer	\$95,899	\$108,465	M
Engineering Manager	\$98,165	\$104,313	M
Controls Engineer	\$100,128	\$98,623	F
Cloud Infrastructure Architect	\$83,167	\$94,549	M
Automation Engineer	\$99,014	\$89,897	F
Enterprise Architect	\$82,279	\$89,538	M
Sr. Analyst	\$85,795	\$86,977	M
Total	\$112,314	\$114,188	M



Search



Good afternoon,
User!!



Country

City

Business Unit

Department

Job Title

Gender

Full Name

Employment Status

Employee Information

"Duration" measures the number of years an employee has worked at the company, from their date of hire to their departure date, and December 31, 2022 was considered to be the last date for calculating the duration of all employees.

EEID	Full Name	Gender	Age	Ethnicity	Country	City	Business Unit	Department	Job Title	Hire Date	Exit Date	Duration	Tenure Group	Salary Category	Annual Salary	Bonus Category	Bonus %	Status
4	Penelope Jordan	Female	26	Caucasian	United States	Chicago	Manufacturing	Information Technology	Computer Systems Administrator	27-Sep-19		3	1-4 Yrs	Developing Professional	84,913	Moderate	7.00%	Active
7	Ruby Barnes	Female	27	Caucasian	United States	Phoenix	Corporate	Information Technology	Manager	01-Jul-20		2	1-4 Yrs	Developing Professional	119,746	Moderate	10.00%	Active
8	Luke Martin	Male	25	Black	United States	Miami	Manufacturing	Finance	Analyst	16-May-20	20-May-21	1	1-4 Yrs	Early Career	41,336	None	0.00%	Inactive
9	Easton Bailey	Male	29	Caucasian	United States	Austin	Manufacturing	Accounting	Manager	25-Jan-19		3	1-4 Yrs	Developing Professional	113,527	Moderate	6.00%	Active
10	Madeline Walker	Female	34	Caucasian	United States	Chicago	Speciality Products	Finance	Sr. Analyst	13-Jun-18		4	1-4 Yrs	Early Career	77,203	None	0.00%	Active
12	Camila Rogers	Female	27	Caucasian	United States	Seattle	Speciality Products	Engineering	Controls Engineer	21-Oct-21		1	1-4 Yrs	Developing Professional	109,851	None	0.00%	Active
14	Everleigh Ng	Female	51	Asian	China	Shanghai	Research & Development	Finance	Sr. Manger	10-Jun-21		1	1-4 Yrs	Seasoned Specialist	146,742	Moderate	10.00%	Active
15	Robert Yang	Male	31	Asian	United States	Austin	Speciality Products	Accounting	Sr. Analyst	04-Nov-17	09-Mar-20	3	1-4 Yrs	Developing Professional	97,078	None	0.00%	Inactive
22	Eva Rivera	Female	36	Latino	United States	Miami	Manufacturing	Sales	Director	02-Apr-21		1	1-4 Yrs	Seasoned Specialist	151,703	Very High	21.00%	Active
24	Leonardo Dixon	Male	37	Caucasian	United States	Seattle	Speciality Products	Sales	Analyst	05-Sep-19		3	1-4 Yrs	Early Career	49,998	None	0.00%	Active
35	Caroline Jenkins	Female	27	Caucasian	United States	Chicago	Research & Development	Finance	Analyst	06-May-18		4	1-4 Yrs	Early Career	49,011	None	0.00%	Active
37	Adeline Huang	Female	34	Asian	China	Chengdu	Manufacturing	Engineering	Controls Engineer	16-Dec-19		3	1-4 Yrs	Developing Professional	99,989	None	0.00%	Active
38	Jackson Perry	Male	27	Caucasian	United States	Phoenix	Research & Development	Marketing	Vice President	20-Oct-19		3	1-4 Yrs	Strategic Leader	256,420	Very High	30.00%	Active
45	Sadie Washington	Female	29	Caucasian	United States	Phoenix	Research & Development	Marketing	Sr. Manger	24-May-19		3	1-4 Yrs	Developing Professional	122,350	High	12.00%	Active
52	Leilani Butler	Female	27	Black	United States	Phoenix	Manufacturing	Marketing	Analyst II	21-Sep-21		1	1-4 Yrs	Early Career	68,728	None	0.00%	Active
53	Peyton Huang	Female	25	Asian	China	Beijing	Manufacturing	Information Technology	Sr. Manger	02-Jul-21		1	1-4 Yrs	Developing Professional	125,633	High	11.00%	Active
56	Piper Lewis	Female	33	Caucasian	United States	Chicago	Research & Development	Engineering	Field Engineer	22-Dec-18		4	1-4 Yrs	Early Career	83,990	None	0.00%	Active
60	John Chow	Male	45	Asian	China	Chengdu	Research & Development	Marketing	Sr. Manger	11-Mar-21		1	1-4 Yrs	Seasoned Specialist	135,062	High	15.00%	Active
62	Natalia Salazar	Female	44	Latino	Brazil	Manaus	Manufacturing	Accounting	Sr. Analyst	02-Jan-19	08-Jul-20	1	1-4 Yrs	Early Career	74,691	None	0.00%	Inactive
65	Penelope Coleman	Female	36	Black	United States	Miami	Corporate	Finance	Analyst	27-Aug-21		1	1-4 Yrs	Early Career	48,906	None	0.00%	Active

Year	Hire	Separated	Movements	Start of Year	End of Year	Annual Turnover	Annual Retention
							100.00%
1999	11	11	11	11	11	100.00%	

Avg Salary Male



Avg Salary Female

\$114,188

M

\$112,314

Year

Avg Salary
Male

Avg Salary
Female

1992

\$107,840

M

\$75,888