

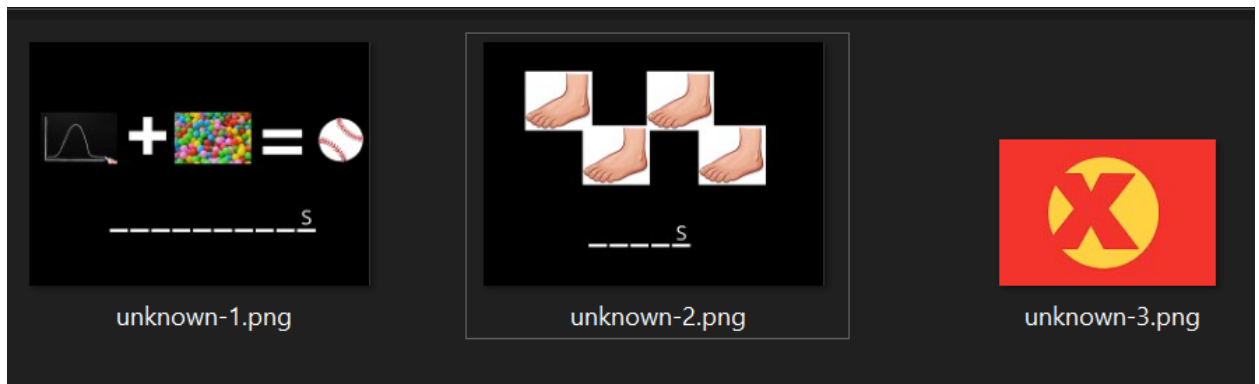
Team: been chilling

Members:

1. Nathanael Reuben
2. Rionel Irawan
3. Leon Jonathan Farrell

W3Win

1. Extracted the zip file from the challenge.



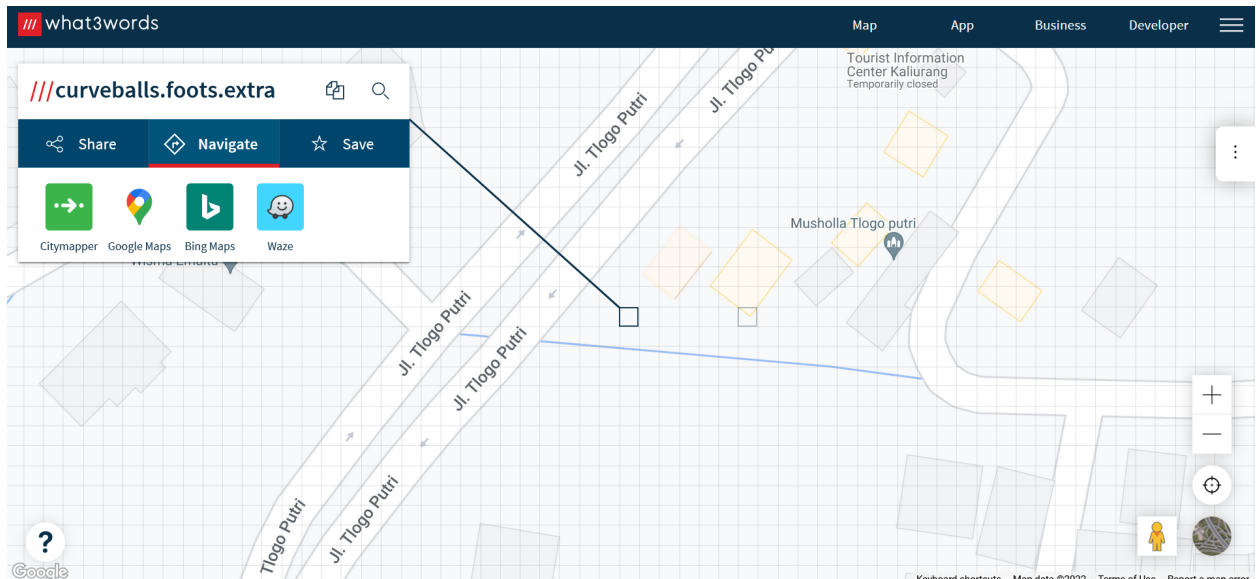
File contains three images and a puzzle that we have to solve.

First image contains a **curve** with what looks like a **ballpit** and both image results in a baseball. Since there is a term in baseball that is called a **curveball**, we are sure that is the correct word for the first image.

Second image contains 4 feet. So we conclude that it could be either feets or **foots**.

Third image contains an X within a yellow circle. We found out that this logo means **extra**.

2. After this, we figured that the challenge title means **what3words**. Since we already have our 3 words, we input those words and it displays a jeep rental place near Gunung Merapi.



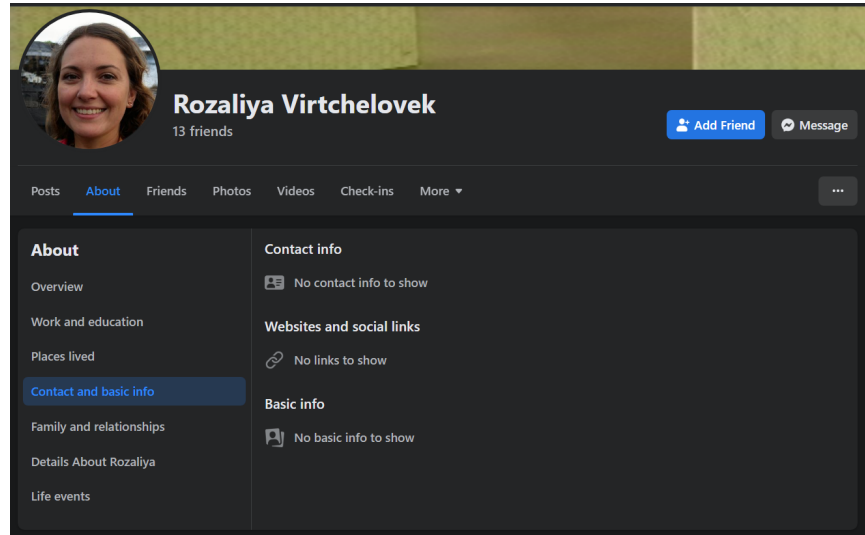
3. After digging further, we found out the instagram and opening hours of a few **jeep rental places**, but we did not get the correct flag from those.
4. From the hint, we find **what the challenge wants was the scooter rental information**. Since we already found an instagram page of scooter rental information before, we input that information as the flag.



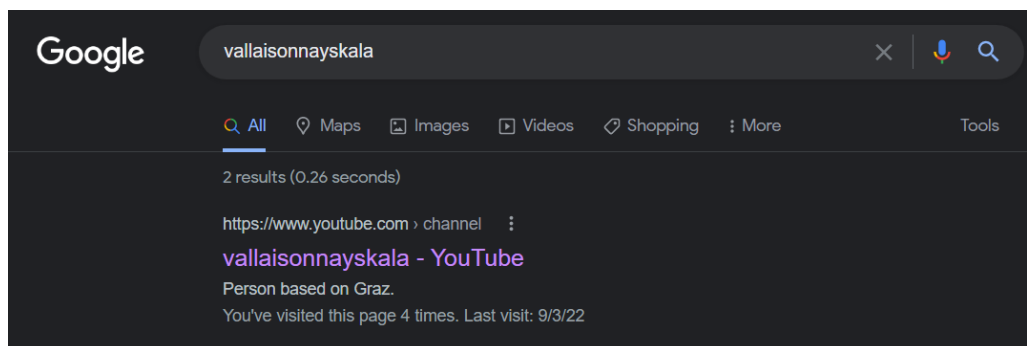
The flag is: **COMPFEST14{skuterkaliurang_08:00-20.00}**

I forgot something important

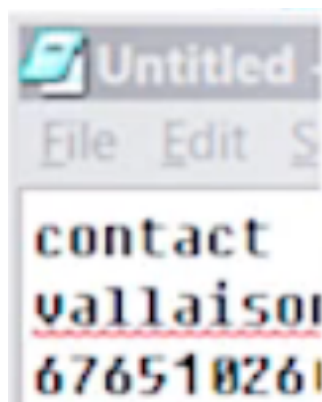
In this challenge, we were only given a Facebook link to find the phone number of a person. At first, we can see that the person comes from Moscow, Russia, but there is also no phone number shown at the Facebook profile.



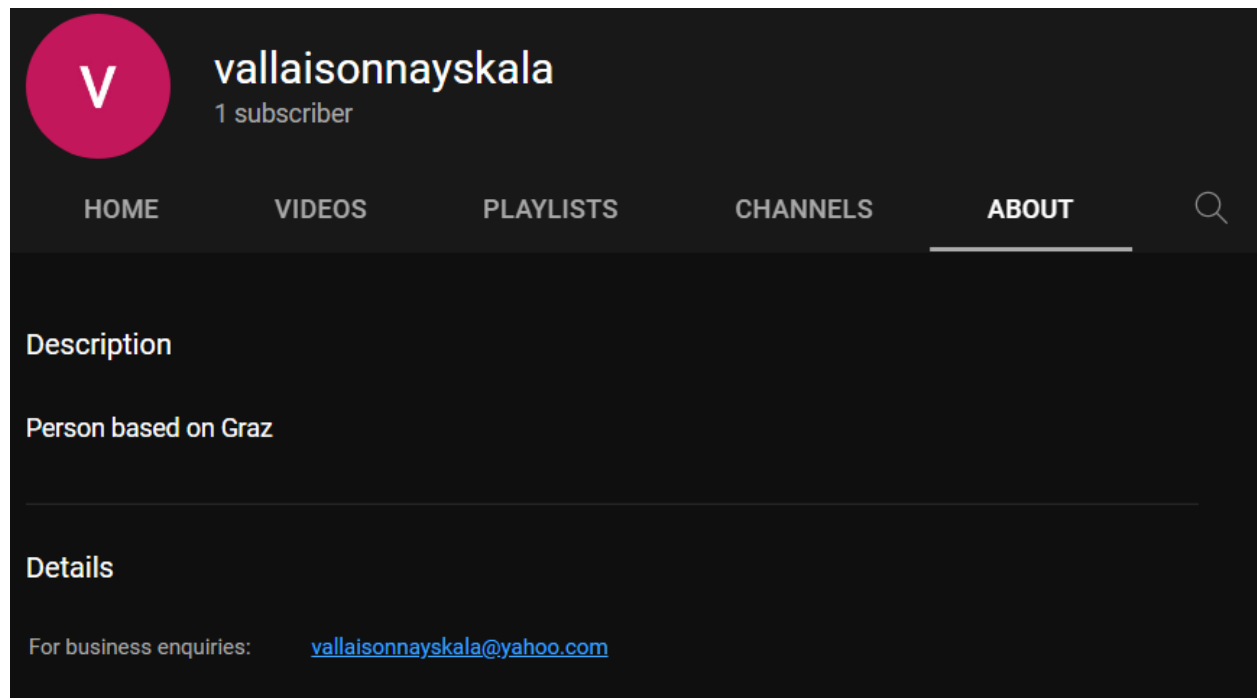
So, we tried searching the username on Google, when a YouTube channel appeared with the username as its name.



There are 2 interesting things that appear from this YouTube channel, the first one being the video. The video gives us a clue about the first 8 digits of the target's number, so we just need to find the last 2 digits.



The second thing is that in the About section of the channel, the description says that the person is based on Graz, which is a city in Austria, which has a country code of +43.



To find the last 2 digits, we remembered in the problem that “If only I knew her email address” was written. So we figured using the forgot password will show the last couple of digits of the phone number.

A screenshot of a mobile app's forgot password verification screen. At the top, it shows the email 'vallaisonnayskala@yahoo.com'. Below that, it says 'Jika Anda memiliki akses ke ponsel ini, harap verifikasi angka yang hilang'. The phone number is displayed as '+4 * * * * * _ _ 08', where the last two digits are masked. There are two buttons: a blue 'Kirim' button and a white 'Saya tidak memiliki akses' button.

With the last two digits of the phone number, we can fill the flag using the format in the challenge, and the flag is **COMPFEST14{+436765102608}**

Seamulator

[323 pts] Seamulator

Misc

Description

My brother has a new hobby, making a game. Yesterday, he made a cool game named Seamulator. I tried to play it, and after I did 7 actions, my fish price was \$20,000. But I forgot which actions did I take.

```
nc 103.185.38.43 13000 nc 103.185.38.43 13001
```

Author: kilometer

Submission

Flag

Submit

In this challenge as you can see there are 2 netcat command, but both are same. Open your linux terminal and copy one of the nc command. You will get something like a fishing game like picture below.

```
root@kali:~# nc 103.185.38.43 13000
Welcome to the Seamulator!

~~~~~
      / \
     /   \
    /     \
   /       \
  /         \
 /           \
/             \
: 0 ) : ;      {
 \           /
  \         /
   \       /
    \     /
     \   /
      \ /

Menu :
1. Check coin
2. Swim
3. Eat another fish
4. Jump
5. Check Action
6. Exit
Choose one : █
```

There are 6 option you can choose, firstly check your coin and you will see 1\$. The swim option will give a 0 at the end of the digits, eat option will add 12\$ and jump option will multiple by 2 of your current coin.

Your objective here is to **make \$20,000 only using 7 actions** (there are hints in the question).
To achieve, here the option you can use : (orderly)

1. Jump x 3
2. Eat x 1
3. Swim x 3

And you will achieve \$20,000 by using that 7 actions, after achieving that choose option 5 to get the flag, like the picture below

```
Menu :  
1. Check coin  
2. Swim  
3. Eat another fish  
4. Jump  
5. Check Action  
6. Exit  
Choose one : 5  
Nice! Here is the flag : COMPFEST14{s3amUlat0r_v3ry_e4sy_63e2c19257}  
Menu
```

The Flag : COMPFEST14{s3amUlat0r_v3ry_e4sy_63e2c19257}