

711.87K

Sum of Sales

142.99K

Sum of Profit

550

Count of Order ID

Beauty

First Category

Year

☐ 2020

☐ 2021

☐ 2022

☐ 2023

Category

☐ Beauty

☐ Books

☐ Clothing

☐ Electronics

☐ Home & Kitchen

Region

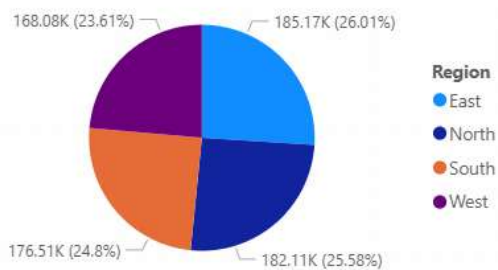
☐ East

☐ North

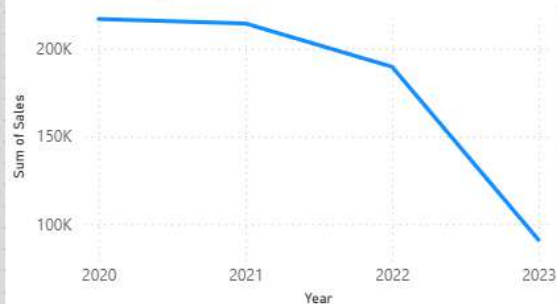
☐ South

☐ West

Sum of Sales by Region

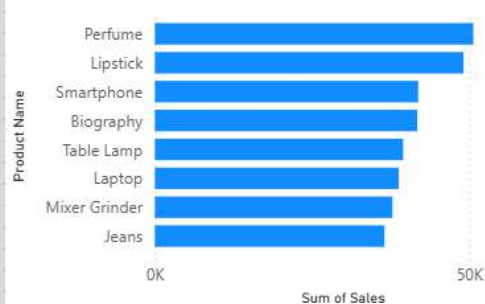


Sum of Sales by Year



Order Date	Category	Region	Sum of Discount
28 June 2023	Books	South	0.10
25 June 2023	Books	West	0.00
10 June 2023	Beauty	South	0.05
09 June 2023	Books	North	0.10
09 June 2023	Electronics	East	0.10
04 June 2023	Books	East	0.05
03 June 2023	Home & Kitchen	South	0.00
31 May 2023	Beauty	North	0.00
Total			40.15

Sum of Sales by Product Name



216.88K

Sum of Sales

43.10K

Sum of Profit

156

Count of Order ID

Beauty

First Category

Year

2020

2021

2022

2023

Category

Beauty

Books

Clothing

Electronics

Home & Kitchen

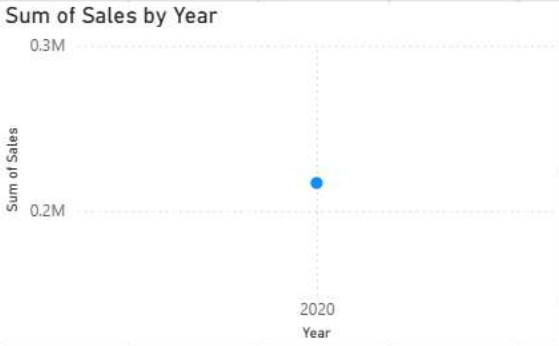
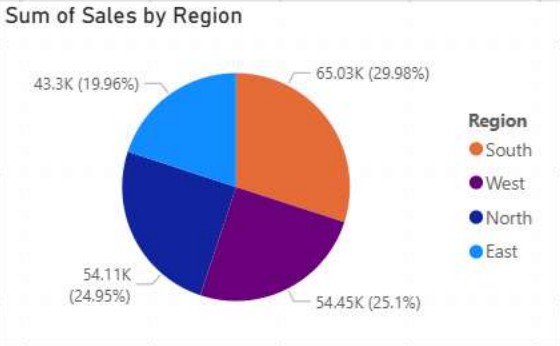
Region

East

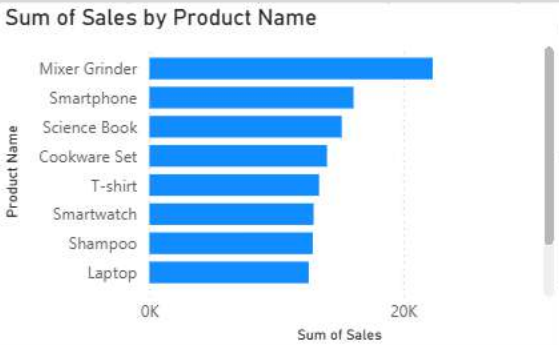
North

South

West



Order Date	Category	Region	Sum of Discount
28 December 2020	Clothing	East	0.15
27 December 2020	Home & Kitchen	East	0.15
26 December 2020	Beauty	East	0.00
24 December 2020	Beauty	North	0.00
24 December 2020	Clothing	South	0.15
21 December 2020	Home & Kitchen	West	0.10
17 December 2020	Beauty	West	0.00
17 December 2020	Electronics	North	0.00
Total			10.85



50.47K

Sum of Sales

10.04K

Sum of Profit

33

Count of Order ID

Books

First Category

Year

☐ 2020

☒ 2021

☐ 2022

☐ 2023

Category

☐ Beauty

☒ Books

☐ Clothing

☐ Electronics

☐ Home & Kitchen

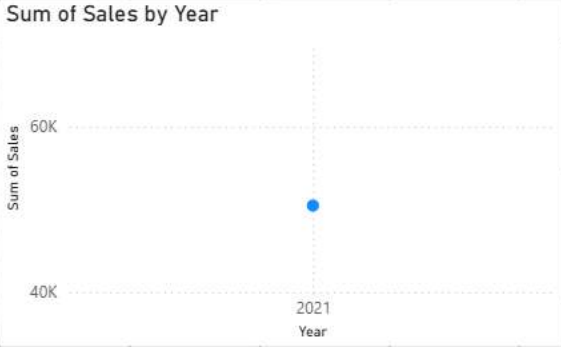
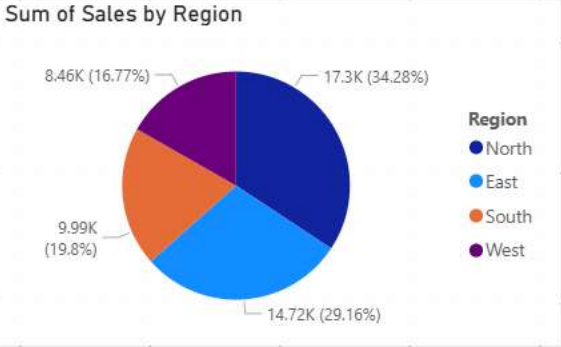
Region

☐ East

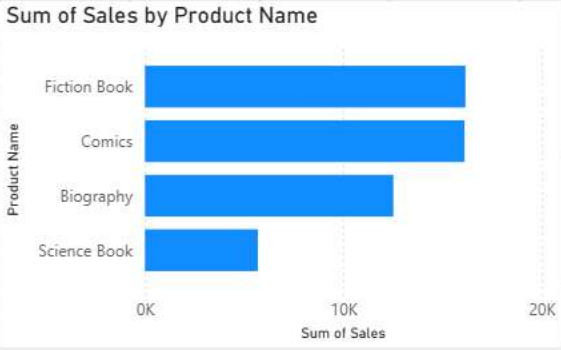
☐ North

☐ South

☐ West



Order Date	Category	Region	Sum of Discount
29 December 2021	Books	North	0.10
21 December 2021	Books	West	0.10
20 December 2021	Books	East	0.10
20 December 2021	Books	South	0.05
09 December 2021	Books	South	0.00
21 November 2021	Books	West	0.15
15 November 2021	Books	North	0.05
13 November 2021	Books	South	0.10
Total			2.45



14.34K

Sum of Sales

2.95K

Sum of Profit

6

Count of Order ID

Electro...

First Category

Year

- ☐ 2020
- ☐ 2021
- ☒ 2022
- ☐ 2023

Category

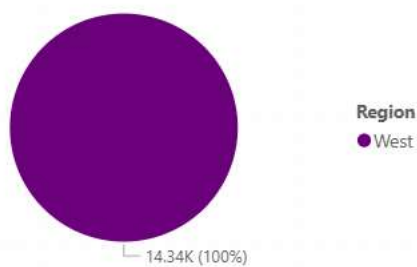
- ☐ Beauty
- ☐ Books
- ☐ Clothing
- ☒ Electronics
- ☐ Home & Kit...



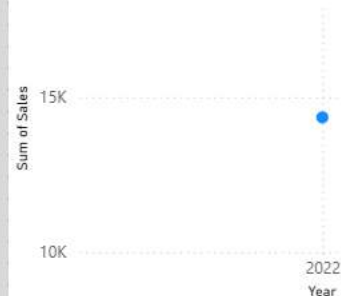
Region

- ☐ East
- ☐ North
- ☐ South
- ☒ West

Sum of Sales by Region

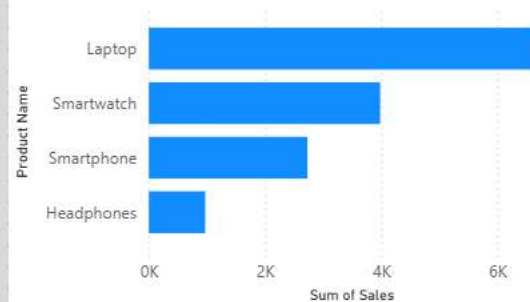


Sum of Sales by Year



Order Date	Category	Region	Sum of Discount
11 November 2022	Electronics	West	0.15
05 October 2022	Electronics	West	0.05
27 July 2022	Electronics	West	0.00
25 June 2022	Electronics	West	0.05
26 April 2022	Electronics	West	0.05
29 March 2022	Electronics	West	0.15
<b>Total</b>			<b>0.45</b>

Sum of Sales by Product Name



2.73K

Sum of Sales

473.29

Sum of Profit

1

Count of Order ID

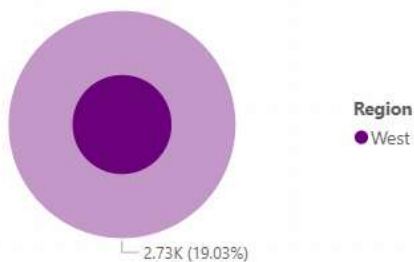
Electro...

First Category

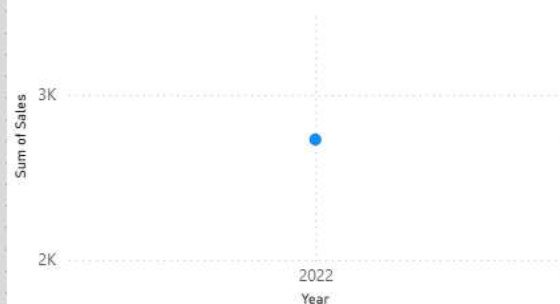
Year

- ☐ 2020
- ☐ 2021
- ☒ 2022
- ☐ 2023

Sum of Sales by Region



Sum of Sales by Year

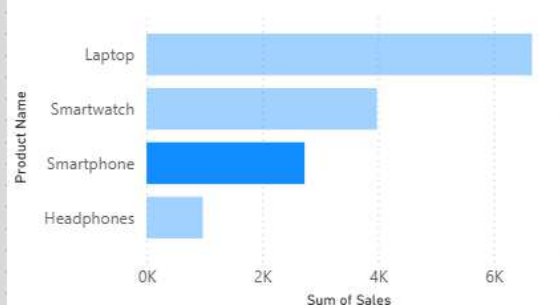


Category

- ☐ beauty
- ☐ Books
- ☐ Clothing
- ☒ Electronics
- ☐ Home & Kit...

Order Date	Category	Region	Sum of Discount
11 November 2022	Electronics	West	0.15
05 October 2022	Electronics	West	0.05
27 July 2022	Electronics	West	0.00
25 June 2022	Electronics	West	0.05
26 April 2022	Electronics	West	0.05
29 March 2022	Electronics	West	0.15
Total			0.45

Sum of Sales by Product Name



Region

- ☐ East
- ☐ North
- ☐ South
- ☒ West

2.89K

Sum of Sales

790.31

Sum of Profit

1

Count of Order ID


Electro...

First Category

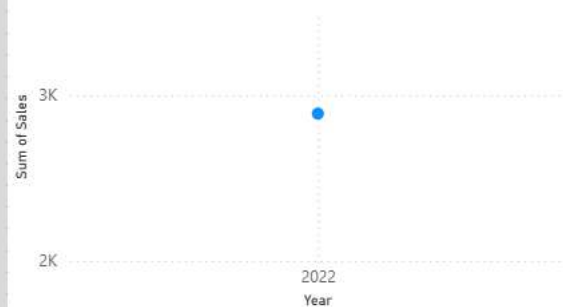
Year

- ☐ 2020
- ☐ 2021
- ☒ 2022
- ☐ 2023

Sum of Sales by Region



Sum of Sales by Year



Category

- ☒ Beauty
- ☐ Books
- ☐ Clothing
- ☒ Electronics
- ☐ Home & Kit...

Region

- ☒ East
- ☐ North
- ☐ South
- ☐ West

Order Date	Category	Region	Sum of Discount
28 November 2022	Electronics	East	0.10
30 October 2022	Electronics	East	0.15
03 October 2022	Electronics	East	0.10
12 September 2022	Electronics	East	0.15
14 July 2022	Electronics	East	0.10
05 June 2022	Electronics	East	0.15
27 February 2022	Electronics	East	0.00
20 February 2022	Electronics	East	0.10
Total			1.05

Sum of Sales by Product Name

