

Superstore Sales Overview

281.3... 84.41K

Sum of Sales Profit

550

Count of Ord

28.14K

Discount

Year

2024

2025

Region

All

Category

All

Segment

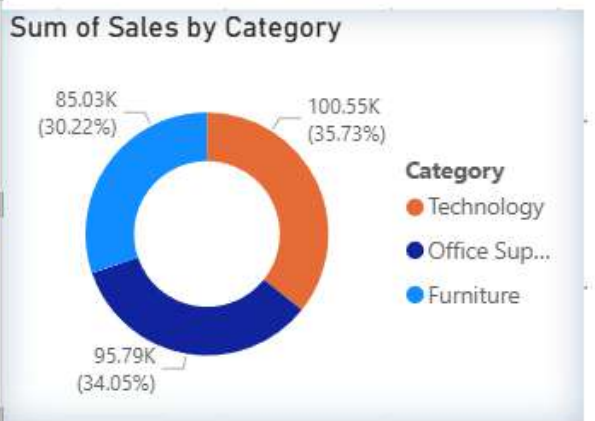
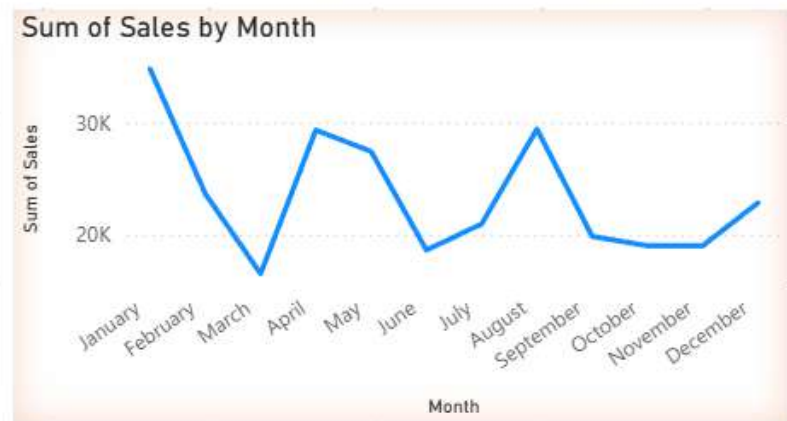
All

State

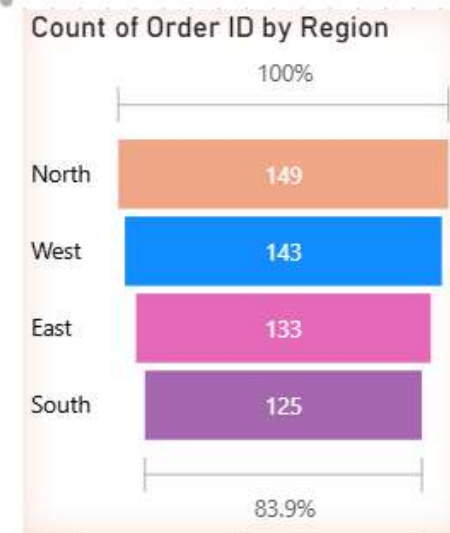
All

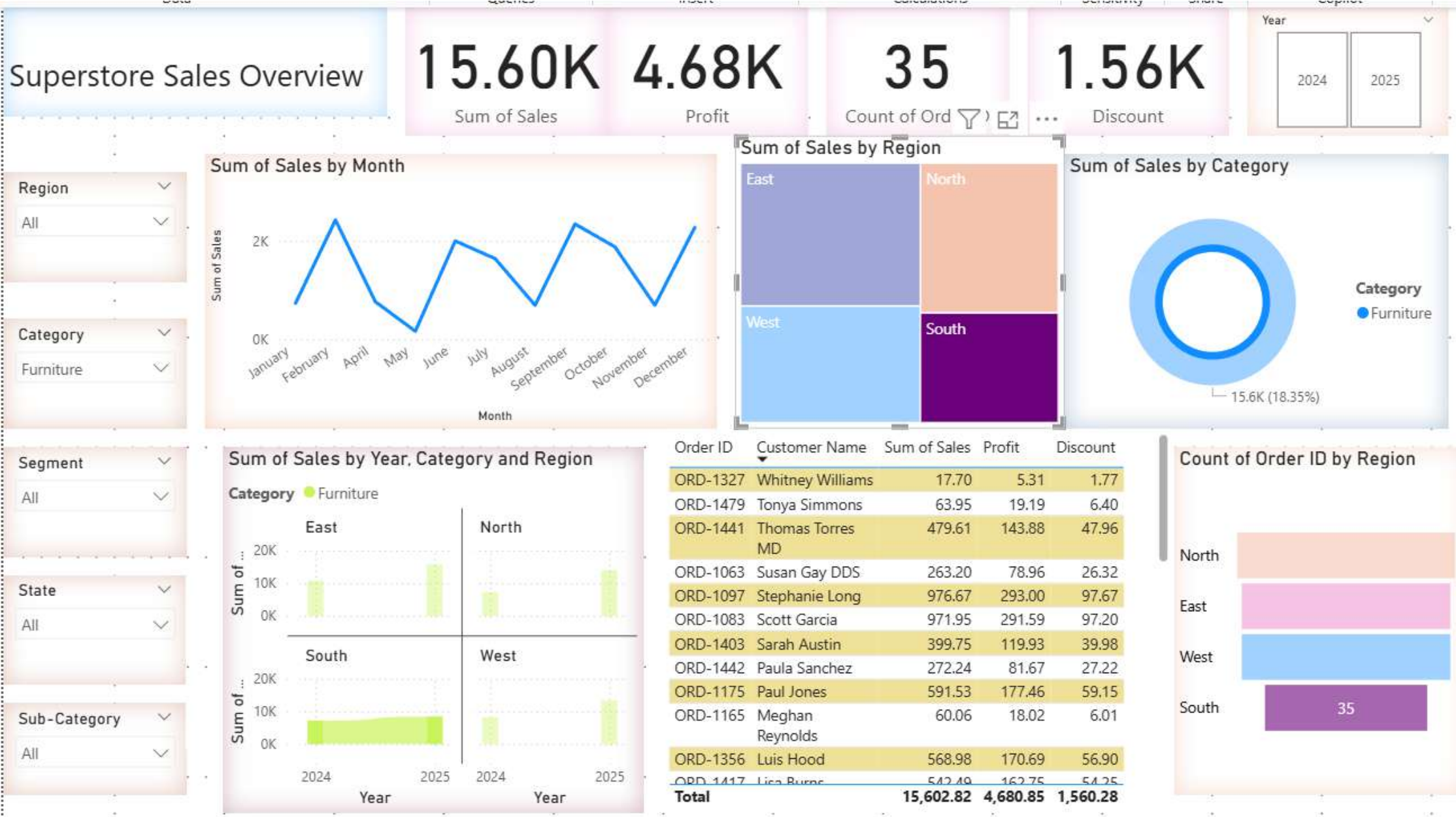
Sub-Category

All



Order ID	Customer Name	Sum of Sales	Profit	Discount
ORD-1253	Zachary Tran	91.30	27.39	9.13
ORD-1266	Zachary Logan	110.28	33.08	11.03
ORD-1296	Zachary Johnson	337.79	101.34	33.78
ORD-1040	Zachary Barry	62.13	18.64	6.21
ORD-1236	Xavier Pena	20.95	6.29	2.10
ORD-1195	William Powell	316.09	94.83	31.61
ORD-1327	Whitney Williams	17.70	5.31	1.77
ORD-1112	Wendy Turner	266.93	80.08	26.69
ORD-1278	Wayne Howe	345.57	103.67	34.56
ORD-1456	Wayne Crosby	996.63	298.99	99.66
ORD-1314	Walter Fleming	877.76	263.33	87.78
ORD-1363	Vincent George	664.03	199.21	66.40
ORD-1311	Victoria Smith	655.41	196.62	65.54
Total		2,81,371.61	84,411.48	28,137.16





Superstore Sales Overview

16.23K

Sum of Sales

4.87K

Profit

31

Count of Order ID

1.62K

Discount

Year

2024

2025

Region

All

Category

All

Segment

All

☐ Accessories

☐ Binders

☐ Chairs

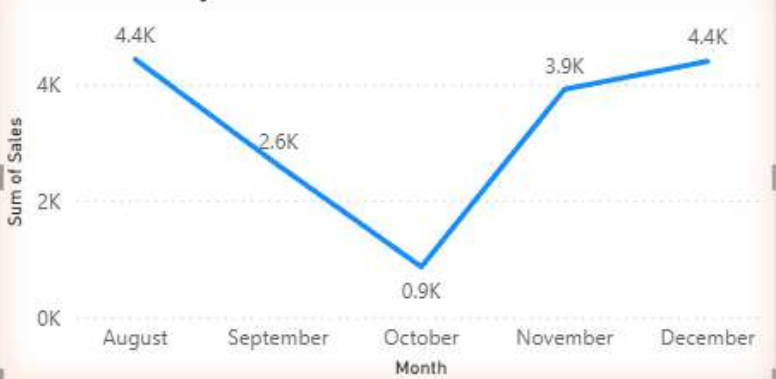
☒ Phones

☐ Storage


☐ Tables

Phones

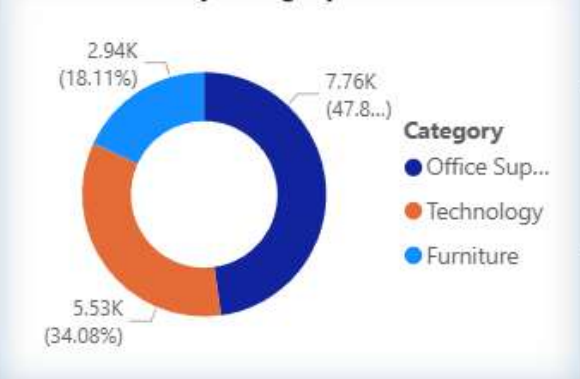
Sum of Sales by Month



Sum of Sales by Region



Sum of Sales by Category



Sum of Sales by Year, Category and Region



Order ID	Customer Name	Sum of Sales	Profit	Discount
ORD-1296	Zachary Johnson	337.79	101.34	33.78
ORD-1456	Wayne Crosby	996.63	298.99	99.66
ORD-1104	Sean Cross	822.46	246.74	82.25
ORD-1194	Sarah Merritt	12.81	3.84	1.28
ORD-1263	Sandra Donovan	145.34	43.60	14.53
ORD-1393	Richard Salinas	121.19	36.36	12.12
ORD-1244	Penny Kelly	93.25	27.98	9.33
ORD-1324	Paul Martinez	583.08	174.92	58.31
ORD-1086	Nicole Hughes PhD	78.88	23.66	7.89
ORD-1384	Nathaniel Matthews	998.64	299.59	99.86
ORD-1425	Nathan Matthews	641.17	192.35	64.12
Total		16,232.43	4,869.73	1,623.24

Count of Order ID by Region



