

Food Mart

India's Last Minute App

FILTER PANEL

Outlet Location Ty...
All

Outlet Size
All

Item Type
All

\$1.20M

TOTAL SALES



\$141

AVG SALES



8523

NO OF ITEM



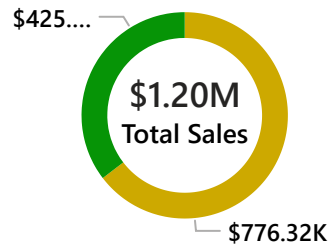
3.9

AVG RATING



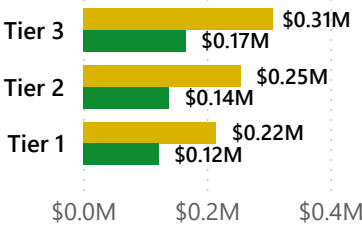
FAT CONTENT

Low Fat Regular

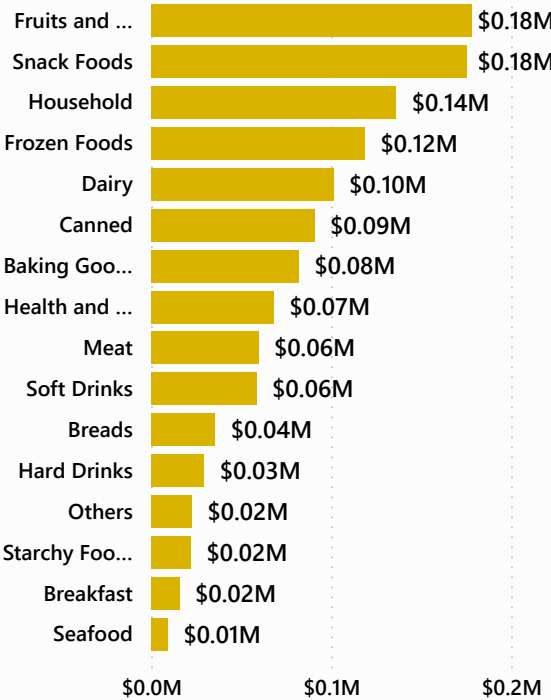


FAT BY OUTLET

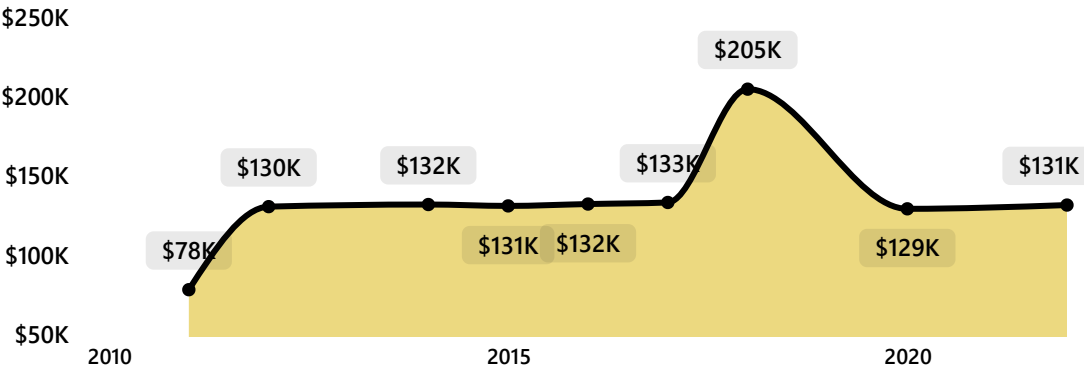
Low Fat Regular



ITEM TYPE

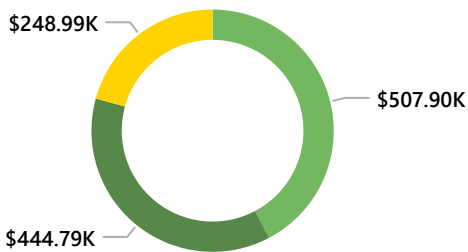


OUTLET ESTABLISHMENT

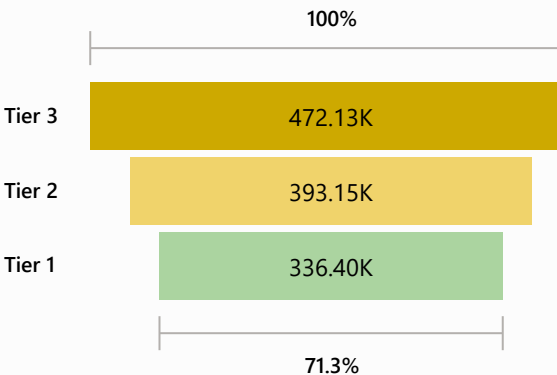


OUTLET SIZE

Medium Small High



OUTLET LOCATION



OUTLET TYPE

Outlet Type	Total Sales	No Of Item	Avg Sales	Avg Rating	Item Visibility
Supermarket Type3	\$130.71K	935	\$140	4	0.06
Supermarket Type1	\$787.55K	5577	\$141	4	0.06
Supermarket Type2	\$131.48K	928	\$142	4	0.06
Grocery Store	\$151.94K	1083	\$140	4	0.10