

# BANK LOAN REPORT | SUMMARY



Summary

Overview

Details

State

All

Grade

All

Purpose

All

Total Loan Applications

38.6K

MTD

4.3K

MoM

6.9%

Total Funded Amount

\$435.8M

MTD

\$54.0M

MoM

13.0%

Total Amount Received

\$473.1M

MTD

\$58.1M

MoM

15.8%

Avg Interest Rate

12.0%

MTD

12.4%

MoM

3.5%

Avg DTI

13.3%

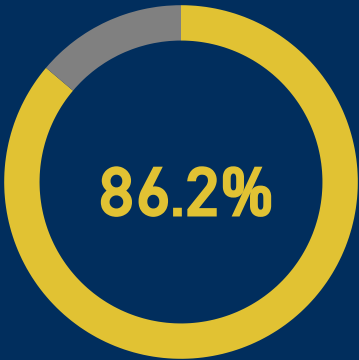
MTD

13.7%

MoM

2.7%

GOOD LOAN ISSUED



Good Loan Applications

33.2K

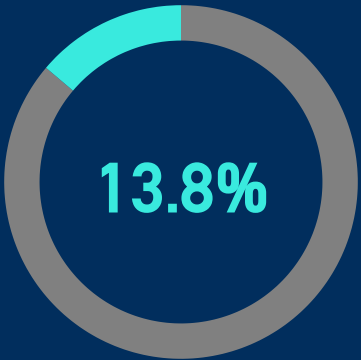
Good Loan Funded Amount

\$370.2M

Good Loan Received Amount

\$435.8M

BAD LOAN ISSUED



Bad Loan Applications

5.3K

Bad Loan Funded Amount

\$65.5M

Bad Loan Received Amount

\$37.3M

LOAN STATUS

Loan Status	Total Loan Applications	Total Funded Amount	Total Amount Received	MTD Funded Amount	MTD Amount Received	Avg Interest Rate	Avg DTI
Current	1098	\$18,866,500	\$24,199,914	\$3,946,625	\$4,934,318	15.10%	14.72%
Charged Off	5333	\$65,532,225	\$37,284,763	\$8,732,775	\$5,324,211	13.88%	14.00%
Fully Paid	32145	\$351,358,350	\$411,586,256	\$41,302,025	\$47,815,851	11.64%	13.17%
Grand Total	38576	\$435,757,075	\$473,070,933	\$53,981,425	\$58,074,380	12.05%	13.33%

# BANK LOAN REPORT | OVERVIEW



Summary

Overview

Details

Select Measure

Total Loan Applic...

State

All

Grade

All

Good vs Bad Loan

All

Total Loan Applications

38.6K

MTD

4.3K

MoM

6.9%

Total Funded Amount

\$435.8M

MTD

\$54.0M

MoM

13.0%

Total Amount Received

\$473.1M

MTD

\$58.1M

MoM

15.8%

Avg Interest Rate

12.0%

MTD

12.4%

MoM

3.5%

Avg DTI

13.3%

MTD

13.7%

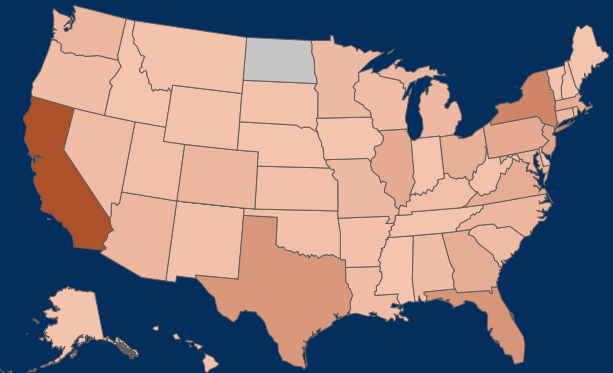
MoM

2.7%

Total Loan Applications by Month

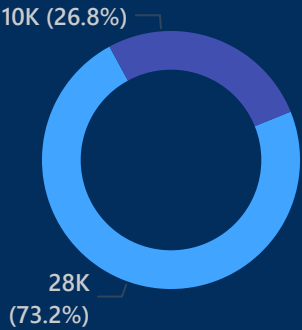


Total Loan Applications by State

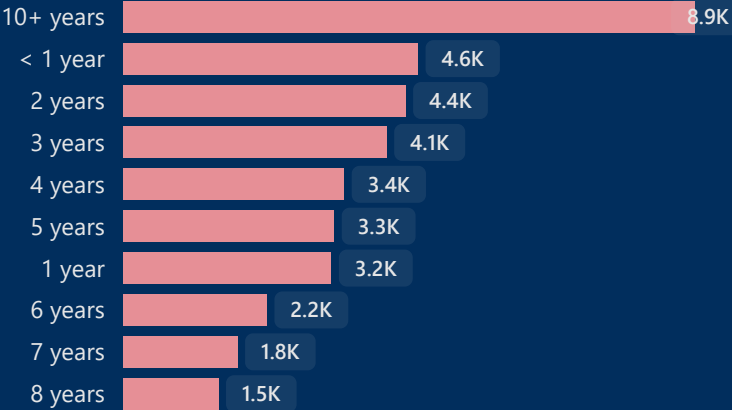


Total Loan Applications by Term

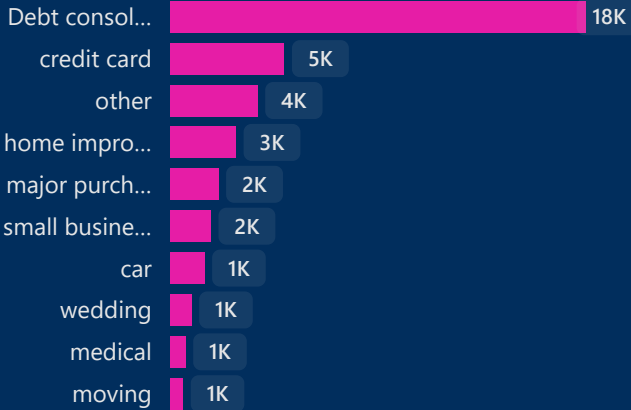
36 months 60 months



Total Loan Applications by Employee Lenght



Total Loan Applications by Purpose



Total Loan Applications by Home Ownership



# BANK LOAN REPORT | DETAILS



Summary

Overview

Details

Select Measure

Total Loan Applic...

State

All

Grade

All

Good vs Bad Loan

All

Total Loan Applications

38.6K

MTD

4.3K

MoM

6.9%

Total Funded Amount

\$435.8M

MTD

\$54.0M

MoM

13.0%

Total Amount Received

\$473.1M

MTD

\$58.1M

MoM

15.8%

Avg Interest Rate

12.0%

MTD

12.4%

MoM

3.5%

Avg DTI

13.3%

MTD

13.7%

MoM

2.7%

Id	Purpose	Home Ownership	Grade	Sub_Grade	Issue_Date	Funded Amount	Int Rate	Installment	Amount Received
164346	other	RENT	A	A4	Sunday, November 07, 2021	\$500	0.08	15.69	\$565
211133	other	RENT	C	C3	Friday, January 08, 2021	\$500	0.11	16.47	\$583
216698	small business	MORTGAGE	B	B5	Friday, January 08, 2021	\$500	0.10	16.25	\$526
242695	vacation	MORTGAGE	B	B5	Friday, January 08, 2021	\$500	0.11	16.31	\$580
312505	other	MORTGAGE	B	B2	Monday, March 08, 2021	\$500	0.10	16.08	\$579
306018	Debt consolidation	RENT	C	C5	Monday, March 08, 2021	\$700	0.12	23.35	\$840
311591	credit card	RENT	A	A1	Monday, March 08, 2021	\$725	0.07	22.51	\$777
253227	credit card	RENT	C	C5	Monday, February 08, 2021	\$750	0.12	25.02	\$900
244029	Debt consolidation	MORTGAGE	A	A1	Friday, January 08, 2021	\$800	0.07	24.84	\$813
159713	educational	RENT	C	C1	Sunday, November 07, 2021	\$900	0.10	29.16	\$987
262961	home improvement	OWN	A	A5	Monday, February 08, 2021	\$900	0.09	28.47	\$947
278066	other	RENT	B	B2	Monday, March 08, 2021	\$950	0.10	30.55	\$1,082
113179	wedding	MORTGAGE	C	C2	Saturday, August 07, 2021	\$1,000	0.11	32.55	\$704
184908	Debt consolidation	RENT	B	B4	Tuesday, December 07, 2021	\$1,000	0.10	32.10	\$1,171
186499	other	MORTGAGE	A	A1	Tuesday, December 07, 2021	\$1,000	0.07	30.94	\$1,111
263677	major purchase	OWN	B	B3	Monday, February 08, 2021	\$1,000	0.10	32.31	\$1,104
315507	medical	RENT	A	A2	Monday, March 08, 2021	\$1,000	0.08	31.19	\$1,108
341833	wedding	OWN	A	A1	Thursday, April 08, 2021	\$1,000	0.07	31.05	\$1,118
348522	other	RENT	B	B1	Saturday, May 08, 2021	\$1,000	0.09	32.01	\$1,070
350262	moving	RENT	A	A1	Tuesday, June 08, 2021	\$1,000	0.07	31.05	\$1,118