











Top 10 products by 21 vs 20 % increase

All values are in USD

Products	2020	2021		21 vs 20
AQ Electron 4 3600 Desktop Processor	3.0M	19.4M		541.3%
AQ GT 21	0.8M	4.4M		461.1%
AQ Home Allin1	0.7M	5.2M		669.0%
AQ LION x1	0.0M	0.8M		1619.5%
AQ LION x2	0.1M	0.9M		1668.9%
AQ LION x3	0.1M	1.2M		1692.3%
AQ Mx NB	0.0M	1.4M		5623.5%
AQ Pen Drive DRC	0.6M	3.8M		487.7%
AQ Smash 2	0.4M	11.2M		2489.5%
AQ Zion Saga	0.7M	3.6M		428.5%
Grand Total	6.4M	52.0M		708.0%