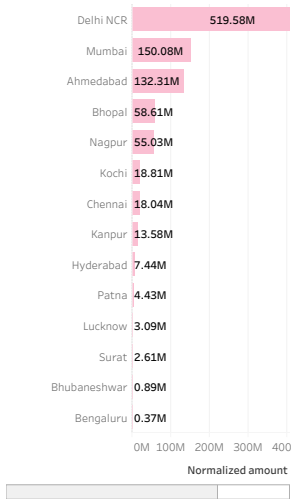


	2017					2018					2019					2020				
	Jan	Feb	Mar	Apr	May	Jun	Jul	Aug	Sep	Oct	Nov	Dec								

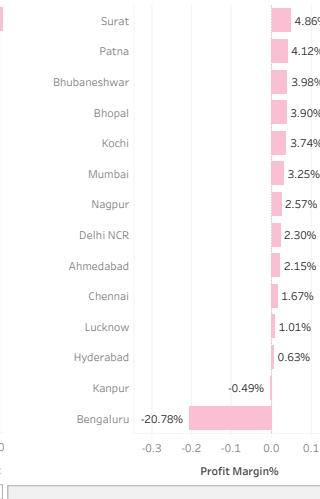
Total Revenue  
₹ 984.87M

Profit  
₹ 24.66M

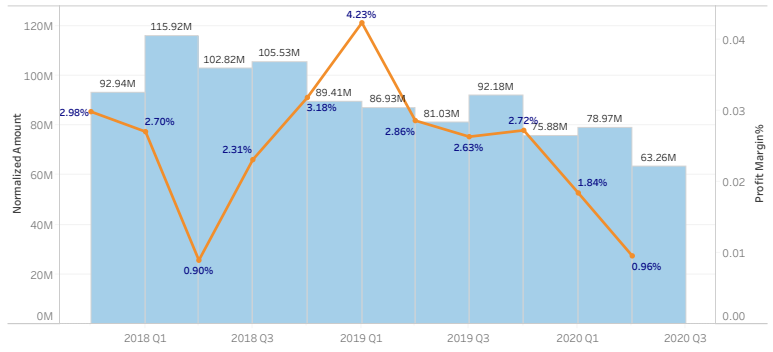
Revenue by Markets



Profit by Markets



Profit Trend



Customer Name	Normalized...	Profit	Profit Marg..
Acclaimed Stores	21,196,727	321,095	1.51%
All-Out	6,068,432	154,730	2.55%
Atlas Stores	16,666,713	295,896	1.78%
Control	31,771,997	825,928	2.60%
Electricalsara Stores	413,333,588	9,307,899	2.25%
Electricalsbea Stores	336,367	2,748	0.82%
Electricalslance Stores	1,868,461	-37,487	-2.01%
Electricalslytical	49,644,189	1,688,260	3.40%
Electricalsociety	17,489,935	724,632	4.14%
Electricalsopedia Stores	10,281,203	329,932	3.21%
Electricalsquipo Stores	1,330,361	87,623	6.59%
Elite	4,837,239	212,317	4.39%
Epic Stores	18,750,440	329,118	1.76%
Excel Stores	49,115,620	679,991	1.38%
Expression	430,368	15,086	3.51%
Flawless Stores	9,156,412	314,033	3.43%

