

DIABETES ANALYSIS REPORT

TOTAL WOMENS

768

AVG AGE

33.24

AVG GLUCOSE
WITH DIABETES

120.89

AVG BMI WITH
DIABETES

31.99

AVG INSULIN
WITH DIABETES

79.80

Diabetes Outcome

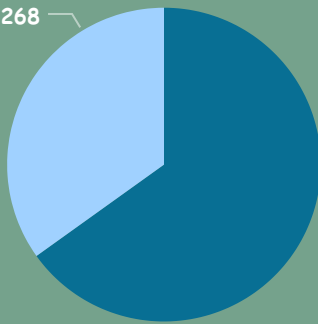
Select all

Diabetes

No Diabetes

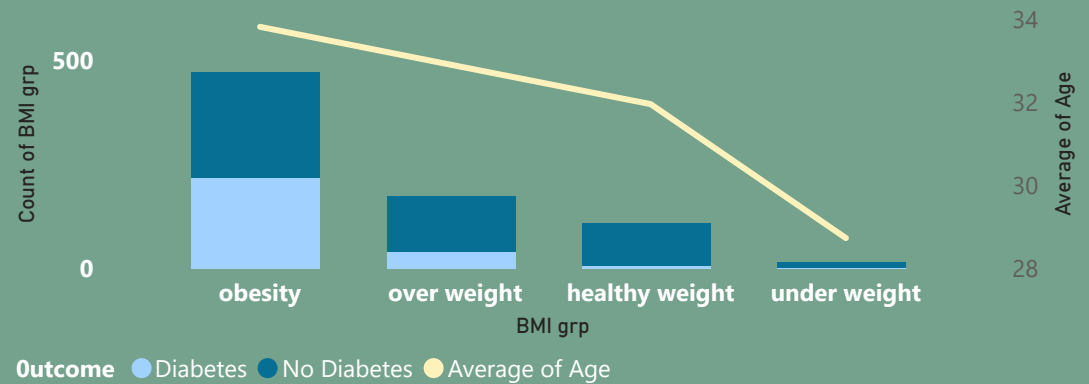
DIABETES

Diabetes 268



No Diabetes 500

AVG AGE AND WEIDGT STATUS BY DIABETES OUTCOME

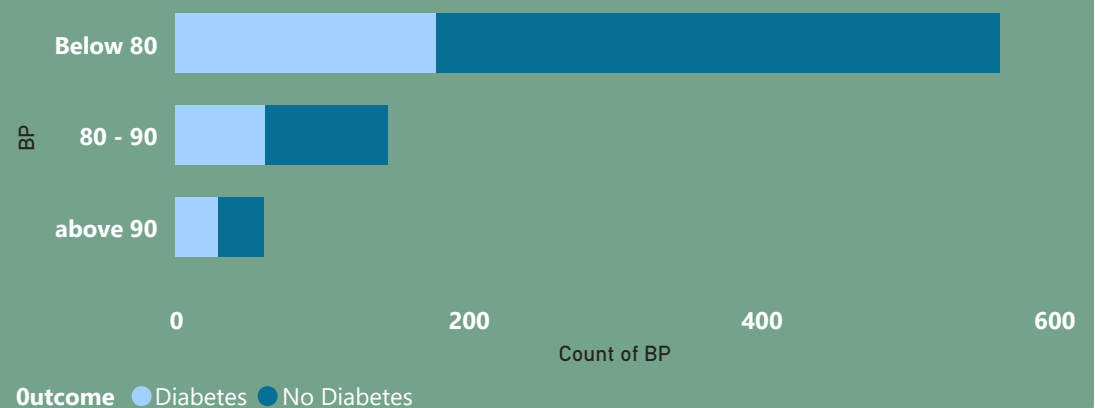


AGE GROUP WITH DIABETES

age grp Count of Outcome Sum of Outcome

21 - 40	574	166
41 - 60	167	95
above 60	27	7
Total	768	268

DIABETES OUTCOME BY BLOOD PRESSURE



AVG DPF WITH
DIABETES

0.47

AVG SKIN
THICKNESS
WITH DIABETES

20.54

AVG BLOOD
PRESSURE WITH
DIABETES

69.11

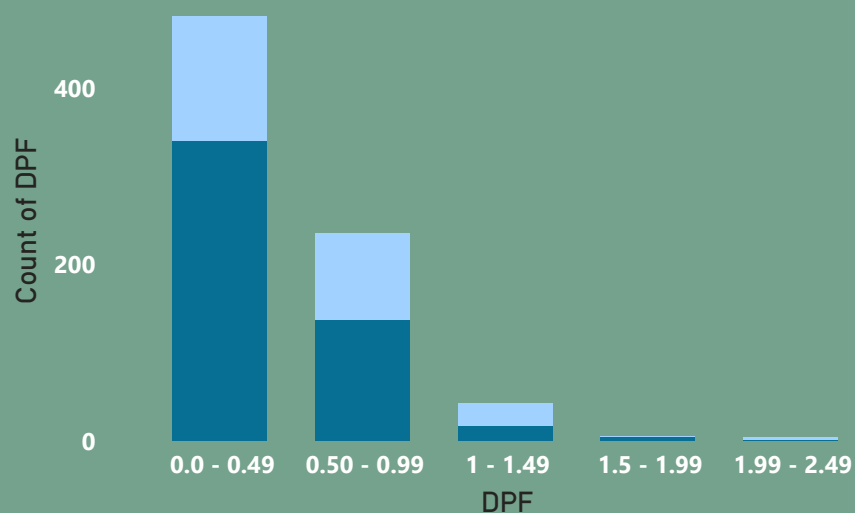
Diabetes Outcome

Select all

Diabetes

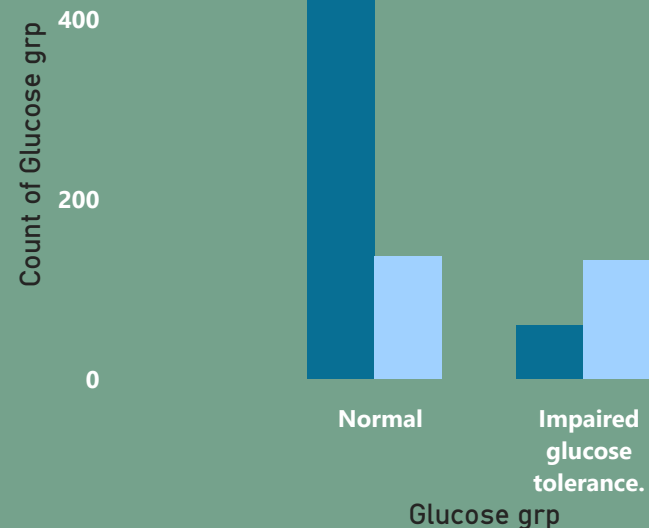
No Diabetes

DBFUNCTION AND DIABETES OUTCOME



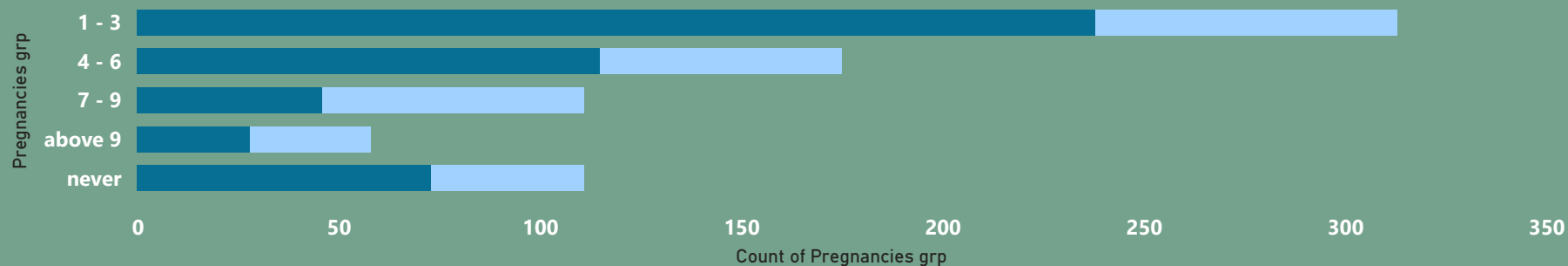
Outcome ● No Diabetes ● Diabetes

GLUCOSE ABD DIABETES OUTCOME



Outcome ● No Diabetes ● Diabetes

PREGNANCIES AND DIABETES OUTCOME



Outcome ● No Diabetes ● Diabetes