

Segregation of the views:

1. Overall

- Ride Volume Over Time
- Booking Status Breakdown

2. Vehicle Type

- Top 5 Vehicle Types by Ride Distance

3. Revenue

- Revenue by Payment Method
- Top 5 Customers by Total Booking Value
- Ride Distance Distribution Per Day

4. Cancellation

- Cancelled Rides Reasons (Customer)
- cancelled Rides Reasons(Drivers)

5. Ratings

- Driver Ratings
- Customer Ratings



Overall



Vehicle Type



Revenue



Cancellation



Ratings

Date

7/1/2024

7/31/2024

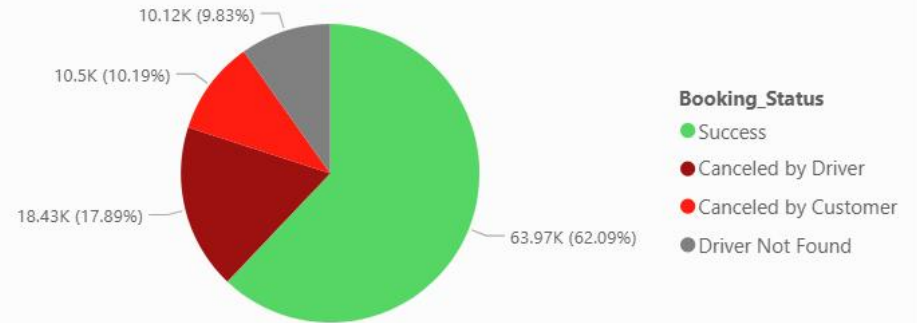
Total Bookings

103024

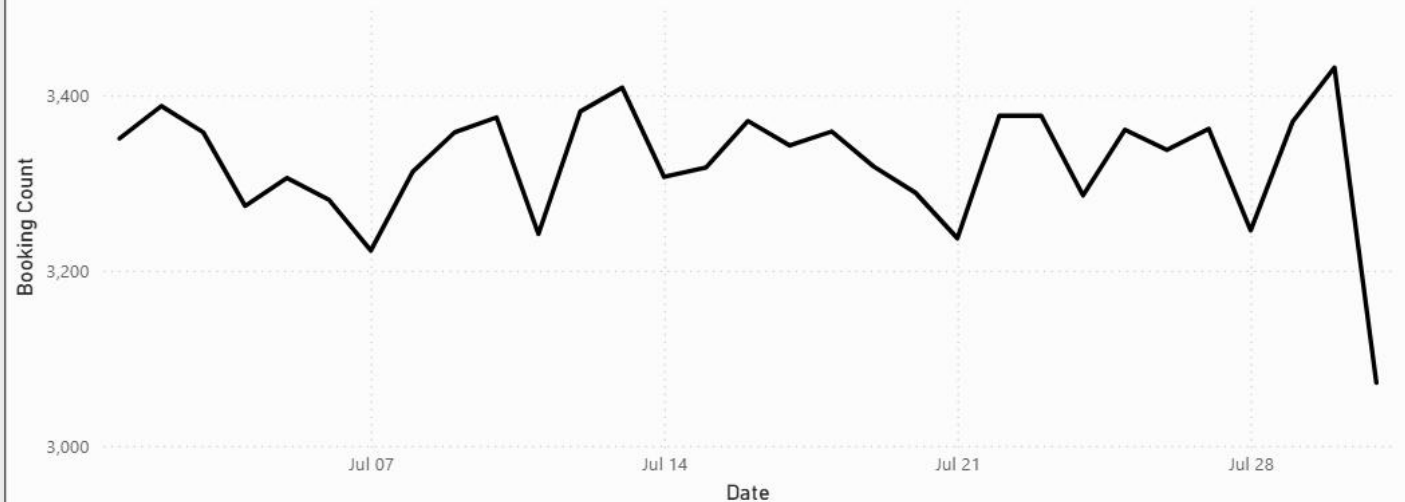
Total Revenue

35.1M

Booking Status Breakdown



Ride Volume Overtime





Overall



Vehicle Type



Revenue



Cancellation



Ratings

7/1/2024



7/31/2024



Vehicle Type	Total Booking Value	Success Booking Value	Avg. Distance Travelled	Total Distance Travelled
 Prime Sedan	8.30M	5.22M	25.01	234.54K
 Prime SUV	7.93M	4.88M	24.88	223.85K
 Prime Plus	8.05M	5.02M	25.03	227.19K
 Mini	7.99M	4.89M	24.98	225.70K
 Auto	8.09M	5.05M	10.04	92.04K
 Bike	7.99M	4.97M	24.93	227.75K
 E-Bike	8.18M	5.05M	25.15	230.84K



Overall



Vehicle Type



Revenue

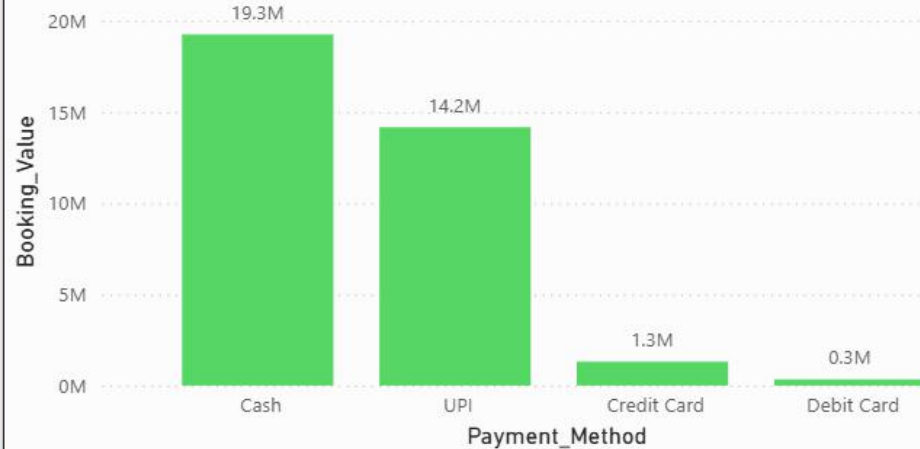


Cancellation



Ratings

Revenue by Payment method



Date

7/1/2024



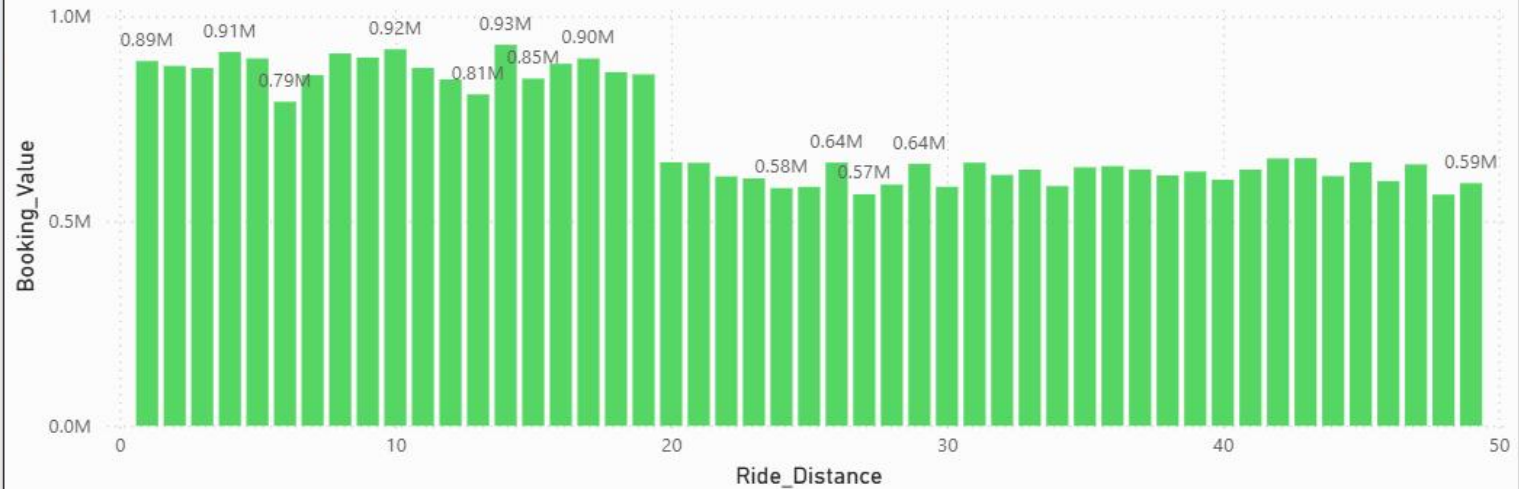
7/31/2024



Top 5 Customers

Booking_ID	Sum of Booking_Value
CNR1694595670	2998
CNR3386168975	2998
CNR3706593104	2999
CNR4371152749	2999
CNR5258682402	2998
CNR6153342532	2998
Total	32981

Revenue by Ride Distance





Overall



Vehicle Type



Revenue



Cancellation



Ratings

Date

7/1/2024



7/31/2024



Total Bookings

103024

Successful Bookings

63967

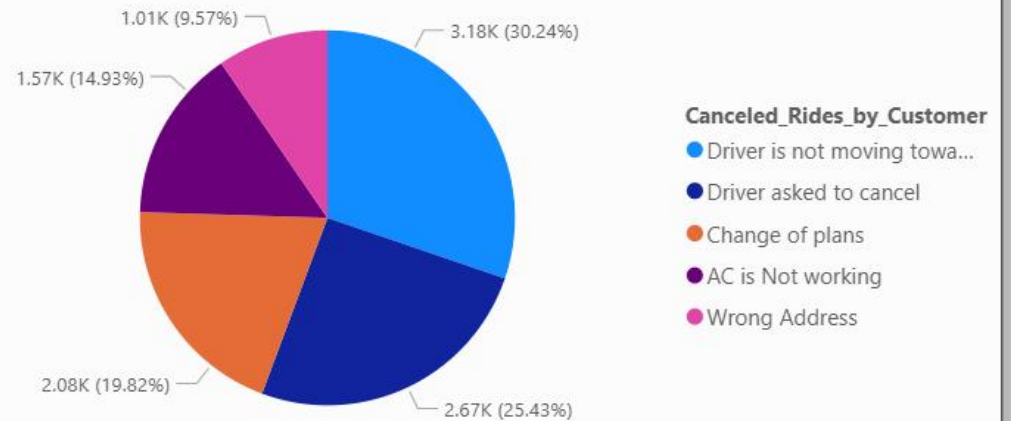
Cancelled Bookings

28933

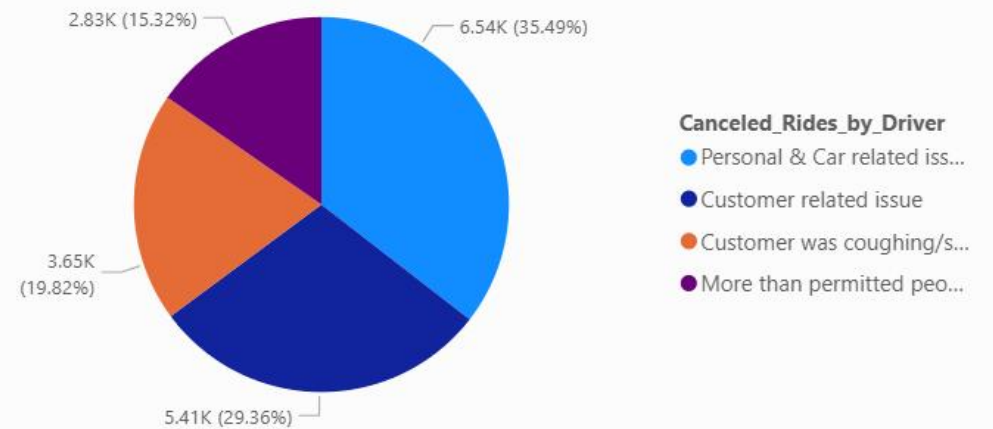
Cancelled Rate

28.08%

Cancel Rides By Customers



Cancel Rides By Riders





Overall



Vehicle Type



Revenue



Cancellation



Ratings

Date

7/1/2024



7/31/2024



Drivers Ratings

Prime Sedan	Prime SUV	Prime Plus	Mini	Auto	Bike	E-Bike
3.99	4.01	4.00	3.99	4.00	3.98	4.01

Customer Ratings

Prime Sedan	Prime SUV	Prime Plus	Mini	Auto	Bike	E-Bike
4.00	4.00	4.01	4.00	4.00	3.99	3.99