

# GURUSAI ECOMMERCE SALES DASHBOARD

438K

Sum of Amount

37K

Sum of Profit

5615

Sum of Quantity

121K

Sum of AOV

Quarter

Qtr 1

Qtr 2

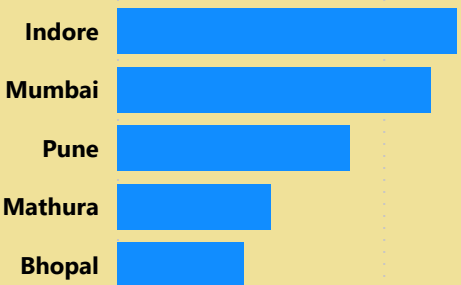
Qtr 3

Qtr 4

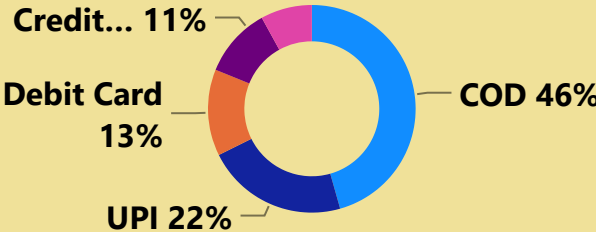
State

All

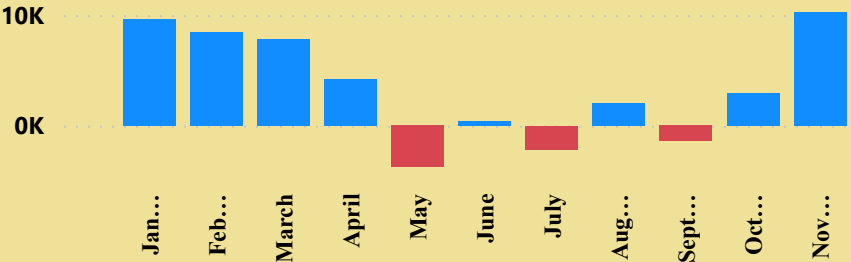
## Sum of Amount by City



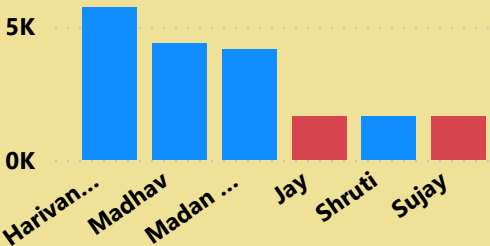
## Count of Category by PaymentMode



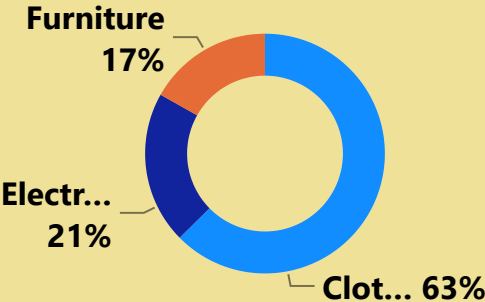
## Profit by Month



## Sum of Amount by CustomerName



## Sum of Quantity by Category



## Sum of Profit by Sub-Category

