

Finance Dashboard

\$12.07K

Total income

62%

Expense %

12%

Savings %

\$608

Total Savings

Year

2018

2019

2020

2021

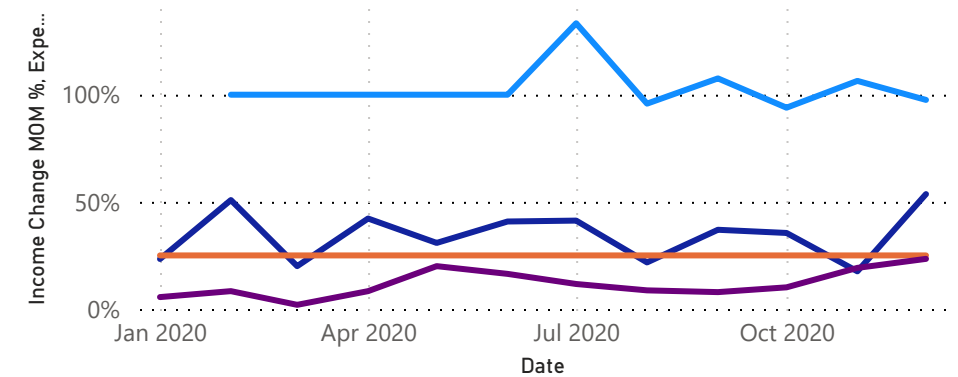
Date, Year

Jan 20

Feb 20

DO I SPEND /ACCORDING TO WHAT I EARN?

Income Change MOM % Expense % Savings target Savings %



All time

\$5.04K

35%

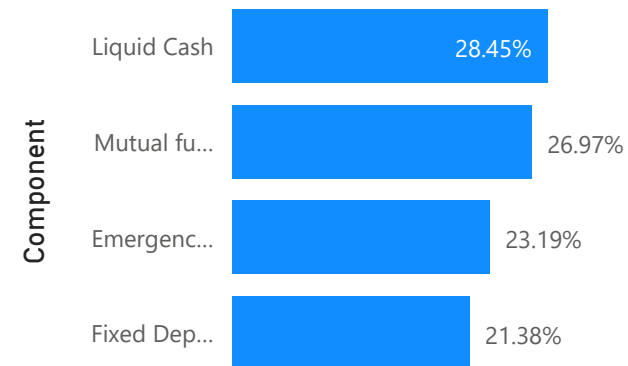
12%

\$608

Net worth

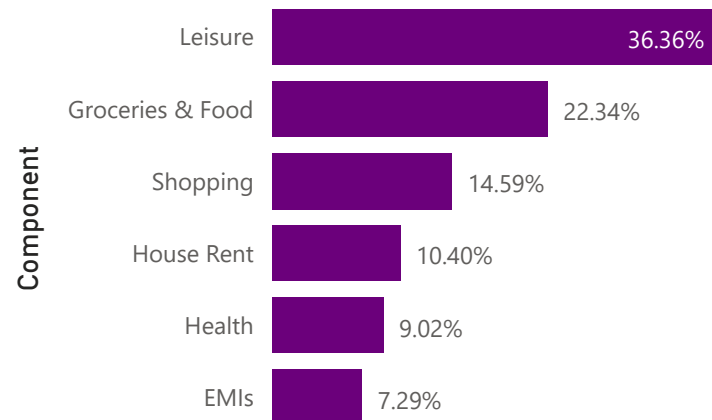
Where /How do i Save?

%GT Total Savings and Total income by Component



%GT Total Savings

%GT Total Expense by Component



%GT Total Expense

Detailed

Type	2020	Total
Income	\$5,038	\$5,038
Salary	\$4,352	\$4,352
Source 2	\$686	\$686
Savings	\$608	\$608
Emergency Fund	\$141	\$141
Fixed Deposit	\$130	\$130
Liquid Cash	\$173	\$173
Mutual funds	\$164	\$164
Expense	\$1,741	\$1,741
EMIs	\$127	\$127
Groceries & Food	\$389	\$389
Total	\$7,387	\$7,387