

# Credit Card Transaction Report

Q4

Q3

Q2

Q1

week\_start\_date

All

Revenue

57M

Total Interest

46M

Amount

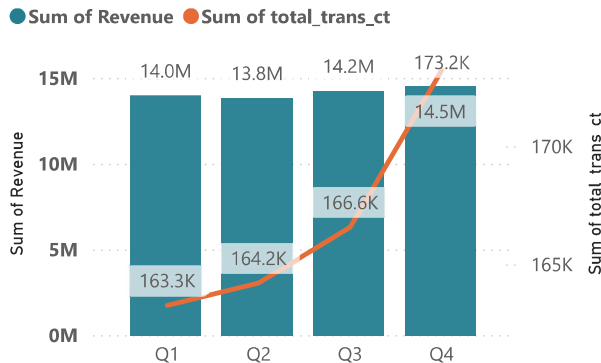
8M

Count

667K

card_category	Sum of Revenue	Sum of total_trans_amt	Sum of interest_earned
Blue	47188612	37840749	6614173
Gold	2533682	2091362	384755
Platinum	1135608	953314	161629
Silver	5659109	4647596	821923
Total	56517011	45533021	7982480

## QTR Revenue and total trans count



F

M

Gold

Silver

Blue

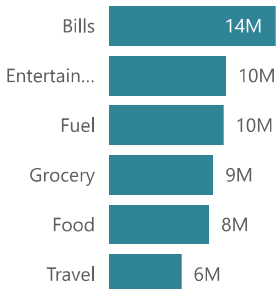
Platinum

Low

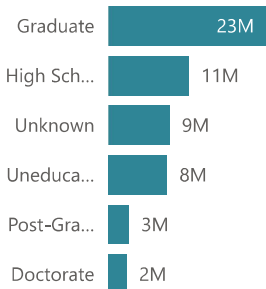
Med

High

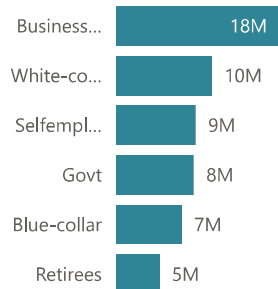
## Revenue by expenditure



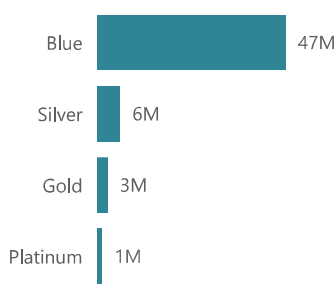
## Revenue by education level



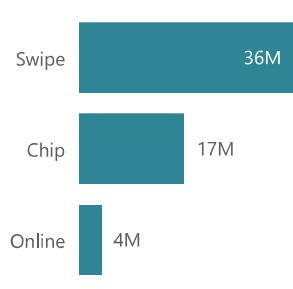
## Revenue by customer job



## Revenue by card category



## Revenue by use-chip type



# Credit Card Customer Report

Q4

Q3

Q2

Q1

week\_start\_date

All

Revenue

57M

Total Interest

8M

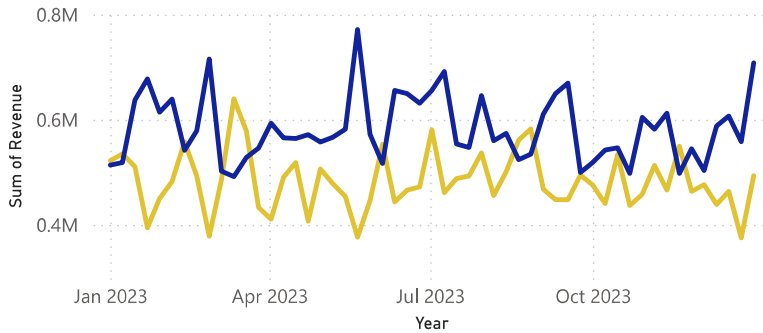
Income

588M


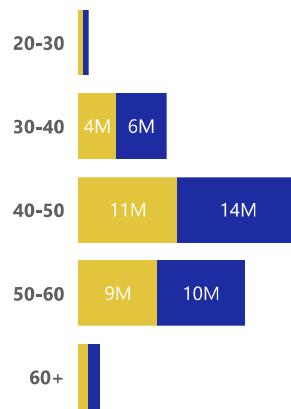
CSS

3.19

Revenue by week



Revenue by age group



Swipe

Online

Chip

Gold

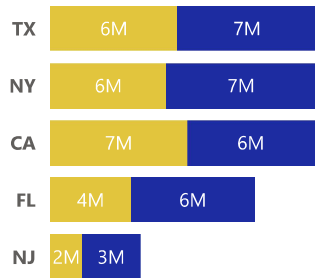
Silver

Blue

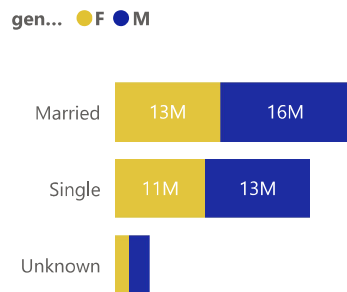
Platinum

customer_job	Sum of Revenue	Sum of interest_earned	Sum of income
Blue-collar	7040606	967751	73516911
Businessman	17697472	2584604	190350431
Govt	8335534	1182231	90834727
Retirees	4617448	641692	49619308
Selfemployed	8542826	1141510	77659931
<b>Total</b>	<b>56517011</b>	<b>7982480</b>	<b>587599783</b>

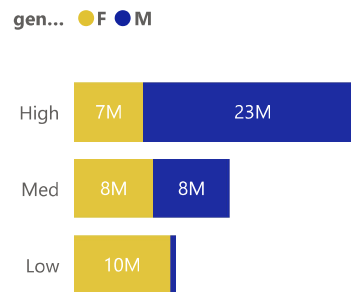
Top 5 states



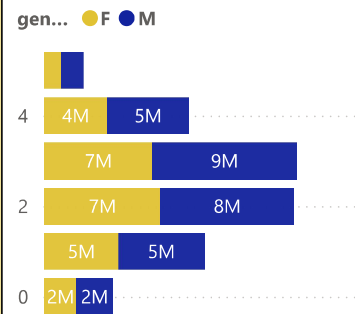
Revenue by marital status



Revenue by income group



Revenue by dependency



Revenue by Education level

