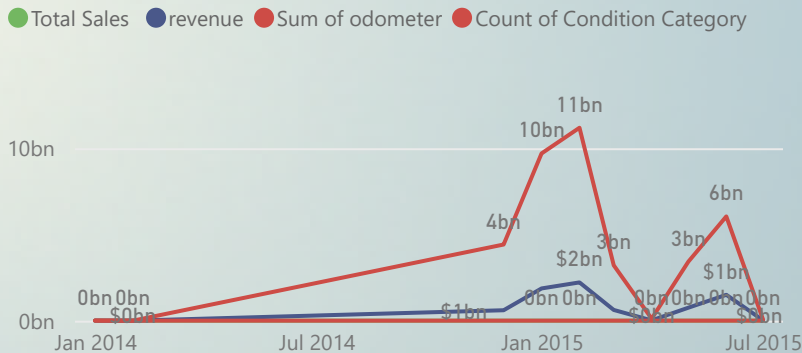


Car Market Dynamics Report



Sales, revenue and odometer by date



2004

2015



state

All

make

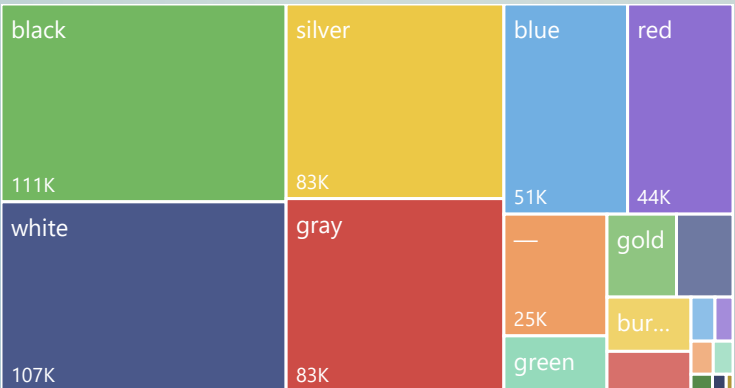
All

make	model	revenue	Avg Sale Price
Ford	F-150	\$272,669,759	18,832.09
Nissan	Altima	\$220,986,008	11,421.06
Ford	Escape	\$165,966,502	13,954.97
Ford	Fusion	\$159,912,520	12,353.23
Infiniti	G Sedan	\$147,918,806	19,943.21
Ford	Explorer	\$140,504,119	18,061.98
Toyota	Camry	\$140,259,583	11,176.95
BMW	3 Series	\$137,906,230	16,809.63
Ford	Edge	\$110,867,719	18,743.49
Chevrolet	Silverado 1500	\$107,318,746	16,868.71
Ford	Focus	\$96,859,526	9,314.31
Mercedes-Benz	C-Class	\$95,178,932	17,635.53
Total		\$7,606,367,587	13,611.36

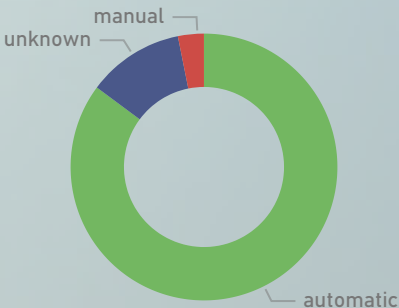
Revenue

\$7.61bn

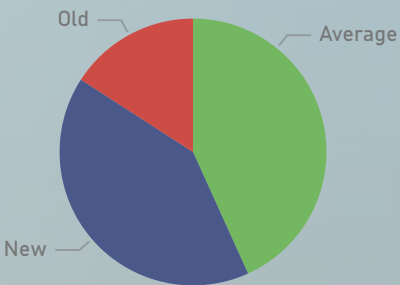
Sales by color



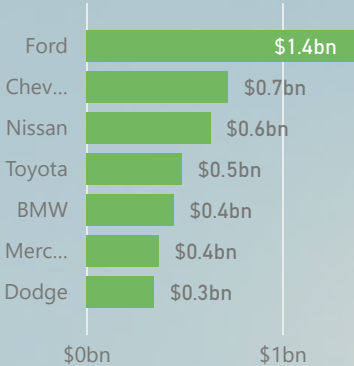
Sales by transmission



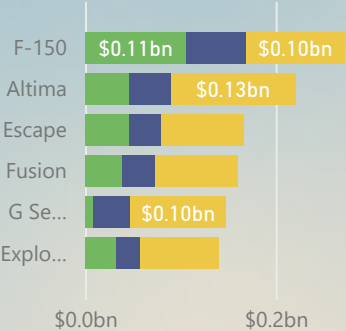
revenue by Condition



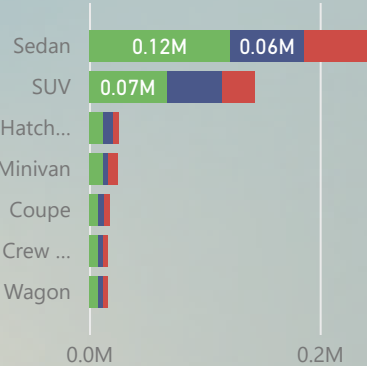
revenue by make



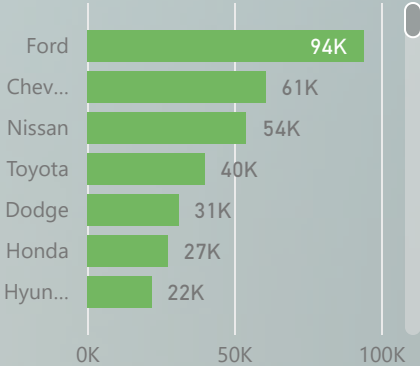
revenue by model and Mileage Category



Sales by body and Condition



Sales by make and Mileage Cat



Sales by model and Mileage Cat

