

Credit Card Transaction Report

Total Revenue
55M

Total Interest
7.8M

Transaction Amt
45M

Transaction Count
656K

Q1

Q2

Q3

Q4

Blue

Gold

Platinum

Silver

Age Group

20-30

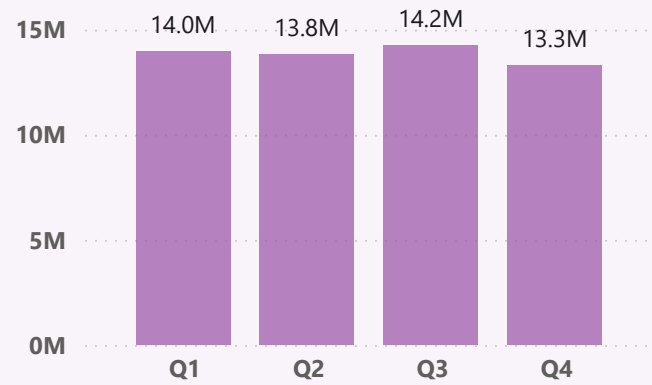
30-40

40-50

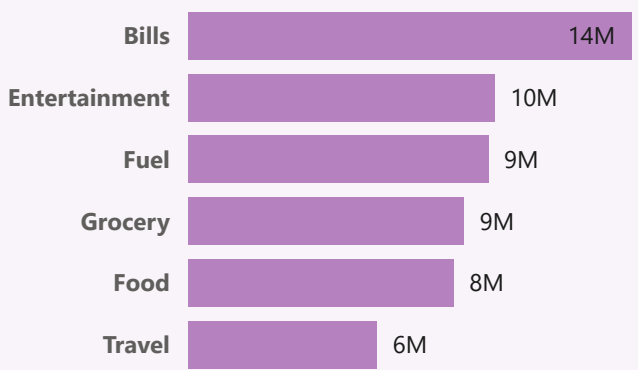
50-60

60+

Revenue by Quarter



Revenue by Expenditure type



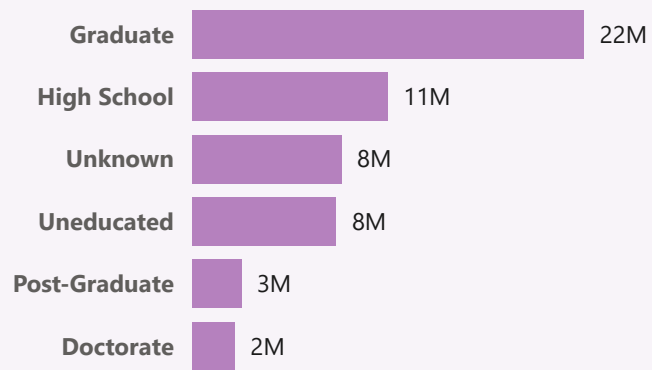
F

M

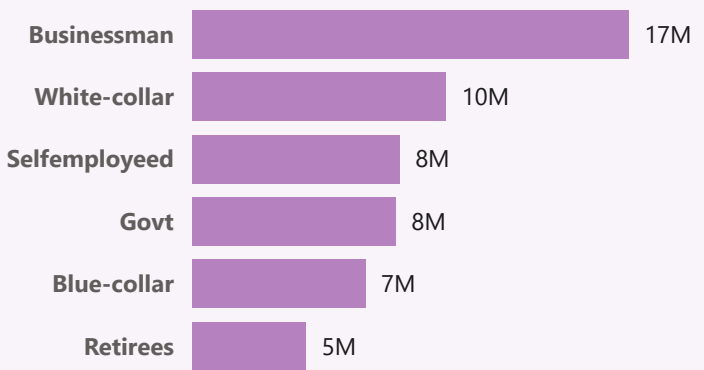
Date

All

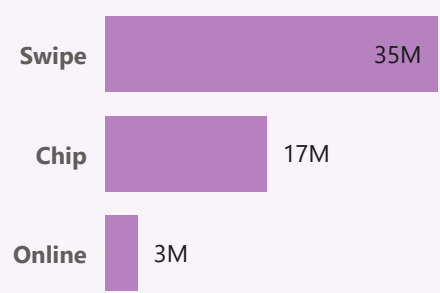
Revenue by Education



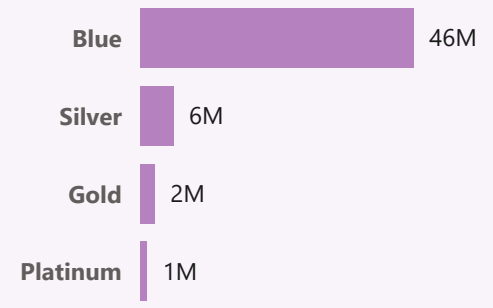
Revenue by Job type



Revenue by Use Chip



Revenue by Card Category



Card_Category	Sum of Reneuve	Sum of Total_Trans_Amt	Sum of Interest_Earned
Blue	46139398	36957875	64,95,887.74
Silver	5586332	4586746	8,12,081.28
Gold	2454072	2024078	3,73,784.16
Platinum	1135608	953314	1,61,629.05
Total	55315410	44522013	78,43,382.23