





...



INFO

Shows some aviation abbreviations used in project and some important points related to dataset.



HOME



ARRIVAL OTP

This Power BI dashboard for arrival flights provides an at-a-glance view of critical data insights for decision-making, monitoring, and operational efficiency. It visualizes key metrics and trends related to flights, passengers, and performance.



DEPARTURE OTP

This Power BI dashboard for departure flights provides an at-a-glance view of critical data insights for decision-making, monitoring, and operational efficiency. It visualizes key metrics and trends related to flights, passengers, and performance.



INFO



DATASET:-

- Dataset used is a dummy dataset of Ratnagiri Airport.
- Dataset is used of flight operations happened in April 2023.
- In arrival sheet the dataset is of flights that landed from 01/04/2023 to 30/04/2023.
- In departure sheet the dataset is of flights that landed from 01/04/2023 to 30/04/2023.

ABBREVIATIONS:-

D/I

D-DOMESTIC SECTOR
I-INTERNATIONAL SECTOR

TOP OPERATING SECTORS

DEL-DELHI	DXB -DUBAI
BLR-BANGLORE	AUH -ABU DHABI
GOI- GOA	MCT -MUSCUT
AMD-AHEMADABAD	SIN -SINGAPORE
MAA-CHENNAI	KWI -KUWAIT
HYD-HYDERABAD	LHR -LONON
CCU-KOLKATA	DOH -DOHA
NAG-NAGPUR	JED -JEDDHA
COK-COCHIN	ADD -ADDIS ABIBA
IXC-CHANDIGARH	BAH -BEHRIN
JAI-JAIPUR	BKK -BANKOJK
	IST -ISTANBUL
	RUH -RHIYADH
	SHJ -SHARJAH

QUALIFIERS

S- SCHEDULE FLIGHTS
N-NON SCHEDULE FLIGHTS
M-MILITERY FLIGHT
F-FREIGHTER (CARGO) FLIGHT
FN-FREIGHTER (CARGO) NON SCHEDULE FLIGHTS

ON TIME PERFORMANCE VISUALIZATION OF ARRIVAL FLIGHTS



115

TOTAL MOVEMENTS

20.87%

DELAYED FLIGHTS %

10.43%

ONTIME FLIGHTS %

68.70%

EARLY FLIGHTS %

Airline Name

All

QUALIFIER

All

DATE

1

4

7

10

13

16

2

5

8

11

14

17

3

6

9

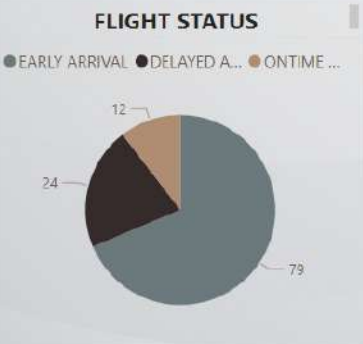
12

15

18

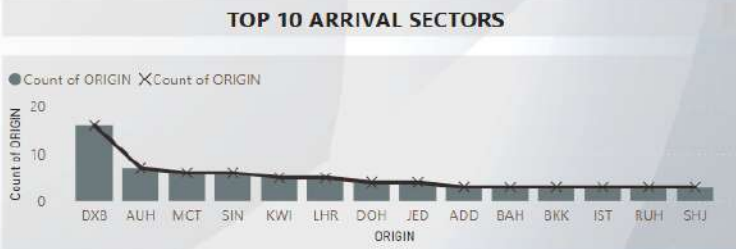
TOTAL ARRIVAL OTP

79.13%



ARR MOVEMENTS BY AIRLINE

Airline Name	Count of AIRLINE CODE
Air Canada	18
Avianca	15
Aeromexico	10
Emirates	5
Singapore Airlines	4
Air DO	2



ON TIME PERFORMANCE VISUALIZATION OF ARRIVAL FLIGHTS



449

TOTAL MOVEMENTS

15.81%

DELAYED FLIGHTS %

34.97%

ONTIME FLIGHTS %

49.22%

EARLY FLIGHTS %

TOTAL DEPARTURE OTP

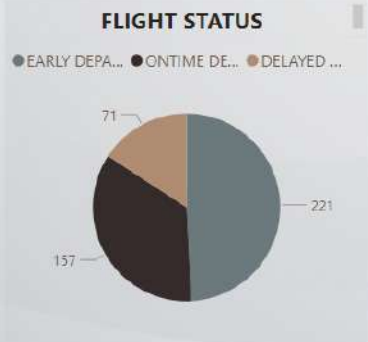
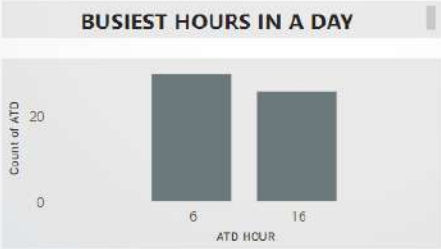
84.19%

D

87.05%

I

75.86%



DEP MOVEMENTS BY AIRLINE

Airline Name	Count of AIRLINE CODES
Air Canada	151
Avianca	66
Aeromexico	60
Air DO	21
Emirates	5
Singapore Airlines	3

Airline Name

Day

QUALIFIER

D/I

1

4

7

10

13

16

2

5

8

11

14

17

3

6

9

12

15

18

