

PIZZA DASHBOARD

April

First Month

1bn

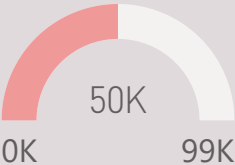
Sum of pizza_id

All

365

Count of Year

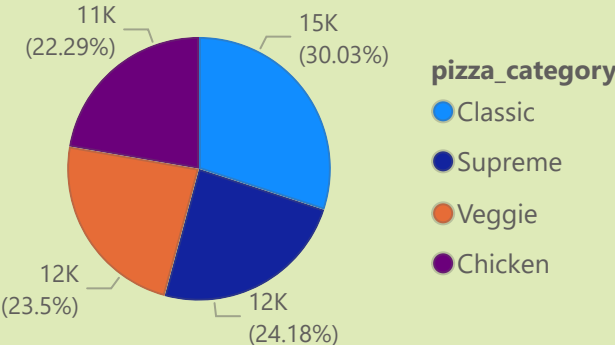
Sum of quantity



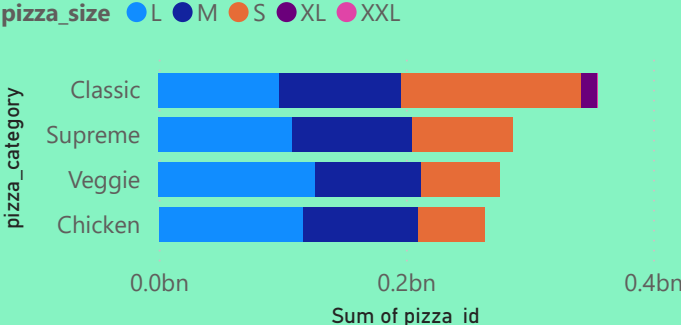
pizza_size	Sum of unit_price	Year	Quarter	Month	Day
L	2,244.55	2015	Qtr 4	November	27
L	1,905.20	2015	Qtr 4	November	26
L	1,855.75	2015	Qtr 4	October	15
L	1,849.10	2015	Qtr 3	July	4
L	1,622.35	2015	Qtr 2	May	8
L	1,540.45	2015	Qtr 1	February	27
L	1,535.55	2015	Qtr 1	March	31
L	1,530.95	2015	Qtr 3	September	4
L	1,528.65	2015	Qtr 4	November	6
L	1,507.30	2015	Qtr 2	May	15
L	1,489.65	2015	Qtr 2	May	29
L	1,471.00	2015	Qtr 1	February	1
M	1,471.00	2015	Qtr 4	November	26
L	1,470.00	2015	Qtr 3	July	24
L	1,464.15	2015	Qtr 1	January	2
L	1,452.85	2015	Qtr 3	July	3
L	1,445.50	2015	Qtr 3	July	17
L	1,419.10	2015	Qtr 1	January	1
M	1,415.50	2015	Qtr 4	October	15

Total 8,01,944.70

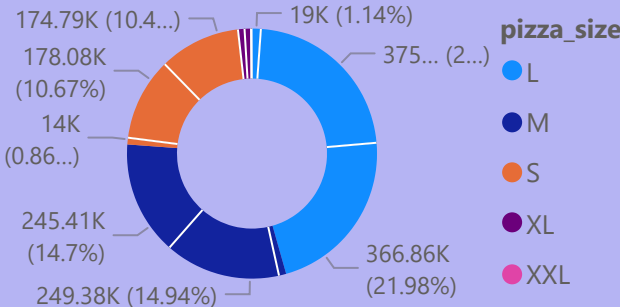
Sum of quantity by pizza_category



Sum of pizza_id, Sum of total_price and Sum of quantity by pizza_category and pizza_size



Sum of quantity, Sum of total_price and Sum of unit_price by pizza_size



Sum of quantity, Sum of total_price and Sum of unit_price by pizza_size

