

SUPER STORE PROFIT DASHBOARD - BY Rushi Patil

- ☐ Alabama
- ☐ Arizona
- ☐ Arkansas
- ☐ California
- ☐ Colorado
- ☐ Connecticut
- ☐ Delaware
- ☐ District of Colum...
- ☐ Florida
- ☐ Georgia
- ☐ Idaho
- ☐ Illinois
- ☐ Indiana
- ☐ Iowa
- ☐ Kansas
- ☐ Kentucky
- ☐ Louisiana

2.30M

Sum of Sales

286.40K

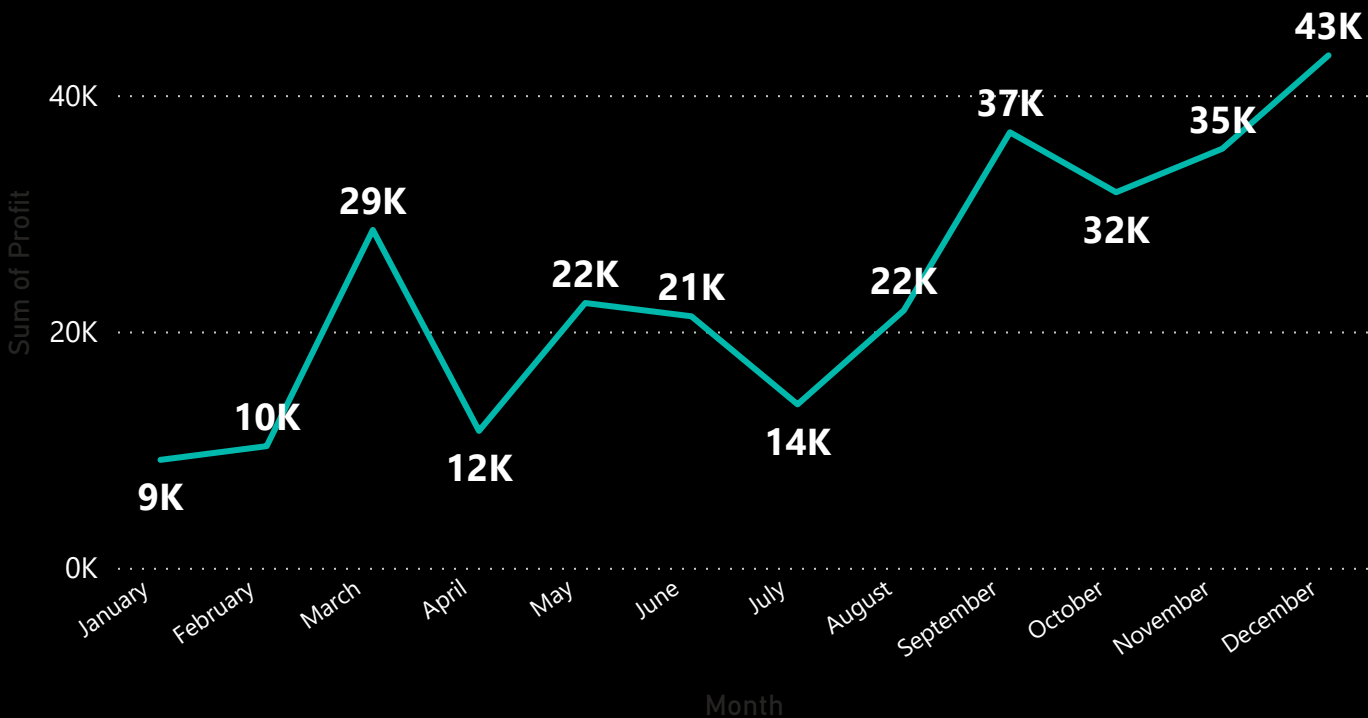
Sum of Profit

38K

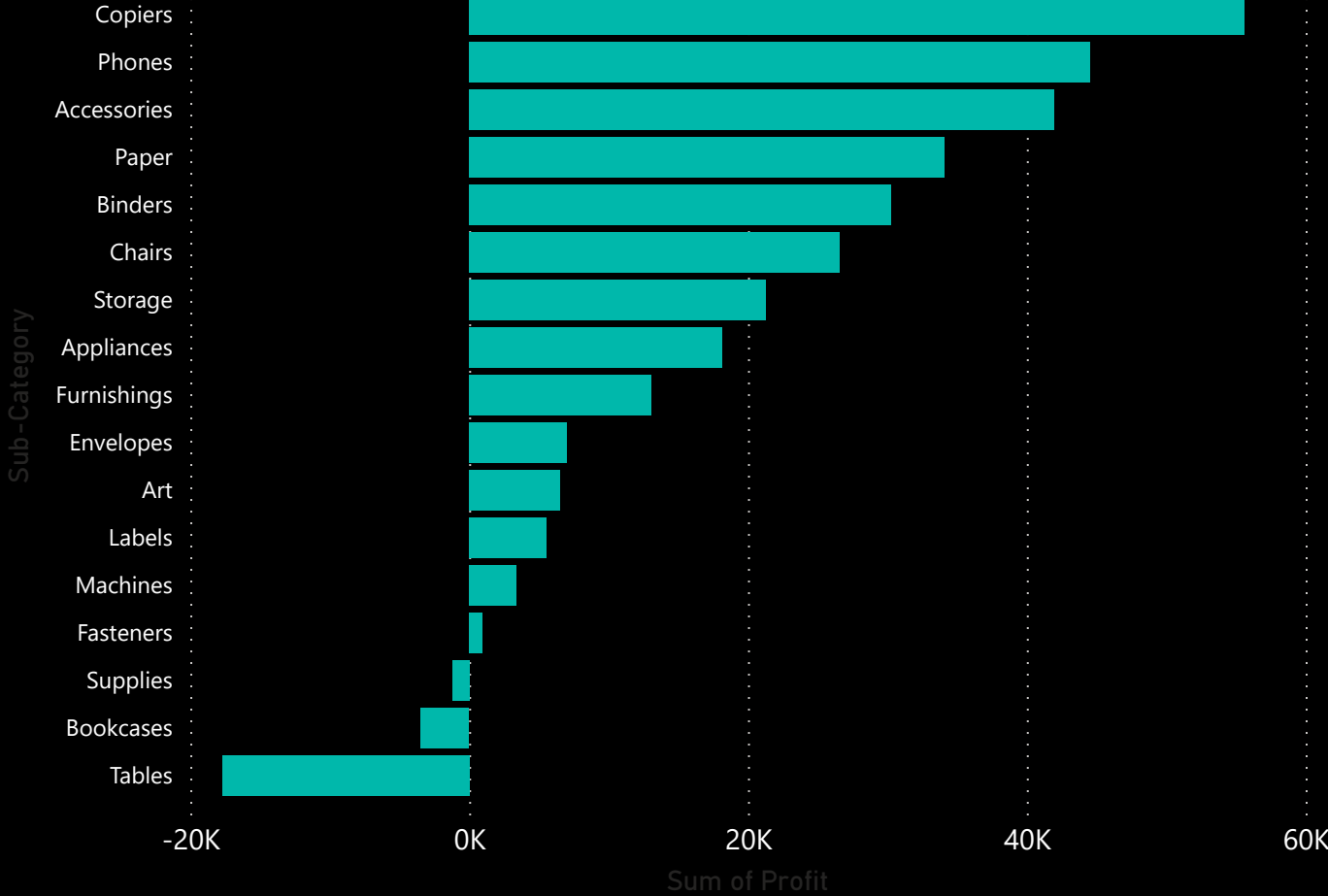
Sum of Quantity

Sub-Category	Central	East	South	West	Total
Tables	39,154.97	39,139.81	43,916.19	84,754.56	206,965.53
Supplies	9,467.37	10,760.12	8,318.93	18,127.12	46,673.54
Storage	45,930.11	71,612.58	35,768.06	70,532.85	223,843.61
Phones	72,403.28	100,614.98	58,304.44	98,684.35	330,007.05
Paper	17,491.90	20,172.60	14,150.98	26,663.72	78,479.21
Machines	26,797.38	66,106.17	53,890.96	42,444.12	189,238.63
Labels	2,451.47	2,602.93	2,353.18	5,078.73	12,486.31
Furnishings	15,254.37	29,071.38	17,306.68	30,072.73	91,705.16
Fasteners	778.03	819.72	503.32	923.22	3,024.28
Envelopes	4,636.87	4,375.87	3,345.56	4,118.10	16,476.40
Copiers	37,259.57	53,219.46	9,299.76	49,749.24	149,528.03
Chairs	85,230.65	96,260.68	45,176.45	101,781.33	328,449.10
Bookcases	24,157.18	43,819.33	10,899.36	36,004.12	114,880.00
Binders	56,923.28	53,498.00	37,030.34	55,961.11	203,412.73
Art	5,765.34	7,485.76	4,655.62	9,212.07	27,118.79
Total	501,239.89	678,781.24	391,721.91	725,457.82	2,297,200.86

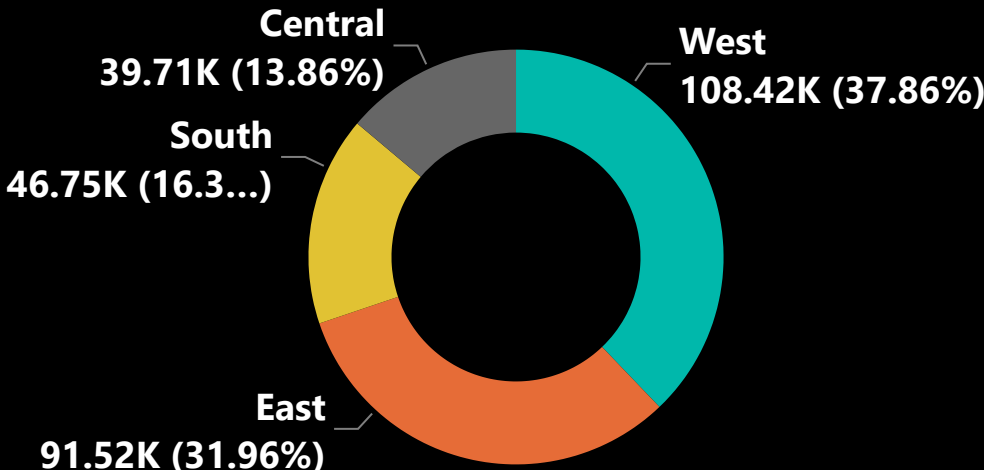
Profit by Month



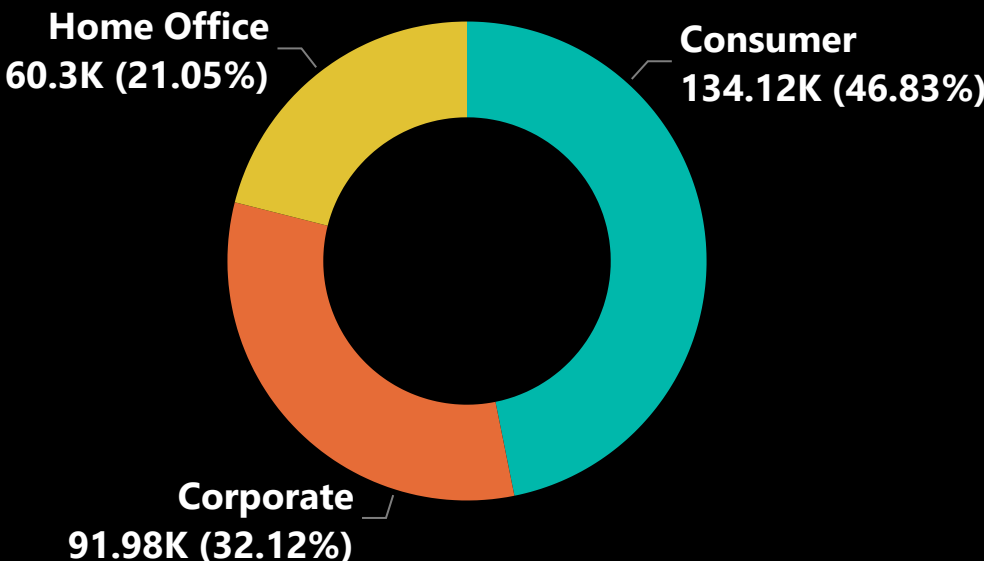
Profit by Sub-Category



Profit by Region



Profit by Segment



Profit by Category

