

## Step wise procedure to make Exam Fees Payment on “SBI Collect” Online Payment Portal

Step 1) Go to - <https://www.onlinesbi.com/sbicollect/icollecthome.htm>

Welcome to State Bank of India | Inbox (965) - mplaycoll... | Dr. Babasaheb Ambedkar... | State Bank Collect | Downloads | New Tab

onlinesbi.com/sbicollect/icollecthome.htm

Goto this page or Search it on Google "SBI collect"

SBI

Products & Services Know More

STATE BANK COLLECT  
A MULTI-MODAL PAYMENT PORTAL

DISCLAIMER CLAUSE

Terms Used

- Corporate Customer: Firm/Company/Institution (F/C/I) collecting payment from their beneficiaries.
- User: The beneficiary making a payment to F/C/I for the services/goods availed.
- Bank shall not be responsible, in any way, for the quality or merchantability of any product/merchandise or any of the services related thereto, whatsoever, offered to the User by the Corporate Customer. Any disputes regarding the same or delivery of the Service or otherwise will be settled between Corporate Customer and the User and Bank shall not be a party to any such dispute. Any request for refund by the User on any grounds whatsoever should be taken up directly with the Corporate Customer and the Bank will not be concerned with such a request.
- Bank takes no responsibility in respect of the services provided and User shall not be entitled to make any claim against the Bank for deficiency in the services provided by the Corporate Customer.
- The User shall not publish, display, upload or transmit any information prohibited under Rule 3(2) of the Information Technology (Intermediaries guidelines) Rules, 2011.
- In case of non-compliance of the terms and conditions of usage by the User, the Bank has the right to immediately terminate the access or usage rights of the User to the computer resource of the Bank and remove the non-compliant information.

☒ I have read and accepted the terms and conditions stated above.  
(Click Check Box to proceed for payment.)

Proceed

© State Bank of India Privacy Statement Disclosure Terms of Use

EN PM 01:21 25-06-2020

## Step 2) Go to next page Select the State and Type of Institute

onlinesbi.com/sbcollect/sbclink/displayinstitutiontype.htm

State Bank Collect

State Bank Collect - State Bank Mops

State Bank Collect / State Bank Collect

State Bank Collect 25-Jun-2020 [01:28 PM IST]

Select State and Type of Corporate / Institution

State of Corporate / Institution \* Maharashtra

Type of Corporate / Institution \* Educational Institutions

Go

Select State - Maharashtra

Type of Educational Institution

Mandatory fields are marked with an asterisk (\*)

State Bank Collect is a unique service for paying online to educational institutions, temples, charities and/or any other corporates/institutions who maintain their accounts with the Bank.

© State Bank of India Privacy Statement | Disclosure | Terms of Use

EN PM 01:28 25-06-2020

### Step 3) Select Institute Name

Browser tabs: Welcome to State Com... | Inbox (965) - mplawcolle... | Dr. Babasaheb Ambedka... | State Bank Collect... | Downloads | New Tab

Address bar: onlinesbi.com/sbicollect/payment/listinstitution.htm

Bookmarks: GMAIL | BAMU Digital | DR.Bamu Affiliation | CET CELL | DR. BAMU AC | MP LAW ORG | CET CELL Maha IT | Atom Transaction R... | COLLEGE REG | Other bookmarks

SBI State Bank Collect

State Bank Collect - State Bank Mops

State Bank Collect / State Bank Collect Exit

State Bank Collect 25-Jun-2020 [01:30 PM IST]

Select from Educational Institutions

Educational Institutions Name \* **MANIKCHAND PAHADE LAW COLLEGE**

Submit Back



Mandatory fields are marked with an asterisk (\*)

© State Bank of India Privacy Statement | Disclosure | Terms of Use


Taskbar: Windows logo, File Explorer, Task View, Chrome, Firefox, Edge, Word, PDF, Paint, System tray (EN, PM 01:30, 25-06-2020)

**Select Manikchand Pahade Law College from Drop Box**


## Step 4) Fill payment details



State Bank Collect ▾ State Bank Mops

State Bank Collect / State Bank Collect 

State Bank Collect 25-Jun-2020 [01:37 PM IST]

**MANIKCHAND PAHADE LAW COLLEGE**  
SAMART NAGAR AURANGABAD, , AURANGABAD-431001

Provide details of payment

Select Payment Category \* FEES ▾

NAME OF STUDENT \*

CONTACT NUMBER \*

EMAIL ID \*

STUDENT ID NUMBER \*

CAST CATEGORY \*

COURSE/CLASS \* --Select COURSE/CLASS-- ▾

YEARS/COURSE \* --Select YEARS/COURSE-- ▾

HOSTEL FEES \*

UNIVERSITY EXAM FEES \*

REVALUATION/PHOTOCOPY ANS BOOK \*

REGISTRATION FOR ADMISSION \*


BONAFIDE FEE \*

OTHER FEE \*

Remarks

Please enter your Name, Date of Birth (For Personal Banking) / Incorporation (For Corporate Banking) & Mobile Number.  
This is required to reprint your e-receipt / remittance(PAP) form, if the need arises.

Name \*

Date Of Birth / Incorporation \*  

Mobile Number \*

Email Id

Enter the text as shown in the image \*  2C72E

Submit

Reset

Back

- Mandatory fields are marked with an asterisk (\*)
- The payment structure document if available will contain detailed instructions about the online payment process.
- Date specified(if any) should be in the format of 'ddmmYYYY'. Eg., 02082008
- For Amount fields, only numbers are allowed and for free text fields (mandatory), following special characters are allowed: . / @ - \_ &

© State Bank of India Privacy Statement | Disclosure | Terms of Use

**\*All the details are mandatory  
Fill Zero in Hostel / Revaluation/  
Registration / Bonafide / Other fees**

## Step 5) To Make Online Payment using following payment options

The screenshot displays the State Bank MOPS (Multi Option Payment System) website. The browser's address bar shows the URL [onlinesbi.com/sbicollect/payment/mopspage.htm](https://onlinesbi.com/sbicollect/payment/mopspage.htm). The page features a navigation bar with the State Bank MOPS logo and a 'State Bank Collect' link. Below this, there are three main sections for payment options:

- Net Banking:** Includes 'State Bank of India' (Bank Charges: Rs 11.8) and 'Other Banks Internet Banking' (Bank Charges: Rs 17.7). Both have 'Click Here' buttons.
- Card Payments:** A notice states 'This payment mode is not available between 23:30 hours IST and 00:30 hours IST'. It includes options for 'State Bank ATM-cum-Debit Card' (Bank Charges: --, 'Not Enabled'), 'Other Banks Debit Cards' (Bank Charges: --, 'Not Enabled'), 'Credit Cards' (Bank Charges: Rs 12.98, 'Click Here'), 'Prepaid Card' (Bank Charges: Rs 12.98, 'Click Here'), and 'Foreign Card' (Bank Charges: --, 'Not Enabled').
- Other Payments Modes:** Includes 'SBI Branch' (Bank Charges: Rs 59.0, 'Click Here'), 'NEFT/RTGS' (Bank Charges: Rs 15.0, 'Click Here'), and 'UPI' (Bank Charges: Rs 0.0, 'Click Here'). A notice for UPI states 'UPI is not available between 22:30 hours IST and 23:30 hours IST'.

The Windows taskbar at the bottom shows the time as PM 01:52 on 25-06-2020, along with various application icons.

**\*After Successful online payment please take print out of Payment Receipt for future reference.**