

# ECOMMERCE SALES DASHBOARD

Segment

Consumer

Corporate

Home Office

YTD Sales

\$11.53M ▼ -0.83%

YTD Profit

\$1.34M ▲ 4.50%

YTD Quantity

#107.2K ▼ -7.29%


YTD Profit Margin

11.58% ▲ 5.37%

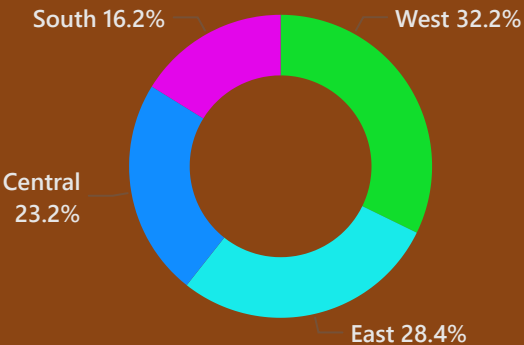
## Sales by Category

Category	YTD Sales	PYTD Sales	YoY Sales	Trend
Furniture	\$2.52M	2.50M	0.73%	▲
Office Supplies	\$6.92M	7.00M	-1.22%	▼
Technology	\$2.10M	2.13M	-1.37%	▼

## Top 5 Products by YTD Sales

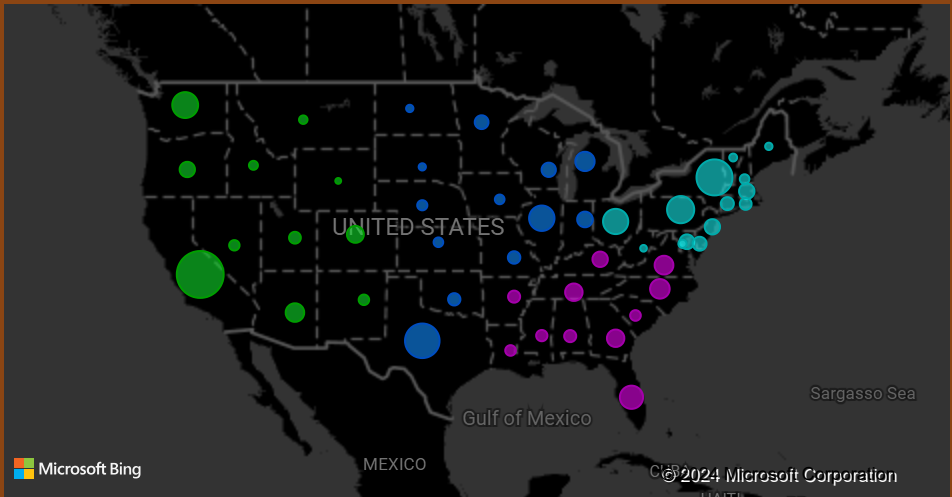


## YTD Sales by Region




## Sales by States

customer\_region ● Central ● East ● South ● West



## Bottom 5 Products by YTD Sales



## YTD Sales by Shipping Time

