

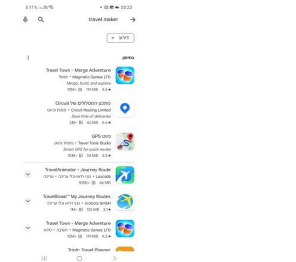











STD “travel maker”

Test Description: smoke test on: Travel maker

Test Purpose: smoke test on travel maker to see if the app shows the weather and the attractions with no bugs and without challenging the app.	
Test Run Information: The Pitzer Attractions additionally works by KM can be searched Attractions from 1,to,10 KM from your location. Tester Name: ruti tarkine Date of Test: 09.04.2024	Prerequisites for this test: Internet, GPS
	Software Versions: 4.0.3 Device: Browser: no Operating System: Android


TEST SCRIPT STEPS/RESULTS				
STE P	TEST STEP/INPUT	EXPECTED RESULTS	ACTUAL RESULTS	PASS /FAIL
“travel maker”				
smoke test- Functionality positive				
1.	Open the app: “חנות play” 	The app:“חנות play” will open	The app opened	PASS





2.	Search: "travel maker"	The app: "travel maker" will find 	Not find the app 	FAIL
3.	Click on the link https://play.google.com/store/apps/details?id=com.evya.Q&pli=1	"play חנות" Will open to download the app: "travel maker"	As expected	PASS
4.	Click on "התקנה"	The app will download	As expected	PASS
5.	Click on "פתיחה"	The app will open and ask you "לתת לאפליקציה "הרשאת גישה למיקום המכשיר"	As expected	PASS
6.	Click on "בזמן השימוש באפליקציה": on	The home page will open	As expected	PASS
7.	Click on "different destination" 	 Search box will open	As expected	PASS
8.	Search "קריית גת"	Drop down will open with options 	As expected	PASS


9.	Select: "קרית גת" israel"	"קרית גת" Will open in map	As expected	PASS
10.	Click on: "show weather" 	The weather in "קרית גת" will show 	As expected	PASS
11.	Click on the attraction button 	Attractions page will open 	As expected	PASS
12.	Click on: "food" 	Restaurants will open on the map	As expected 	PASS
13.	Close the app	The app will close	As expected	PASS

Test Description: sanity test



Test Purpose: sanity test on feature: "attractions" in travel maker to see if the app will show attractions with no bugs .	
Test Run Information: The Attractions additionally works by KM can be searched Attractions from 1,to,10 KM from your location. Tester Name: ruti tarkine Date of Test: 09.04.2024	Prerequisites for this test: internet, GPS
	Software Versions: 4.0.3 Browser: no Operating System: Android




TEST SCRIPT STEPS/RESULTS				
STEP	TEST STEP/INPUT	EXPECTED RESULTS	ACTUAL RESULTS	PASS /FAIL
" attractions "				
sanity test- Functionality positive				
1.	Open the app: "travel maker"	The app will open	As expected	PASS
2.	Click on 	The attractions page will open	As expected	PASS

				
3.	Select: food  Food	Restaurants will open on the map	As expected 	PASS
4.	Click return back	The attractions page will open	As expected	PASS
5.	Select: "Transport"  Transport	message "There is no transport in your area" will show	As expected	PASS
08.	Click return back	The attractions page will open	As expected	PASS
09.	Select "Hotels"	Message "There is no hotels in your area" will show	As expected	PASS
10.	Click return back	The attractions page will open	As expected	PASS
11.	Select "Night-life"	Places of Nightlife will open in map	As expected	PASS
12.	Click return back	The attractions page will open	As expected	PASS


13.	Select "Museums"	Message "There is no museum in your area" will show	As expected	PASS
14.	Click return back	The attractions page will open	As expected	PASS
15.	Select "Historic"	Message " There is no historic in your area" will show	As expected	PASS
16.	Click return back	The attractions page will Return	As expected	PASS
17.	Select Cultural	Places of "Cultural"will open in map	As expected	PASS
18.	Click return back	The attractions page will open	As expected	PASS
19.	Select "Nature"	Message "There is no nature in your area" will show	As expected	PASS
20.	Click return back	The attractions page will open	As expected	PASS
21.	Search food Search Activities	The Map will open places of food 	No response	FAIL




TEST SCRIPT STEPS/RESULTS				
STEP	TEST STEP/INPUT	EXPECTED RESULTS	ACTUAL RESULTS	PASS/ FAIL
" attractions "				
sanity test- Functionality negative on feature: " attractions "				

1.	Open the app "travel maker"	The app will open	The app opened	PASS
2.	Click on 	Will open the attractions page 	As expected	PASS
3.	Search Search Activities 2323	Not responding	As expected	PASS
4.	Search: "fast food" Search Activities	The Map will open with places of food	No response	FAIL
5.	Search again: "fast food "	The Map will open with places of food	The app closed	FAIL
6.	Insert special cartes \$%# in the search box	Not responding	As expected	PASS
7.	Search in hebrew "אוכל"	Not responding	As expected	PASS
8.	Insert emoji in the search box	Not responding	As expected	PASS
9.	Click and Turn off the internet	Message "turn on the internet" will show	The app closed with no message	FAIL
10.	Turn on the internet	the internet turnon	As expected	PASS
11.	Open the app "travel maker"	The app will open	As expected	PASS
12.	Click on 	Will open the attractions page	As expected	PASS

				
13.	Click on 	Drop down will open	As expected	PASS
14.	Select 2 radius of KM	The radius Will choose successfully	As expected	PASS
15.	Click on 	Drop down will open	As expected	PASS
16.	Select 10 radius of KM	The radius Will choose successfully	As expected	PASS
17.	Select "Nature"	Places of nature will be shown 10 kilometers from the my location	A expected	PSSS

**sanity test- GUI + User story
on feature:
"attractions" "search activities"**


1.	open the app "travel maker"	The app will open	As expected	PASS
2.	Click on 	Will open the attractions page	As expected	PASS

				
3.	Click on search activities Search Activities And types	Will show correctly what was typing	See half of what was typed 	FAIL
4.	Click on the button: radius (in KM) Radius (in KM) 1 ▼	drop down will open to down	Drop down opened to up 	FAIL


Test Description: sanity test on: “different destination”



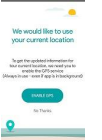

Test Purpose: sanity test on “different destination” to see if the feature show the right results of weather and location .	
Test Run Information: Tester Name: ruti tarkine Date of Test: 09.04.2024	Prerequisites for this test: internet, GPS
	Software Versions: 4.0.3 Browser: no Operating System: Android

TEST SCRIPT STEPS/RESULTS				
STEP	TEST STEP/INPUT	EXPECTED RESULTS	ACTUAL RESULTS	PASS/FAIL
“different destination”				

sanity test- Functionality positive on the feature: "different destination"				
1.	Open the app: "travel maker"	The app will open	As expected	
2.	Click on: "different destination"	Search box will open in map	As expected	PASS
3.	Search "נהריה"	Drop down will open with option to choose	As expected	PASS
4.	Click on "נהריה"	"נהריה" will open in map	As expected	PASS
5.	Click on: "show weather"	The weather in "נהריה" will show	As expected	PASS
6.	Click on the date to see more info 	more info will show	As expected	PASS
7.	Click on: "different destination"	Search box will open	As expected	PASS
8.	Search "מקסיקו"	Drop down will open with option to choose	As expected	PASS
9.	Click on "מקסיקו"	"מקסיקו" will open on map	As expected	PASS
10.	Click on: "show weather"	The weather in "מקסיקו" will show	As expected	PASS
11.	Click on: "different destination"	Search box will open	As expected	PASS
11.	Search "שד לכיש"	Drop down will open with option to choose	As expected	PASS
12.	Click on: "שד לכיש קרית גת"	"שד לכיש קרית גת" will open on map	As expected	PASS


13.	Click on: "show weather"	the weather in "שד לכיש" Will show	As expected	PASS
-----	-----------------------------	---------------------------------------	-------------	------

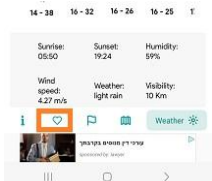
TEST SCRIPT STEPS/RESULTS				
STEP	TEST STEP/INPUT	EXPECTED RESULTS	ACTUAL RESULTS	PAS S/F AIL
"different destination"				
sanity test- Functionality negative				
1.	Open the app: "travel maker"	The app will open	The app opened	PAS S
2.	Click on "different destination"	The search box will open	The search box opened	PAS S
3.	Click on different area in map 	The button move successfully	As expected	PAS S
4.	Click on: "show weather"	The weather will show	The app closed	FAIL
5.	Open the app: "travel maker"	The app will open	The app opened	PAS S
6.	Click on "different destination"	Search box will open on map	Search box opened	PAS S
7.	Turn off the GPS	Message "turn on the GPS"	As expected	PAS S

		will show		
8.	Click on "סגירה"	The message will close	As expected	PAS S
9.	Click on "show weather"	message turn on the GPS will show	Closed the app "travel maker"	FAIL
10.	Open the app: "travel maker"	Message "We would like to use your current location" will show	As expected 	PAS S
11.	Click on: "no thanks"	The app will close	As expected	PAS S
12.	Open the app: "travel maker"	Message "We would like to use your current location" will show	As expected 	PAS S
13.	Click on enable GPS	Message: "לא, תודה" "אישור" will show	As expected	PAS S
14.	Click on "תודה" on	Will closed the app	As expected	PAS S
15.	Open the app "Travel maker"	Message "We would like to use your current location" will show		PAS S



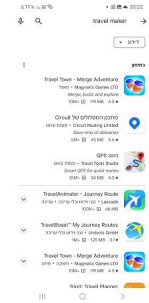
16	Click on "enable GPS"	Message: "לא, תודה" "אישור" will show	As expected	PAS S
17.	Click on "לא תודה"	The app will close	As expected	PAS S
18.	Open the app: "travel maker"	Will show message enable GPS.	As expected	PAS S
19.	Click on enable GPS	Message: "לא, תודה" "אישור" will show	As expected	PAS S
20.	Click on: "אישור"	The app will open	As expected	PAS S
21.	Click on "different destination"	Search box will open in map	Search box opened	PAS S
22.	Search "באר שבע"	drop down will open with option to choose	As expected	PAS S
23.	Select "באר שבע"	"באר שבע" Will select successfully	As expected	PAS S
24.	Turn off the internet on your phone	Stay in map	As expected	PAS S
25.	Click on: "show weather"	Message turn the internet will show	The app closed	FAIL
26.	Open the app "travel maker"	The app won't open	As expected	PAS S
27.	Turn on the internet	The internet will turn	As expected	PAS S
28.	Open the app "travel maker"	The app will open	As expected	PAS S
29.	Click on "different destination"	Search box will open in map	As expected	PAS S

30.	Search "באר שבע"	drop down will open with option to choose	As expected	PASS
31.	Select "באר שבע"	"באר שבע" Will select successfully	As expected	PASS
32.	Click on: "show weather"	The weather in "באר שבע" will show	As expected	PASS

TEST SCRIPT STEPS/RESULTS				
STEP	TEST STEP/INPUT	EXPECTED RESULTS	ACTUAL RESULTS	PASS/FAIL
"favorites"				
sanity test- Functionality positive on the feature favorites				
1.	Open the app: "Travel maker"	The app will open	The app opened	PASS
2.	Click on the heart button 	"קרית גת" will added to favorites	As expected	PASS

3.	Click on favorites button 	The favorites page will open	As expected	PAS S
4.	press long on "Kiryat gat" to delete	message "Are you sure you want to delete kiryat gat?yes/no" will show	As expected	PAS S
5.	select:"yes"	"Kiryat gat" delete from the list of favorites	As expected	PAS S
6.	Click return back	The home page will open	As expected	PAS S
7.	Click on: "Different destination "	search box will open	As expected	PAS S
7.	search "גדרה"	"גדרה" open on the map	As expected	PAS S
8.	Click on "show weather"	the weather in "גדרה" will show	As expected	PAS S
9.	Click on the heart button	"גדרה" will added to favorites	As expected	PAS S
10.	Click on favorites button	the page of favorites will open	As expected	PAS S
11.	Press long on "Gedera"	message "Are you sure you want to delete gedera? yes/no" will show	As expected	PAS S
12.	Select: "yes"	"Gedera" will delete from the favorites list	As expected	PAS S

TEST SCRIPT STEPS/RESULTS				
STEP	TEST STEP/INPUT	EXPECTED RESULTS	ACTUAL RESULTS	PASS /FAIL
"travel maker"				
sanity test - install+uninstall				

1.	Open the app: "חנות" 	The app:"חנות" will open	As expected	PAS S
2.	Search: "travel maker"	The app:"travel maker" will find 	Not Find the app 	FAIL
3.	Click on the link https://play.google.com/store/apps/details?id=com.evya.Q&pli=1	"חנות" Will open to download the app: "travel maker"	As expected	PAS S

4.	Click on "התקנה"	The app will download	As expected	PAS S
5.	Click on "פתיחה"	The app will open and ask you לתת לאפליקציה "הרשאת גישה למיקום המכשיר"	As expected	PAS S
6.	Click on "בזמן השימוש באפליקציה": on	The home page will open	As expected	PAS S
7.	Close the app	The app will close	As expected	PAS S
8.	Press on the app	The app will ask you "הסר" "הוסף בדף הבית" "בחר"	As expected	PAS S
9.	Click on "הסר"	The app will uninstall	As expected	PAS S