

**Power BI is a business analytics service developed by Microsoft that provides interactive visualizations and business intelligence (BI) capabilities with an interface simple enough for end users to create their own reports and dashboards. It allows you to connect to various data sources, transform raw data into meaningful insights, and share those insights across the organization or embed them in your applications or websites. Power BI is primarily used for data visualization, data modeling, and reporting.**

#### **Power BI Platforms :**

**Power BI Desktop:** This is a free standalone application that you can download and install on your computer. It provides a rich set of features for data modeling, analysis, and visualization. You can create interactive reports and dashboards and publish them to the Power BI service.

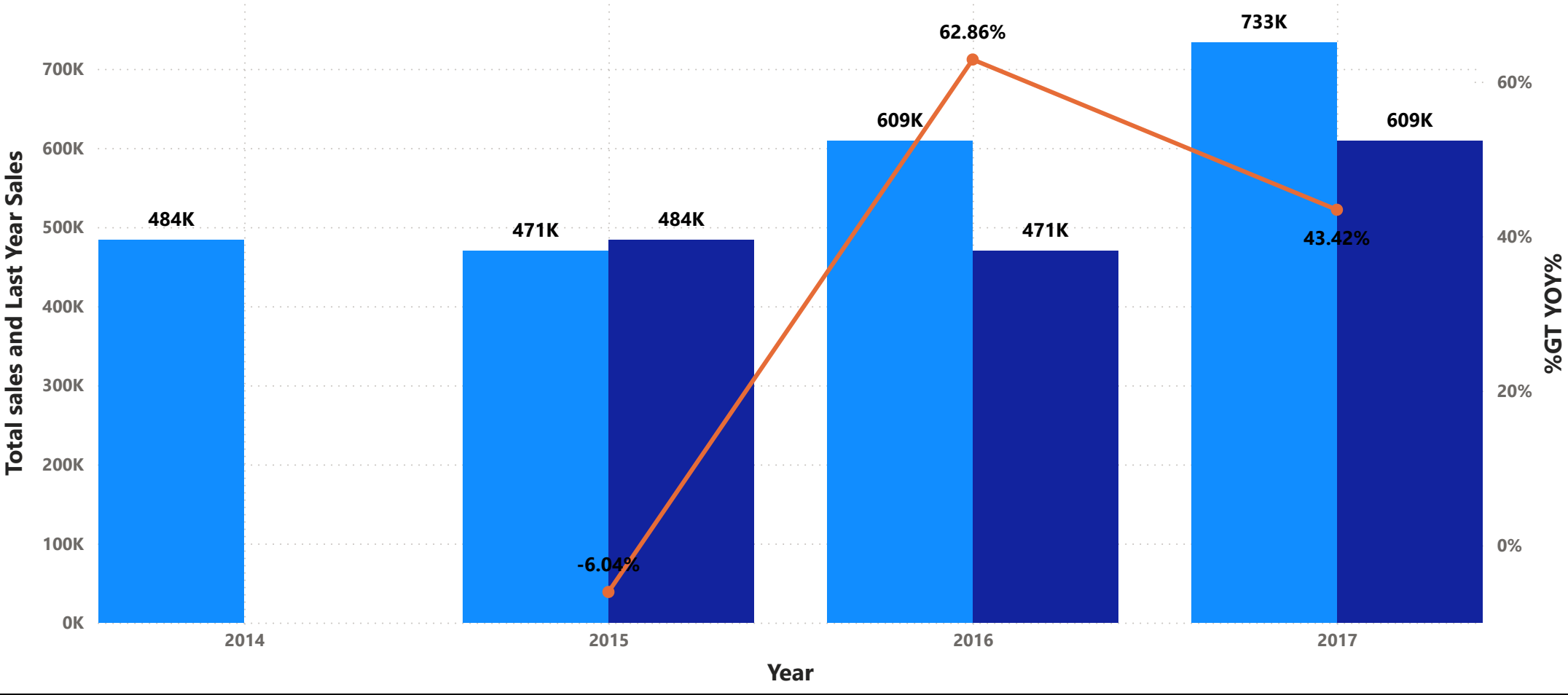
**Power BI Service:** This is a cloud-based service that allows you to share your reports and dashboards with others. You can also collaborate with others on your reports and dashboards, and access them from any device with an internet connection.

**Power BI Mobile Apps:** Power BI offers mobile apps for iOS, Android, and Windows Phone. These apps allow you to access your reports and dashboards on the go, and even create new reports directly from your mobile device.

**Power BI Embedded:** This is a service that allows you to embed Power BI reports and dashboards into your own applications. This is a great way to provide your users with real-time insights into your data.

**Total sales, Last Year Sales and %GT YOY% by Year**

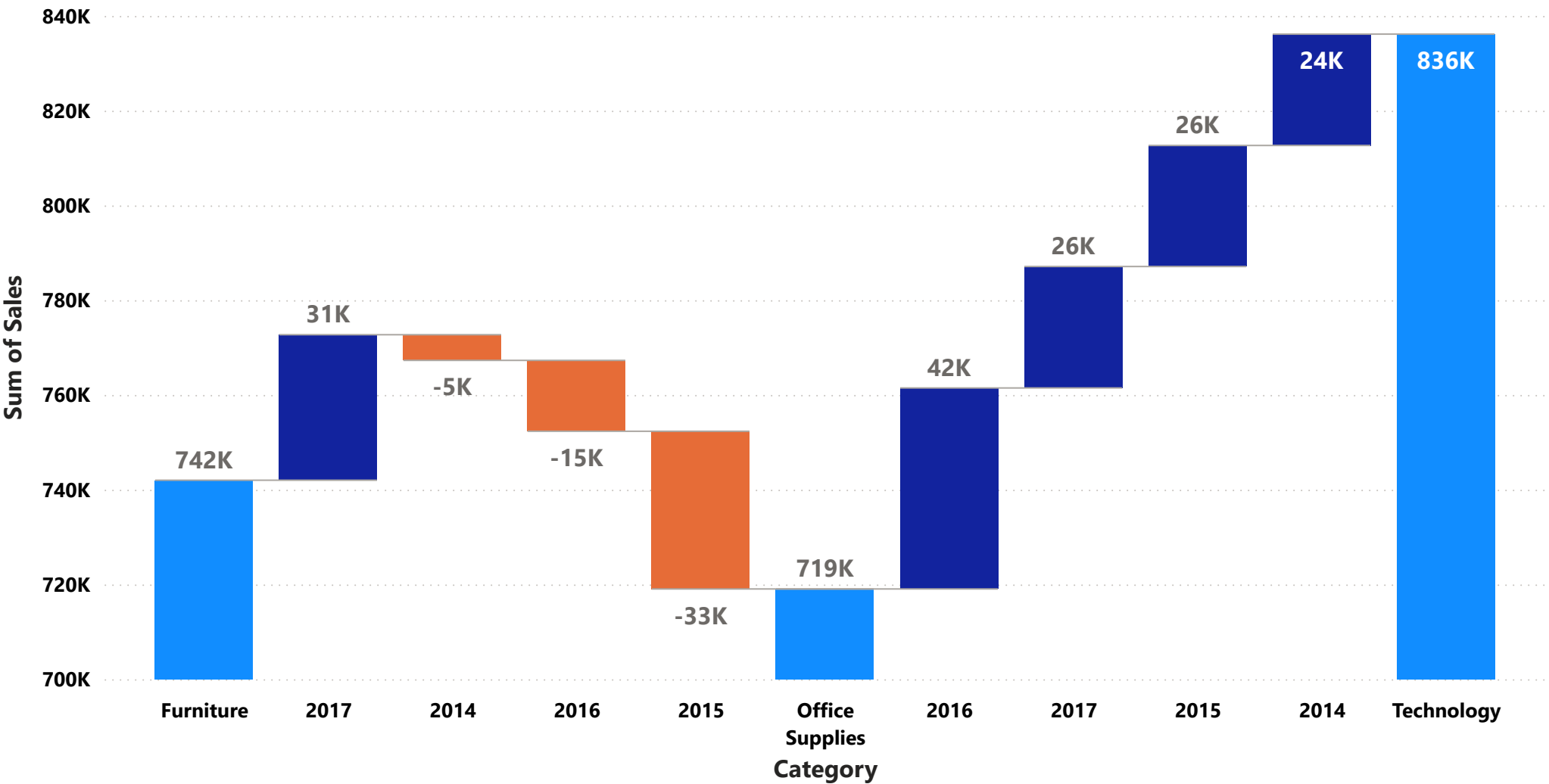
● Total sales ● Last Year Sales ● %GT YOY%



Estimated	Gross	Sum of Rank	Release	Year	Quarter	Month	Day	Theaters	Total Gross
False	\$1,000,000	172	Fighter	2025	Qtr 1	January	1	662	\$1,000,000
False	\$1,001,892	198	Broker	2023	Qtr 4	December	1	271	\$1,046,899
False	\$1,008,662	171	Sasquatch Sunset	2012	Qtr 2	April	1	856	\$1,008,662
False	\$1,009,718	170	DAN DA DAN: First Encounter	2013	Qtr 3	September	1	613	\$1,009,718
False	\$1,015,000	163	Coldplay Music of The Spheres Live Broadcast from Buenos Aires	2028	Qtr 4	October	1	833	\$1,015,000
False	\$1,023,984	169	Widow Clicquot	2019	Qtr 3	July	1	102	\$1,023,984
False	\$1,030,739	162	'83	2023	Qtr 4	December	1	486	\$4,055,660
False	\$1,033,000	161	Jug Jugg Jeeyo	2024	Qtr 2	June	1	318	\$1,033,000
False	\$1,035,265	160	The Contractor	2001	Qtr 2	April	1	489	\$1,035,265
False	\$1,062,353	159	Hallelujah: Leonard Cohen, a Journey, a Song	2001	Qtr 3	July	1	168	\$1,062,603
False	\$1,064,079	158	Fire of Love	2006	Qtr 3	July	1	191	\$1,120,412
False	\$1,069,000	168	Bad Newz	2019	Qtr 3	July	1	477	\$1,069,000
False	\$1,072,750	157	After Ever Happy	2007	Qtr 3	September	1	1,144	\$1,072,750
False	\$1,088,790	167	Article 370	2023	Qtr 1	February	1	161	\$1,088,790
False	\$1,090,155	197	Knights of the Zodiac	2012	Qtr 2	May	1	588	\$1,090,155
False	\$1,097,067	196	Emily	2017	Qtr 1	February	1	579	\$1,097,067
False	\$1,100,113	195	Close	2027	Qtr 1	January	1	233	\$1,100,113
False	\$1,102,600	166	Touch	2012	Qtr 3	July	1	326	\$1,102,600
False	\$1,119,759	156	Aftersun	2021	Qtr 4	October	1	97	\$1,658,790
False	\$1,120,039	194	Strange World	2023	Qtr 4	November	1	4,174	\$37,968,963
False	\$1,124,510	165	Sting	2012	Qtr 2	April	1	975	\$1,124,510
False	\$1,125,010	193	Camp Hideout	2015	Qtr 3	September	1	848	\$1,125,010
False	\$1,136,062	164	Kneecap	2002	Qtr 3	August	1	703	\$1,136,063
False	\$1,151,687	155	Dune: Part One	2022	Qtr 4	October	1	4,125	\$108,327,830
False	\$1,154,475	163	The Roundup: Punishment	2026	Qtr 2	April	1	74	\$1,154,475
False	\$1,171,487	162	Kill	2004	Qtr 3	July	1	828	\$1,171,487
False	\$1,176,085	192	The Lord of the Rings: The Return of the King2023 Re-release (20th Anniversary)	2013	Qtr 2	April	1	1,107	\$1,176,085
False	\$1,189,307	191	The Lost King	2024	Qtr 1	March	1	753	\$1,188,032
False	\$1,193,875	190	Tár	2007	Qtr 4	October	1	1,090	\$6,773,650
False	\$1,195,000	154	F3: Fun and Frustration	2027	Qtr 2	May	1	400	\$1,195,000
False	\$1,200,000	161	Indian 2	2012	Qtr 3	July	1	525	\$1,200,000
False	\$1,200,177	160	Call Me by Your Name	2017	Qtr 2	July	1	500	\$1,200,177
Total		60300							

Sum of Sales by Category and Year

● Increase ● Decrease ● Total ● Other



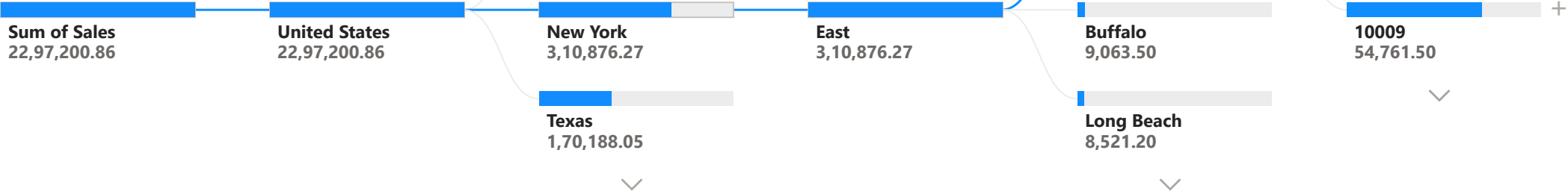
**Country** ✕  
United States

**State** ✕  
New York

**Region** ✕  
East

**City** ✕  
New York City

**Postal Code** ✕

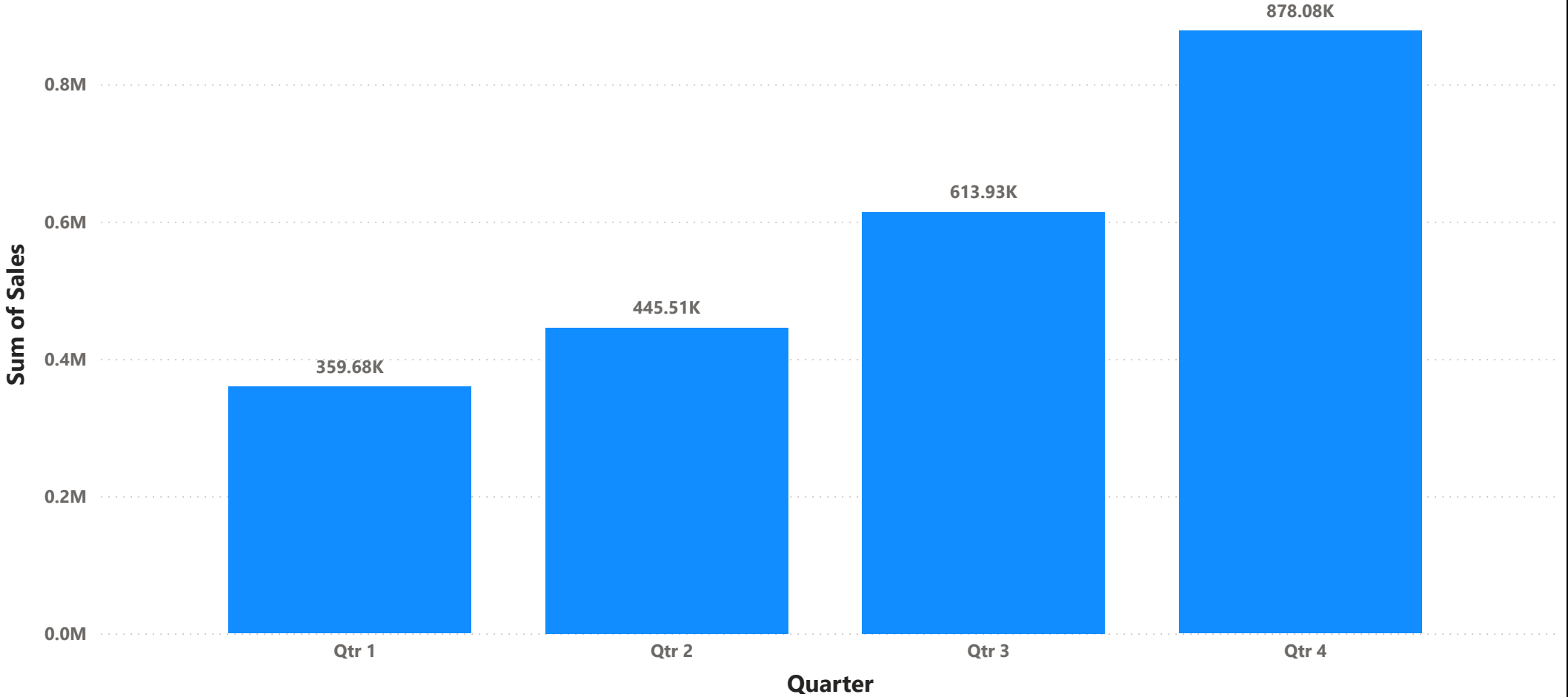


Year

Quarter

Month

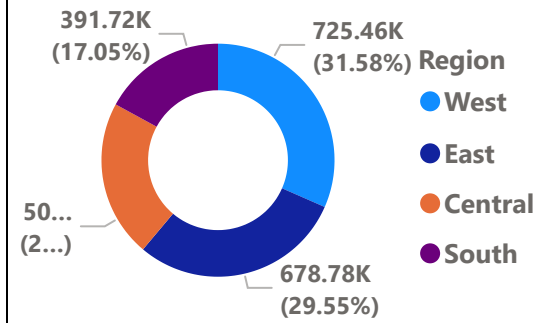
Sum of Sales by Quarter



Region
Central
East
South
West



## Sum of Sales by Region





Sub-Category	Sum of Sales		Sum of Profit	Sum of Quantity	Sum of Discount
Phones	3,30,007.05	↑	44,515.73	3289	137.40
Chairs	3,28,449.10	↑	26,590.17	2356	105.00
Storage	2,23,843.61	↑	21,278.83	3158	63.20
Tables	2,06,965.53	↓	-17,725.48	1241	83.35
Binders	2,03,412.73	↑	30,221.76	5974	567.00
Machines	1,89,238.63	↑	3,384.76	440	35.20
Accessories	1,67,380.32	↑	41,936.64	2976	60.80
Copiers	1,49,528.03	↑	55,617.82	234	11.00
Bookcases	1,14,880.00	↓	-3,472.56	868	48.14
Appliances	1,07,532.16	↑	18,138.01	1729	77.60
Furnishings	91,705.16	↑	13,059.14	3563	132.40
Paper	78,479.21	↑	34,053.57	5178	102.60
Supplies	46,673.54	↓	-1,189.10	647	14.60
Art	27,118.79	↑	6,527.79	3000	59.60
Envelopes	16,476.40	↑	6,964.18	906	20.40
Labels	12,486.31	↑	5,546.25	1400	25.00
Fasteners	3,024.28	↑	949.52	914	17.80
Total	22,97,200.86		2,86,397.02	37873	1,561.09

<div>52.50M</div> <div>Sum of Sales</div>	<div>Sum of Profit by Country</div> <div><div><div><div>2.71M (23.8%)</div><div>2.68M (23.51%)</div><div>2.26M (19.83%)</div><div>2.04M (17.91%)</div><div>1.7M (14.96%)</div></div><div><div>Country</div><div>France</div><div>Germany</div><div>Canada</div><div>Mexico</div><div>United States of Ame...</div></div></div></div> <div>Segment</div> <div><div>Channel Partners</div><div>Enterprise</div><div>Government</div><div>Midmarket</div><div>Small Business</div></div>	
	<div>Sum of Sales and Sum of Discounts by Product and Discount Band</div> <div><div><div>Sum of Sales</div><div>Sum of Discounts</div></div><div><div>High</div><div>Low</div><div>Medium</div><div>None</div></div><div><div><div>Sum of Sale...</div><div>Sum of Sale...</div><div>Sum of Sale...</div><div>Sum of Sale...</div></div><div><div>Amarilla</div><div>Carretera</div><div>Montana</div><div>Paseo</div><div>Velo</div><div>VTT</div><div>Amarilla</div><div>Carretera</div><div>Montana</div><div>Paseo</div><div>Velo</div><div>VTT</div></div></div></div>	