

# Credit Card Transaction Report

Q4

Q3

Q2

Q1

week\_start\_date

All

Total Revenue

57M

Total Interest

8M

Total Trans\_Amount

46M

Trans\_Count

667K

Gold

Silver

Blue

Platinum

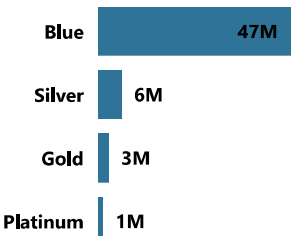
F

M

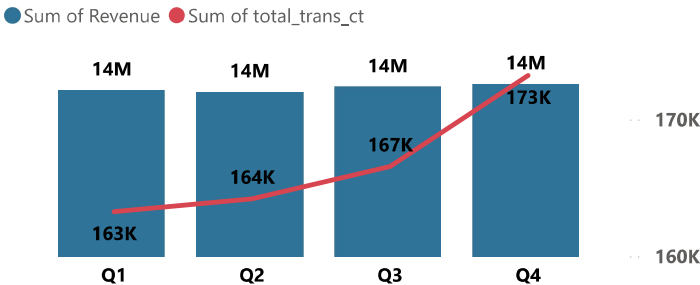
## Revenue by Card\_Category

card_category	Sum of Revenue	Sum of total_trans_amt	Sum of interest_earned
Blue	47188612	37840749	6614173
Silver	5659109	4647596	821923
Gold	2533682	2091362	384755
Platinum	1135608	953314	161629
Total	56517011	45533021	7982480

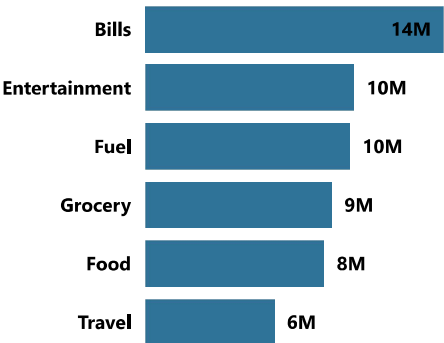
## Revenue by Card\_Category



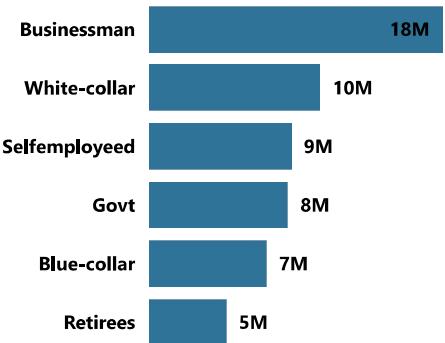
## QTR Revenue and total trans count



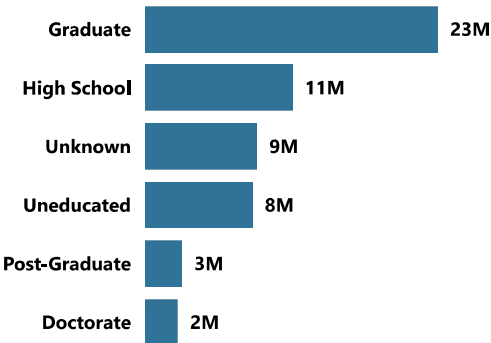
## Revenue by Expenditure Type



## Revenue by job



## Revenue by education\_level



## Revenue by use\_chip

