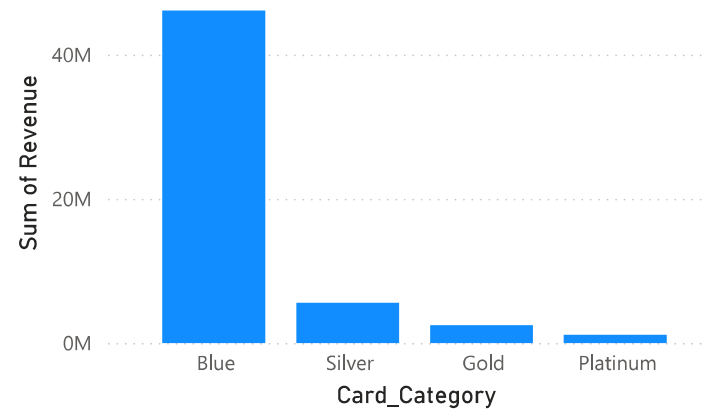


Sum of Revenue by Card_Category



Week_Num	Week_num2	Sum of Revenue	Previous_week_Revenue	current_week_Revenue	Week_over_Week_Revenue
Week-1	1	1035629		10,35,629.32	
Week-2	2	1053089	10,35,629.32	10,53,088.81	1.7%
Week-3	3	1148250	10,53,088.81	11,48,249.80	9.0%
Week-4	4	1071919	11,48,249.80	10,71,919.27	-6.6%
Week-5	5	1064578	10,71,919.27	10,64,577.97	-0.7%
Week-6	6	1121745	10,64,577.97	11,21,745.13	5.4%
Week-7	7	1099909	11,21,745.13	10,99,909.39	-1.9%
Week-8	8	1071542	10,99,909.39	10,71,542.29	-2.6%
Week-9	9	1093502	10,71,542.29	10,93,501.86	2.0%
Week-10	10	987820	10,93,501.86	9,87,820.46	-9.7%
Week-11	11	1131281	9,87,820.46	11,31,280.79	14.5%
Week-12	12	1106533	11,31,280.79	11,06,532.92	-2.2%
Week-13	13	978565	11,06,532.92	9,78,564.76	-11.6%
Total		55315410	10,70,439.10	9,33,134.43	-12.8%

Credit Card Transaction Report

Revenue

55M

Total Interest

44.5M

Amount

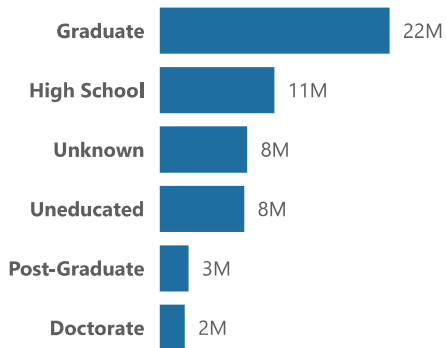
8M

Count

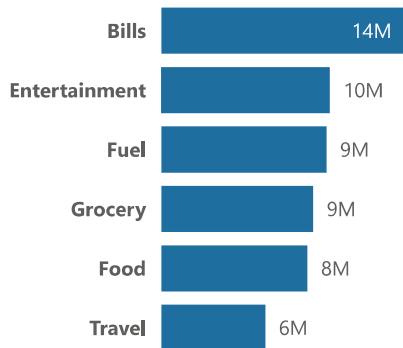
656K

Card_Category	Sum of Revenue	Sum of Total_Trans_Amt	Sum of Interest_Earned
Blue	46139398	36957875	6495888
Silver	5586332	4586746	812081
Gold	2454072	2024078	373784
Platinum	1135608	953314	161629
Total	55315410	44522013	7843382

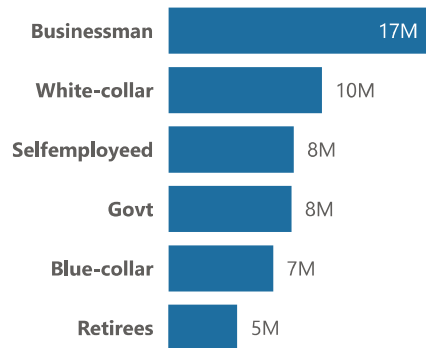
Revenue by Education



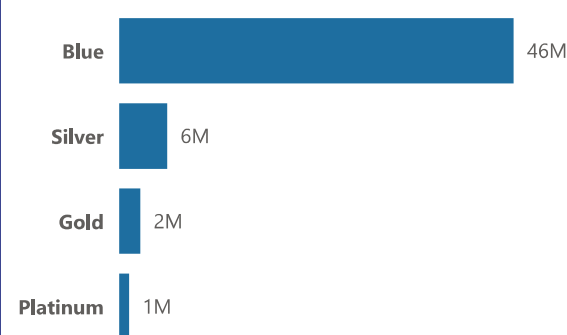
Revenue by Expenditure type



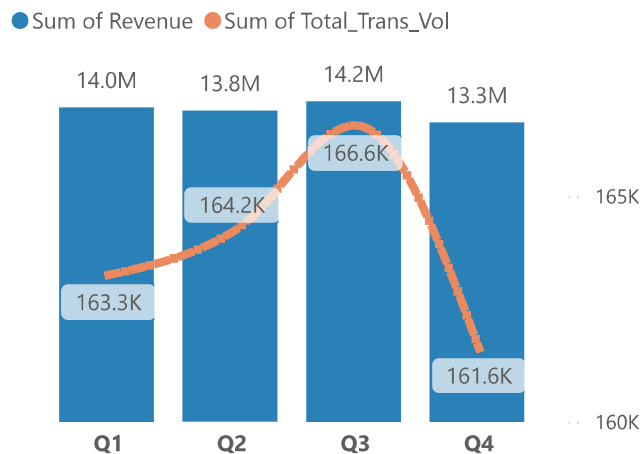
Revenue by Customer Job



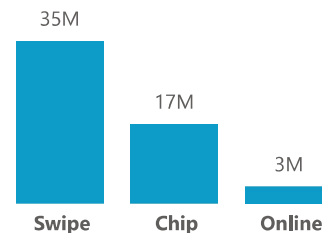
Revenue by Card Type



QTR Revenue and Total trans count



Revenue by Use Chip



Week_Start_Date

All

F M


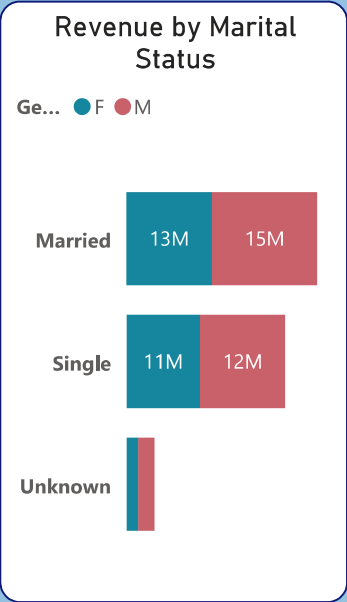
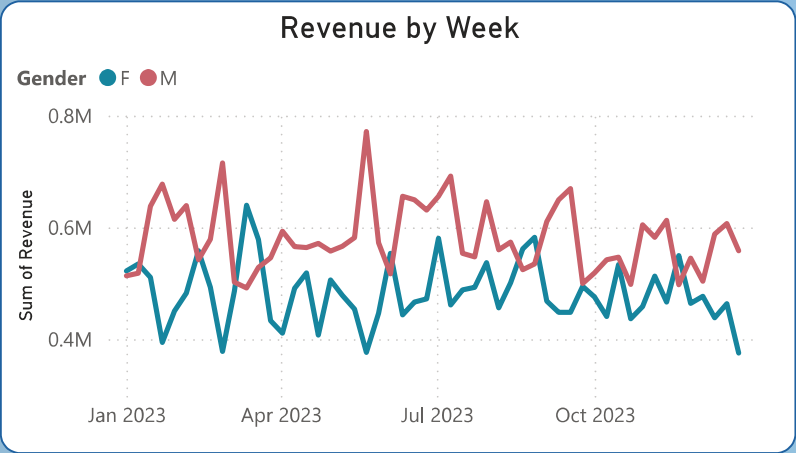
Silver Blue Gold Platinum

Credit Card Customer Report



Week_Start_Date

All



Card_Category	Sum of Revenue	Sum of Total_Trans_Amt	Sum of Interest_Earned
Blue	46139398	36957875	6495888
Silver	5586332	4586746	812081
Gold	2454072	2024078	373784
Platinum	1135608	953314	161629
Total	55315410	44522013	7843382

