

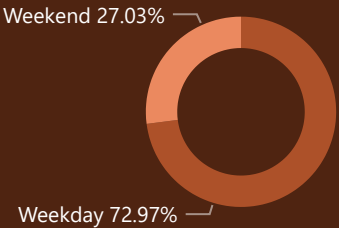
Sales Report

Month

June 2023

June 2023							
▲	Mon	Tue	Wed	Thu	Fri	Sat	Sun
				1	2	3	4
	5	6	7	8	9	10	11
	12	13	14	15	16	17	18
	19	20	21	22	23	24	25
	26	27	28	29	30		

Sales by Weekday / Weekend



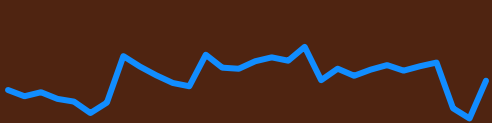
Sales by store\_location



COFFEE SHOP SALES

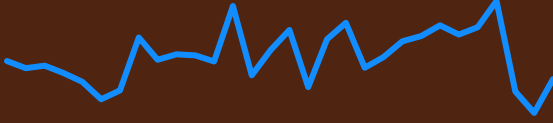
\$166K

Total sales



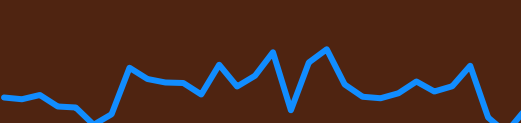
50942

Total Sold Quantity



35,352

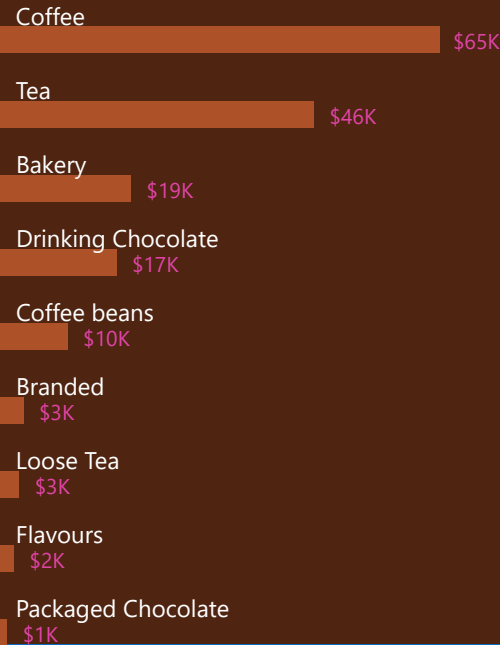
Total Orders



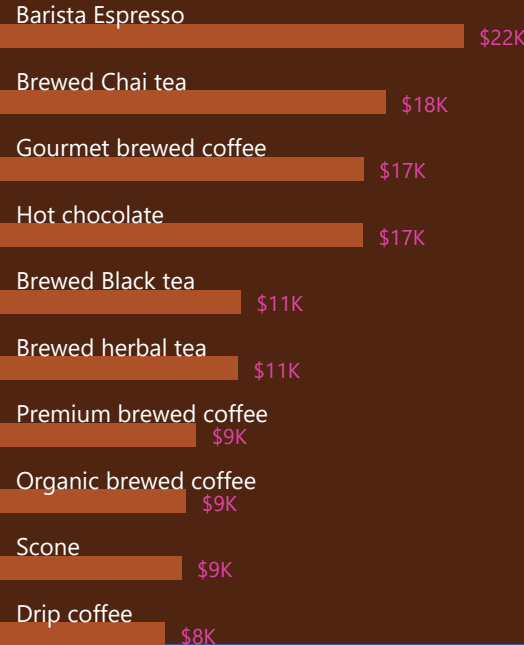
sales by over the period



sales by product\_category



sales by product\_type



Sales by Days | Hours

ho urs	Mon	Tue	Wed	Thu	Fri	Sat	Sun
6	\$1,267		\$37	\$727	\$968	\$1,177	\$1,043
7	\$2,298	\$1,772	\$1,302	\$2,341	\$2,878	\$2,187	\$2,162
8	\$2,225	\$3,112	\$3,306	\$2,763	\$3,145	\$2,094	\$2,584
9	\$2,611	\$3,005	\$3,344	\$2,729	\$3,397	\$2,649	\$2,268
10	\$2,540	\$3,245	\$3,511	\$2,909	\$3,577	\$2,902	\$2,563
11	\$1,427	\$1,097	\$1,092	\$2,132	\$2,296	\$2,066	\$1,434
12	\$1,344	\$1,203	\$1,072	\$1,750	\$1,499	\$1,318	\$1,353
13	\$1,393	\$1,104	\$1,324	\$1,789	\$1,626	\$1,165	\$1,463
14	\$1,393	\$1,336	\$1,066	\$1,695	\$1,565	\$1,403	\$1,471
15	\$1,303	\$1,619	\$1,196	\$1,757	\$1,499	\$1,353	\$1,234
16	\$1,216	\$1,393	\$958	\$1,866	\$1,506	\$1,192	\$1,398
17	\$1,337	\$1,294	\$976	\$1,617	\$1,423	\$1,235	\$1,406
18	\$1,254	\$926	\$935	\$1,684	\$1,440	\$1,216	\$950
19	\$912	\$825	\$770	\$1,449	\$1,322	\$861	\$856
20		\$326	\$367	\$42	\$58		