

# Cucumber Report

1 Oct 2024, 11:30:59 am

Start : Oct 01, 11:27:25.680 am

End : Oct 01, 11:30:58.215 am

Duration : 3 m 32.535 s

Features

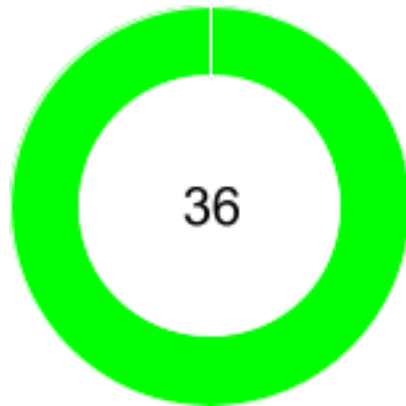
Scenarios

Steps

PASSED - 1  
FAILED - 0  
SKIPPED - 0

PASSED - 1  
FAILED - 0  
SKIPPED - 0

PASSED - 36  
FAILED - 0  
SKIPPED - 0

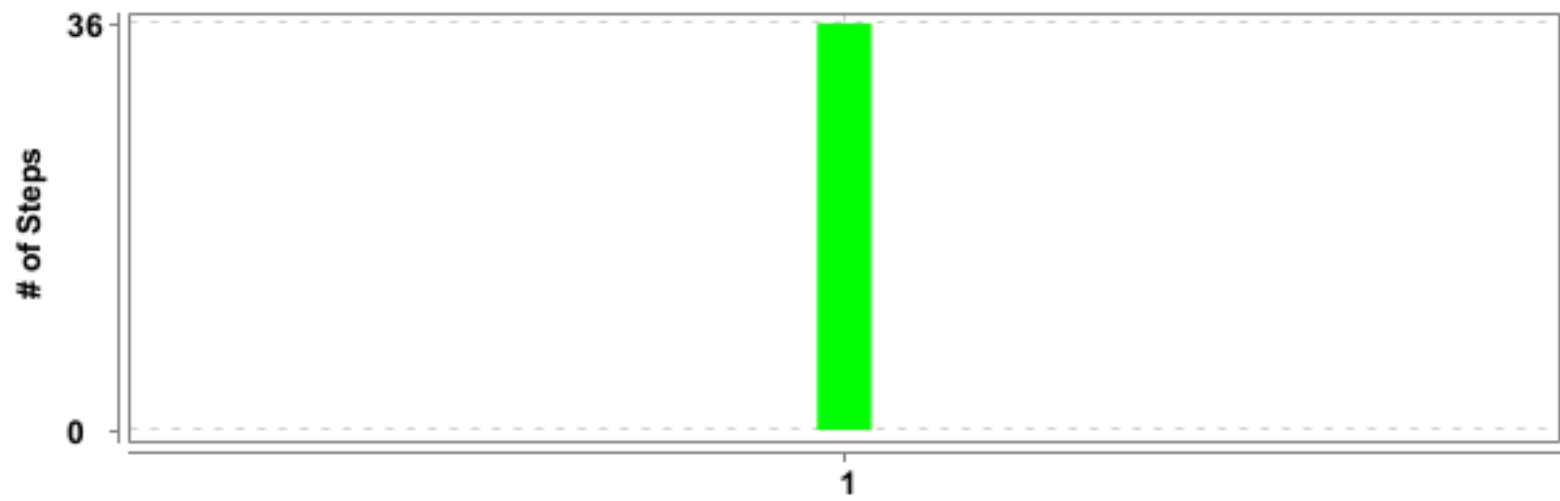


Feature		Scenario				Step			
Name	Duration	T	P	F	S	T	P	F	S
<u>R4C Case Creation</u>	3 m 32.535 s	1	1	0	0	36	36	0	0

<i>Tag</i>	<i>Scenario</i>				<i>Feature</i>			
<i>Name</i>	<i>T</i>	<i>P</i>	<i>F</i>	<i>S</i>	<i>T</i>	<i>P</i>	<i>F</i>	<i>S</i>
@Regression1	1	1	0	0	1	1	0	0


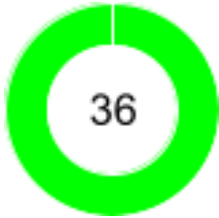


#	Feature Name	T	P	F	S	Duration
1	<u>R4C Case Creation</u>	1	1	0	0	3 m 32.535 s

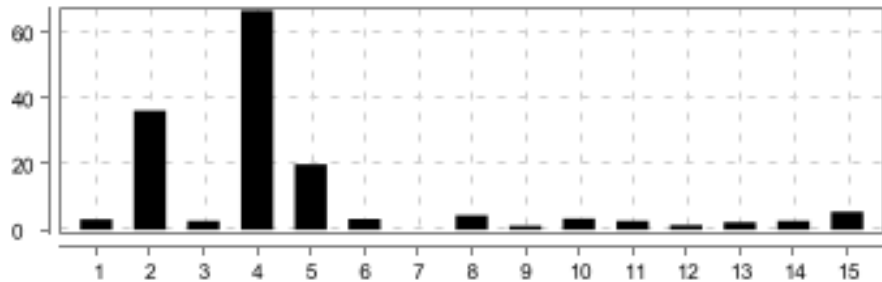
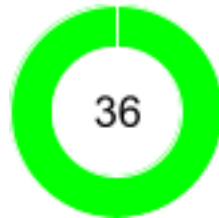


#	Feature Name	Scenario Name	T	P	F	S	Duration
1	<u>R4C Case Creation</u>	<u>Verify the Case creation for Service Type as</u>	36	36	0	0	3 m 32.531 s

## R4C Case Creation

<b>PASSED</b>	<b>DURATION - 3 m 32.535 s</b>	Scenarios Total - 1 Pass - 1 Fail - 0 Skip - 0		Steps Total - 36 Pass - 36 Fail - 0 Skip - 0	
/ 11:27:25.680 am // 11:30:58.215 am /					

## Verify the Case creation for Service Type as

<div>PASSED</div> <div>DURATION - 3 m 32.531 s</div>	<div></div>	<div>Steps</div> <div>Total - 36</div> <div>Pass - 36</div> <div>Fail - 0</div> <div>Skip - 0</div>	<div></div>
<div>/ 11:27:25.684 am // 11:30:58.215 am /</div>			
<div>R4C Case Creation</div>			
<div>@Regression1</div>			

#	Step / Hook Details	Status	Duration
1	Given User Launch Chrome browser	PASSED	3.176 s
2	When User open URL	PASSED	36.212 s
3	Then User Enter Email Address and pass PassWord	PASSED	2.704 s
4	And Click on login	PASSED	1 m 6.553 s
5	And Enter text global and select "Sarah Aggelidis"	PASSED	19.864 s
6	And Click on the New R4C case creation button	PASSED	3.252 s
7	Then User can view New R4C Case popup	PASSED	0.000 s
8	And Select service type as "Stock Rotation & Return"	PASSED	4.419 s
9	And Click on the create button	PASSED	1.196 s
10	And Enter Sold To details	PASSED	3.371 s
11	And Select Promotional Stock option	PASSED	2.714 s
12	And Select RCA address	PASSED	1.355 s
13	And Select Return customer contact	PASSED	2.261 s
14	And Select CA Address	PASSED	2.650 s
15	When select Collection Contact	PASSED	5.450 s

#	Step / Hook Details	Status	Duration
16	And Click on next	PASSED	3.295 s
17	And Select Purchase/Sales Order button and Enter PO Number "4511948508"	PASSED	2.552 s
18	Then Click on the search button	PASSED	2.308 s
19	And Select All Line items	PASSED	4.347 s
20	And Select First Item	PASSED	1.194 s
21	And Click on the Next button after All Line Items	PASSED	1.246 s
22	And Click on Product Validation and Next button	PASSED	13.942 s
23	When Enter Quantity into All fields	PASSED	1.812 s
24	And Click on the Get credit price	PASSED	3.230 s
25	And Click on the Next button After credit Price	PASSED	0.000 s
26	And Enter Credit price All fields	PASSED	6.104 s
27	And Click on the Next button After Credit	PASSED	1.274 s
28	And Click on the Validate Allowance	PASSED	1.373 s
29	And Click on the Save and Summary button	PASSED	1.317 s
30	And Click on submit button After Summary	PASSED	4.213 s
31	And Check RMA status	PASSED	8.872 s
32	And Print Case No into Console SR	PASSED	0.057 s
33	Then User can view Case creation Popup message	PASSED	0.000 s
34	And Click on the Submit button	PASSED	0.000 s
35	Then User can view Successful message	PASSED	0.000 s
36	And Close browser	PASSED	0.190 s