



HR ANALYTICS DASHBOARD

Human
Resources

Research &
Development

Sales

Attrition by Gender

Male

140

Female

79

Count of Employee

1470

Attrition

237

Attrition rate

16.1%

Average Age

37

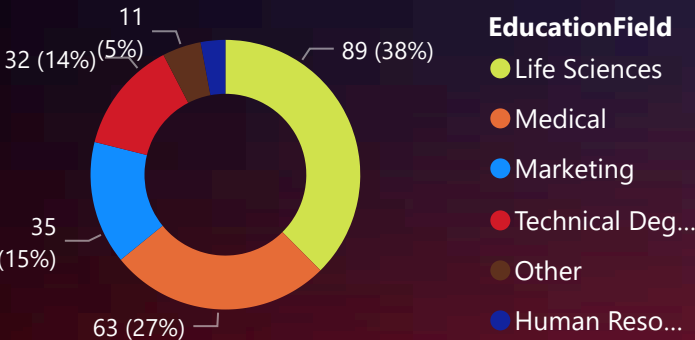
Average income

6.50K

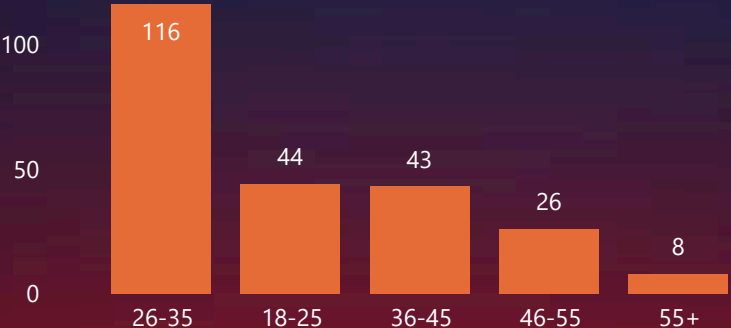
Average Years

7.01

Attrition by Education

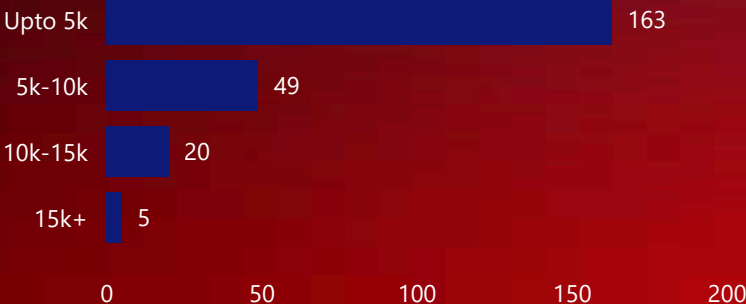


Attrition by Age

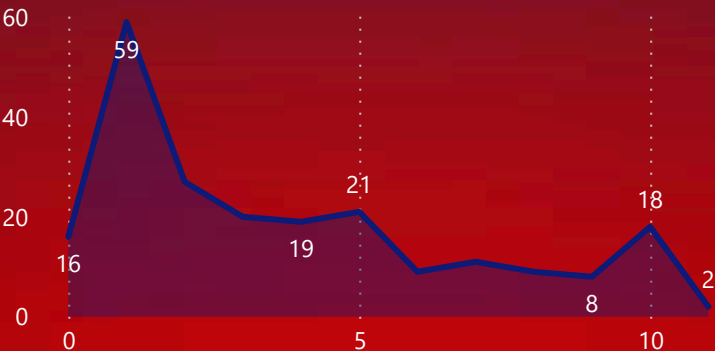


JobRole	1	2	3	4	Total
Healthcare Representative	2	2	1	4	9
Human Resources	5	2	3	2	12
Laboratory Technician	20	8	21	13	62
Manager	1	2	1	1	5
Manufacturing Director	2	2	4	2	10
Research Director	0	1	1	0	2
Research Scientist	13	10	15	9	47
Sales Executive	16	9	18	14	57
Total	66	46	73	52	237

Attrition by Salary Slab



Attrition by Years At Company



Attrition by Job Role

